# RF22K9581SR

## 22 cu. ft. Counter-Depth, 4-Door Flex™ Refrigerator

### **Features**

- Counter-Depth 4-Door Flex<sup>™</sup>
- Family Hub 21.5" WiFi-enabled LCD touchscreen
- FlexZone<sup>™</sup>
- Large Capacity 22 cu. ft.
- Triple Cooling System
- Metal Cooling
- Ice Master Ice Maker in the Refrigerator
- High-Efficiency LED Lighting
- ENERGY STAR®-Compliant
- Stainless Steel Accents on Interior Shelving and Door Bins
- Tempered Glass Spill-Proof Shelves
- Two Humidity-Controlled Crispers
- EZ Slide-Out Shelves in Freezer and FlexZone™
- Flip-Up Shelf
- Gallon Door Bins

## Convenience

- Door Alarm
- Water Filter Indicator







Family Hub



FlexZone™

#### **Available Colors**



Stainless Steel (shown)



Black Stainless Steel

# **Signature Features**

## **COUNTER DEPTH**

- More capacity, smaller floor space.
- Our 22 cu. ft.¹ capacity 4-Door Flex™ has enough room to fit up to 22 bags of groceries.²
- Stylish counter-depth design allows for more workable space in the kitchen.

<sup>1</sup>Actual size is 22.4 cu. ft. <sup>2</sup>Grocery comparison based on each cubic foot of usable space equaling one paper bag.

#### **FAMILY HUB**

Make the kitchen the center of your home with a 21.5" WiFi-enabled LCD touchscreen:

- Food Management: 3 built-in cameras take a picture of the inside of your fridge; order groceries online from the touchscreen.
- Family Connection: Share multiple calendars, photos and notes.
- Entertainment: Stream music, videos and mirror your tv.

### FLEXZONE™

- Flexible, bottom-right door changes to a fridge or freezer, maximizing fresh food storage space.
- Five customizable fridge temperature settings: Cool at 41°F, Cheese/Veggie at 35°F, Chill/Meat at 30°F, Soft Freeze at 23°F, and Freezer at -8°F – 5°F.

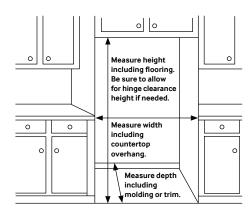
# RF22K9581SR

## 22 cu. ft. Counter-Depth, 4-Door Flex™ Refrigerator

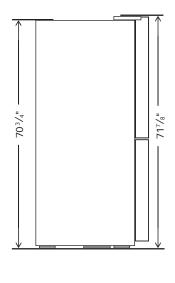
# **Installing Your Refrigerator**

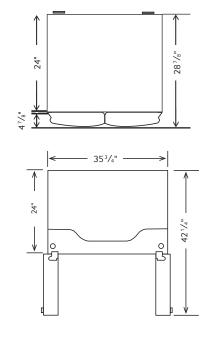
- 1. Measure the height, width and depth of the opening, making sure to include baseboards, molding tile, countertop overhang, etc. Check to be sure there is enough room to open the door (consider walls, islands or other obstacles when measuring).
- 2. Refer to illustration below to determine dimensions.
- 3. Allow 2" of clearance on hinge side of refrigerator when installing next to a wall where handle may make contact.
- 4. Allow 1" minimum clearance at rear for proper air circulation and water/electrical connections. Allow a 3/8" minimum clearance at sides and top for ease of installation.
- 5. Ensure each door and entryway in the home is wide enough for the refrigerator to be moved through easily.

Please note: The following dimension and cutout information is for planning purposes only. For complete installation details, consult manual packed with product, or download manual online at samsung.com.



## **Dimensions**





## Total Capacity: 22.1 cu. ft.

## Refrigerator: 13.2 cu. ft.

- Premium External Filtered Water and Ice Dispenser (Crushed or Cubed Ice)
- Ice Master Ice Maker
- 2 Humidity-Controlled Crispers
- Gallon Door Bins
- 5 Tempered Glass Spill-Proof Shelves
  - 1 Slide-In
  - 1 Flip-Up
  - -3 Fixed
- Wine Rack
- High-Efficiency LED Lighting

## FlexZone™: 4.45 cu. ft.

- 1 EZ Slide-Out Shelf
- 2 Drawers
- 5 Temperature Zones:
  - -41°F
  - -35°F
  - -30°F
  - -23°F
  - --8°F-5°F
- High-Efficiency LED Lighting

#### Freezer: 4.45 cu. ft.

- 1 EZ Slide-Out Shelf
- 2 Freezer Drawers
- High-Efficiency LED Lighting

#### Accessories

Water Filter: HAF-CIN/EXP

## Warranty

One (1) Year Parts and Labor on Refrigerator Five (5) Years Parts and Labor on Sealed Refrigeration System Only\* Ten (10) Years Parts and Five (5) Years Labor on Digital Inverter Compressor

\*Compressor, evaporator, condenser, drier, connecting tubing.

## Product Dimensions & Weight

Dimensions (WxHxD with hinges, handles and doors):  $35^{3}/_{4}$ " x  $71^{7}/_{8}$ " x  $28^{7}/_{8}$ "

Dimensions (WxHxD without hinges and door):  $35\frac{3}{4}$ " x  $70\frac{3}{4}$ " x 24"

Dimensions (WxHxD with hinge and door, no handle):  $35^3/_4$ " x  $71^7/_8$ " x  $28^7/_8$ "

Weight: 350.5 lbs.

## Shipping Dimensions & Weight (WxHxD)

Dimensions:  $38^{5}/_{16}$ " x 78" x  $31^{5}/_{16}$ "

Weight: 374.7 lbs.

ColorModel #UPC CodeStainless SteelRF22K9581SR887276144771Black Stainless SteelRF22K9581SG887276144764