

5 SERIES WALL HOODS – 18" HIGH

Viking Professional 5 Series – VWH

APPEARANCE AND DESIGN

- Backlit LED knobs extend and illuminate to control lighting level and fan speed, then fully retract when not in use
- Seamless design provides a refined finish to your kitchen
- Tough-box ventilator housing protects blower and guietly removes smoke and odor
- Quietest hood and ventilator combination in the industry
- Multi-speed ventilator control knob allows precise adjustment to desired fan speed
- Maintenance-free ventilators never need to be cleaned with the commercial-type hood filters doing the dirty work
- Cook with peace of mind as the built-in heat sensor activates the ventilator to full power if cooking temperatures reach uncomfortable levels
- Ventilators must be purchased separately and are available in internal, external, and in-line models (See Ventilation guide for compatibility) Must use Viking ventilator kits with Viking hoods

BRIGHT LED LIGHTING

- Dimmable lighting controls provide custom illumination for enhanced surface cooking visibility
- Long-life LED light bulbs are energy efficient and easily replaceable
- Heat lamps conveniently keep food warm until ready to serve (not available on Island Hoods)

EASY CLEANUP

- Commercial-type baffle filters efficiently remove heat and grease vapors from the air
- Stainless steel dishwasher-safe filters are easily removed for quick cleaning
- Low-profile filter system reduces interior hood space, leaving less surface to clean
- Removable trough collects liquefied grease for convenient disposal

INTERIOR, EXTERIOR, OR IN-LINE VENTILATORS

• Wall and island hoods

- Interior-power ventilator kits 300 CFM (VINV300), 600 CFM (VINV600), or 1,200 CFM (VINV1200)
- Exterior-power ventilator kits 900 CFM (DEV900), 1,200 CFM (DEV1200), or 1,500 CFM (DEV1500)
- In-line-power ventilator kits 900 CFM (DIL900) or 1,200 CFM (DIL1200)
- See specification chart for compatibility
- One ventilator, one duct run for any size hood/ventilator

MODEL NUMBERS

- VWH53048 30"W. Wall Hood
- VWH53648 36"W. Wall Hood
- VWH54248 42"W. Wall Hood
- VWH54848 48"W. Wall Hood
- VWH56048 60"W. Wall Hood

ACCESSORIES

- DCW30 Wall Hood Duct Cover for 30" Hood
- DCW36 Wall Hood Duct Cover for 36" Hood
- DCW42 Wall Hood Duct Cover for 42" Hood
- DCW48 Wall Hood Duct Cover for 48" Hood
- DCW60 Wall Hood Duct Cover for 60" Hood
- WGP30 Wall Hood Warming Shelf Panels for 30" Hood
- WGP36 Wall Hood Warming Shelf Panels for 36" Hood
- WGP42 Wall Hood Warming Shelf Panels for 42" Hood

- WGP48 Wall Hood Warming Shelf Panels for 48" Hood
- WGP60 Wall Hood Warming Shelf Panels for 60" Hood
- BKS30 Wall Hood Backsplash for 30" Hood
- BKS36 Wall Hood Backsplash for 36" Hood
- BKS42 Wall Hood Backsplash for 42" Hood
- BKS48 Wall Hood Backsplash for 48" Hood
- BKS60 Wall Hood Backsplash for 60" Hood

COLOR FINISHES

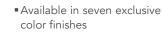
- color finishes
- Stainless Steel (SS), Black (BK), White (WH), Apple Red (AR), Burgundy (BU), Cobalt Blue (CB), Graphite Gray (GG)



WARRANTY

- 3-year full complete product
- 90-day full cosmetic parts such as glass, painted items and decorative items







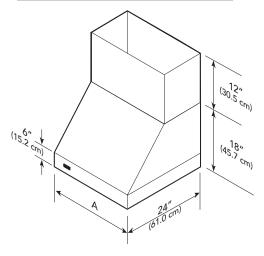
5 SERIES WALL HOODS – 18" HIGH

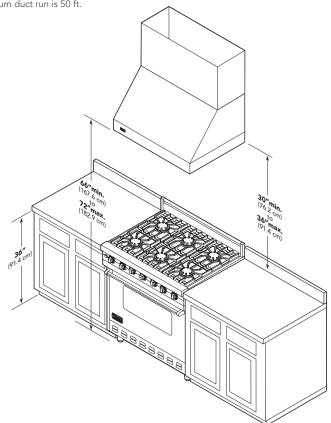
Viking Professional 5 Series – VWH

18" WALL HOODS						
DESCRIPTION	VWH53048	VWH53648	VWH54248	VWH54848	VWH56048	
Overall/Duct Cover Width	29-7/8" (75.9 cm)	35-7/8" (91.1 cm)	41-7/8" (106.4 cm)	47-7/8" (121.6 cm)	59-7/8" (152.1 cm)	
Overall Depth	24" (61.0 cm)					
Overall Height	18" (45.7 cm)					
Duct Cover Depth	12" (30.5 cm)					
Duct Cover Height	12" (30.5 cm)					
Heat Lamps	1	1	1	1	1	
Interior Ventilator Kits	VINV300/600/1200	VINV300/600/1200	VINV600/1200	VINV1200*	VINV1200*	
Exterior Ventilator Kits	DEV900/1200*	DEV900/1200*	DEV900/1200*	DEV1200*/1500**	DEV1200*/1500**	
In-Line Ventilator Kits	DIL1200	DIL1200	DIL1200	DIL1200	DIL1200	
Interior Duct Size	7"/10" (17.8/25.4 cm)			10" (25.4 cm)		
Exterior Duct Size	10" (24.5 cm)					
Interior—Maximum Amps	4.2/5.2/8.2		5.2/8.2	10.8		
Exterior—Maximum Amps	8.0/5.3			7.8/8.5		
In-Line—Maximum Amps		5.3/7.2		9.6	10.0	

Please do not prepare installation from brochure data only. See installation instructions for important clearance/installation information. ** Disregard when using recirculating kits. 460 CFM blower is shipped with hood. Maximum duct run is 50 ft.

	A (Hood width)		
30″W.	29-7/8" (76.2 cm)		
36″W.	35-7/8" (91.1 cm)		
42″W.	41-7/8" (106.4 cm)		
48"W.	47-7/8" (121.6 cm)		
60″W.	59-7/8" (152.1 cm)		





VIKING

VIKING RANGE, LLC 111 FRONT STREET GREENWOOD, MISSISSIPPI 38930 USA

For detailed product information, model numbers, or to request a quote call 1-888-845-4641 or visit vikingrange.com © 2014 Viking Range, LLC All rights reserved. Specifications subject to change without notice.