

OUTDOOR—REFRESHMENT 24"W. Built-In & 41"W. Built-In/Portable Refreshment Stations



Standard Features & Accessories

All models include

- Agency-certified for outdoor use
- High shelf ideal for storing various shapes of serving glasses and stemware.
 - o Guardrail keeps glass from falling off backside.
- Commercial-style appearance/design
- Coldwater sink
- o Professional-style faucet
- o Sink can be plugged and used for bottle bath
- Condiment trays—four shallow stainless steel 6"W. x 4"D. bins are dishwasher-safe
- Cutting board and wire grate slide within each other to give you access to the sink/bottle bath at any time

- Insulated bottle bath located under countertop holds large amounts of ice, keeping drinks cold
- Speed rail holds five standard-sized wine or liquor bottles

• Bottle opener with cap catch VBRS/VPRS411 models include

- Bottle bath holds 2 cases of drinks
- Additional large bin behind sink can hold or "ice" your juice mix, wine bottles, creams, etc. (capacity for 2-liter and 1-gallon containers)
- Insulated bin (removable) for fresh ice supply slides toward back of unit for access to bottle bath
- Large-capacity storage drawer protects items against the elements

- o Bin can be removed for easy cleanup, and has the same dimensions as the fresh ice bin
- Pullout trash container (removable) **VPRS411 model includes**
- One 16" x 24" fold-down side shelf (on left, as you face unit)
- One 41"W. x 9"D. fold-down shelf in back provides additional surface area
- Four heavy duty casters provide maneuverability as well as stability
- Wastewater collection container



o Finish designates front of cabinets and handles/pulls (with chrome-plated brackets).

VIKING



OUTDOOR—REFRESHMENT 24"W. Built-In & 41"W. Built-In/Portable Refreshment Stations



Please see Installation Notes & Accessories for important information, including covers.

Dimensions & Specifications

PRODUCT DIMENSIONS



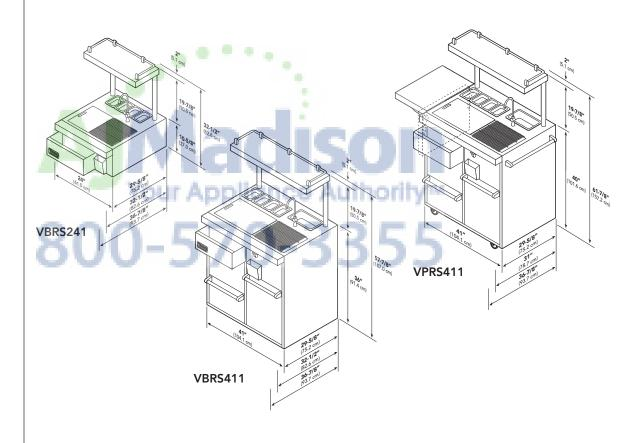
VBRS241 24"W. Built-In Refreshment Station



VBRS411 41"W. Built-In Refreshment Station



VPRS411 41"W. Portable Refreshment Station



	VBRS241	VBRS411	VPRS411
Overall width	24" (61.0 cm)	41" (104.1 cm)	41" (104.1 cm)
With side shelf extended	N/A	N/A	57" (144.8 cm)
Overall height			
To top of landing ledge	10-5/8" (27.0 cm)	36" (91.4 cm)	40" (101.6 cm)
To top of high shelf	30-1/2" (77.5 cm)	55-7/8" (141.9 cm)	59-7/8" (152.1 cm)
Overall depth			
To end of landing ledge	32-1/2" (82.5 cm)	32-1/2" (82.5 cm)	31" (78.7 cm)
With back shelf extended	N/A	N/A	40" (101.6 cm)
Approx. ship wt. lbs. (kg)	82 (36.9)	305 (137.6)	317 (142.0)



PLANNING AND DESIGN GUIDE VIKINGRANGE.COM • 1-888-VIKING1





Dimensions & Specifications

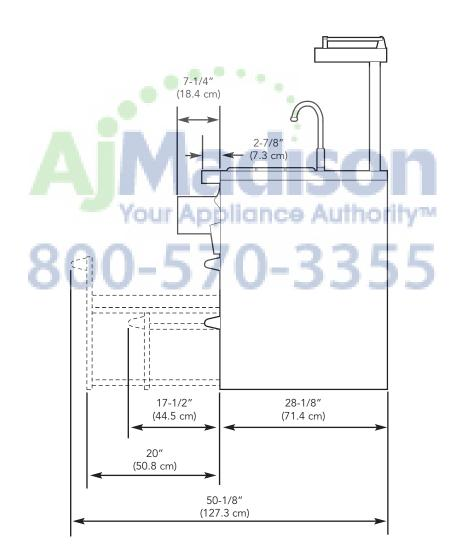
DOOR SWING



VBRS411 41"W. Built-In Refreshment Station



VPRS411 41"W. Portable Refreshment Station



VIKING

PLANNING AND DESIGN GUIDE VIKINGRANGE.COM • 1-888-VIKING1



OUTDOOR—REFRESHMENT 24"W. Built-In & 41"W. Built-In/Portable Refreshment Stations



UTILITY REQUIREMENTS

Installation Requirements

ACCESS REQUIREMENTS



GAS Not applicable



ELECTRICAL Not applicable



PLUMBING

- Install plumbing according to local codes
- Viking recommends using a hose made of USFDA material for food (for sale at any marine or camper supply store)



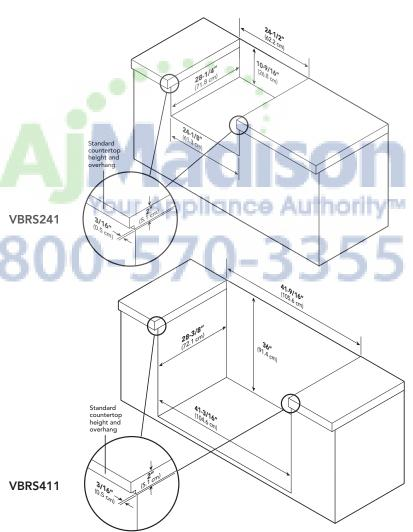
VBRS241 24"W. Built-In Refreshment Station



VBRS411 41"W. Built-In Refreshment Station



VPRS411 41"W. Portable Refreshment Station



	VBRS241	VBRS411	VPRS411	
Cutout width				
Upper	24-1/2" (62.2 cm)	41-9/16" (105.6 cm)	N/A	
Lower	24-1/8" (61.3 cm)	41-3/16" (104.6 cm)	N/A	
Cutout height	10-9/16" (26.8 cm)	36" (91.4 cm)	N/A	
Cutout depth	28-1/4" (71.8 cm)	28-3/8" (72.1 cm)	N/A	







Installation Notes & Accessories

Stainless Steel Cabinetry-Base

• Stainless Steel (SS)

Model	Description	Approx. ship wt. lbs. (kg)
VBBO2602	Base for portable refreshment station	160 (72.6)

Vinyl Cover

- For VPRS Refreshment Station
- Heavy-duty, reinforced, marine-grade vinyl exterior; felt-lined interior for protection

Model	Description	Approx. ship wt. lbs. (kg)
CV41RC-P	Cover for portable refreshment station	1 (0.5)



Compliance Information

WARRANTY SUMMARY*

- One-year full warranty—complete product
- Lifetime limited warranty—rust through on all stainless steel components
- Ninety-day limited warranty-cosmetic parts such as glass, painted, and decorative items

* For complete warranty see Use & Care Guide. Warranty valid on Viking products shipped within the United States and Canada.



PLANNING AND DESIGN GUIDE VIKINGRANGE.COM • 1-888-VIKING1