GTW810SSJ/SPJ GE® 5.1 DOE cu. ft. capacity washer with stainless steel basket

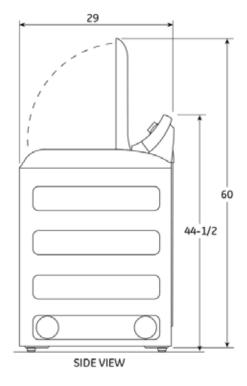
Dimensions and Installation Information (in inches)

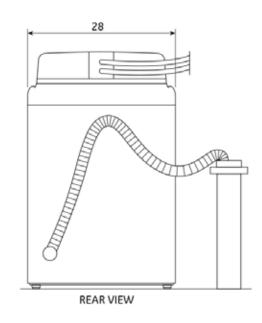
Circuit Requirements: An individual, properly-grounded branch circuit, with a three-prong grounding-type receptacle, protected by a 15 or 20 amp circuit breaker or a time-delay fuse, is required.

Electrical Rating: 120V, 60Hz, 10A

Note: Washer wall outlet must be located within 36" of service code entry. Wall outlet must not be located behind dryer.

Installation Information: Before installing, consult installation instructions packed with product for current dimensional data.





For answers to your Monogram,[®] Profile Series or GE appliance questions, visit our website at geappliances.com or call GE Answer Center[®] service, 800.626.2000.






GTW810SSJ/SPJ GE® 5.1 DOE cu. ft. capacity washer with stainless steel basket

Features and Benefits

- Sanitize with Oxi Remove 99.9% of bacteria with a dedicated cycle that uses an Oxi additive to boost your detergent's cleaning power, while keeping fabrics looking and feeling their best.
- Time Saver An option that will reduce overall wash time on most cycles by at least 20% without sacrificing wash performance
- Wash action waterfall Loads receive thorough coverage with this waterfall that combines with a recirculation pump to move water and detergent through clothes
- Stain Removal Guide Assists removing tough stains with preprogrammed settings that modify your cycle to treat the four most common stains
- Soft-close glass lid The convenience of hydraulic technology allows the lid to close gently every time
- LED washer basket light Find every last sock with a bright LED light that effectively lights the wash basket
- Clean Speak Communication System Perfect drying performance is achievable thanks to the ability of the washer to communicate with the dryer to preset the dry cycle
- Quietpack Enjoy a powerful clean that you won't hear thanks to noise-dampening material that holds in sound for a quieter cycle
- ENERGY STAR® qualified and CEE Tier III meets or exceeds federal guidelines for energy efficiency for year-round energy and money savings
- Model GTW810SSJWS White
- Model GTW810SPJMC Metallic Carbon



Modified Energy Factor (MEF)	2.43
Water Factor (WF)	3.9



