# FRIGIDAIRE GALLERY

# Dishwashers FGCD2444S F/A<sup>1</sup>/W/B



# **Signature Features**



**34-Minute Quick Clean** Saves you time — cleans dishes in 34 minutes.



**OrbitClean® Spray Arm** Cleans stubborn baked-on foods in one cycle with four times better water coverage.<sup>2</sup>



Effortless<sup>™</sup> Dry Move your dishes straight to your cabinets dry, eliminating the need to towel dry.



DishSense™ Technology Automatically adjusts the cycle time based on how much cleaning your dishes need.

# 24" Built-In

# Product Dimensions

Height (Adjustable)	33-1/2"-35"
Width	24"
Depth (Including Door)	25″

# More Easy-To-Use Features

Stemware Holders & 2 Cup Shelves Keep cups and glasses organized and in place.

Smudge-Proof<sup>™</sup> Stainless Steel<sup>3</sup> Resists fingerprints and cleans easily.

#### Quiet

Run your dishwasher while you're in the same room. It runs at 54 dBA.

#### Stay-Put Door

The door stays put at whatever angle you open it for easy loading and unloading.

Fits up to 14 Place Settings Cleans 14 place settings in one cycle.

#### Greystone, Polymer Tub

Supports the drying process, keeping dishes dry the first time.

#### **Delay Start**

Set your dishwasher to run on your schedule. It can be set to run 2, 4 or 6 hours in advance.

#### **Built with American Pride**

Designed, enginereed and assembled in the U.S.A.

### Multiple-Cycle Option

Features easy-to-use cleaning cycle options including Rinse Only, Heavy Clean and Upper Rack.

ENERGY STAR\* NSF\* International Certification



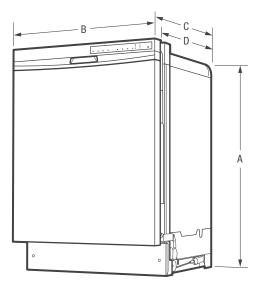
Available in:



Stainless Steel with Matching Console.
 Compared to a traditional spray arm.
 Select models only.

# FRIGIDAIRE GALLERY.

Features	
Control Design	Super Slimline
Digital Display	
Door Latch/Stay-Put Door Hinge Design	Yes/Yes
Low Rinse-Aid Indicator Light	Yes
Interior Color/Interior Design	Greystone/Tall Tub
Wash System	Direct Feed
Wash Arm	OrbitClean*
Wash Levels/Wash Speeds	5/5
DishSense™ Technology	Yes
AquaSurge™ Technology	
Sound Package	Ultra Quiet IV
Filter/Filter Trap	S. Steel/Removable
Soft Food Disposer	Yes
dB Level	54
Drying System	Effortless™ Dry
Cycles	
Number of Cycles	5
Heavy Clean	Yes
Normal	Yes
Light	
Quick Wash	Yes
Favorite	
China Crystal	
Rinse Only	Yes
Energy Saver Plus	
Upper Rack Wash Only	Yes
Cycle Indicator Light/Control Lock	Yes/Yes
Cycle Complete Floor Beam Indicator	
Options	
	No 11/
Heat/No Heat Dry	Yes/Yes
Hi-Temp Wash	Yes
NSF® Certified Sanitize Rinse	Yes 2-4-6 Hour
Delay Start	2-4-6 Hour
Rack System	
Rack Design	Best
Rack Coating	Nylon TufRacks™
Upper Rack -	
Rack Handles	Yes
Stemware/Champagne Glass Holders	
Fold-Down Tines	
Cup Shelves/Stemware Grips	2/Yes
Cup Shelves/Stemware Grips Versa-Tray™	2/Yes
Cup Shelves/Stemware Grips Versa-Tray™ Adjustable Rack	2/Yes
Cup Shelves/Stemware Grips Versa-Tray™ Adjustable Rack Lower Rack -	
Cup Shelves/Stemware Grips Versa-Tray™ Adjustable Rack Lower Rack – SpaceWise* Silverware Basket	2/Yes Ultra 1
Cup Shelves/Stemware Grips Versa-Tray™ Adjustable Rack Lower Rack - SpaceWise® Silverware Basket Fold-Down Tines	
Cup Shelves/Stemware Grips Versa-Tray™ Adjustable Rack Lower Rack - SpaceWise* Silverware Basket Fold-Down Tines Small Items Cover	
Cup Shelves/Stemware Grips Versa-Tray™ Adjustable Rack Lower Rack - SpaceWise* Silverware Basket Fold-Down Tines Small Items Cover Third-Level Rack (Single Tray)	
Cup Shelves/Stemware Grips Versa-Tray™ Adjustable Rack Lower Rack - SpaceWise* Silverware Basket Fold-Down Tines Small Items Cover Third-Level Rack (Single Tray) Certifications	
Cup Shelves/Stemware Grips Versa-Tray™ Adjustable Rack Lower Rack - SpaceWise* Silverware Basket Fold-Down Tines Small Items Cover Third-Level Rack (Single Tray) <b>Certifications</b> ENERGY STAR*	
Cup Shelves/Stemware Grips Versa-Tray™ Adjustable Rack Lower Rack - SpaceWise* Silverware Basket Fold-Down Tines Small Items Cover Third-Level Rack (Single Tray) Certifications	Ultra 1
Cup Shelves/Stemware Grips Versa-Tray™ Adjustable Rack Lower Rack - SpaceWise* Silverware Basket Fold-Down Tines Small Items Cover Third-Level Rack (Single Tray) <b>Certifications</b> ENERGY STAR*	Ultra 1 Yes
Cup Shelves/Stemware Grips Versa-Tray™ Adjustable Rack Lower Rack - SpaceWise® Silverware Basket Fold-Down Tines Small Items Cover Third-Level Rack (Single Tray) <b>Certifications</b> ENERGY STAR® NSF® International Certification	Ultra 1 Yes
Cup Shelves/Stemware Grips Versa-Tray™ Adjustable Rack Lower Rack - SpaceWise* Silverware Basket Fold-Down Tines Small Items Cover Third-Level Rack (Single Tray) <b>Certifications</b> ENERGY STAR* NSF* International Certification <b>Specifications</b>	Ultra 1 Yes Yes
Cup Shelves/Stemware Grips Versa-Tray™ Adjustable Rack Lower Rack - SpaceWise* Silverware Basket Fold-Down Tines Small Items Cover Third-Level Rack (Single Tray) <b>Certifications</b> ENERGY STAR* NSF* International Certification <b>Specifications</b> Water Inlet Location	Ultra 1 Yes Yes Bottom Left
Cup Shelves/Stemware Grips Versa-Tray™ Adjustable Rack Lower Rack - SpaceWise* Silverware Basket Fold-Down Tines Small Items Cover Third-Level Rack (Single Tray) <b>Certifications</b> ENERGY STAR* NSF* International Certification <b>Specifications</b> Water Inlet Location Water Usage (Gallons) Water Pressure (PSI)	Ultra 1 Yes Yes Bottom Left 4.9 - 8.5
Cup Shelves/Stemware Grips Versa-Tray™ Adjustable Rack Lower Rack - SpaceWise* Silverware Basket Fold-Down Tines Small Items Cover Third-Level Rack (Single Tray) <b>Certifications</b> ENERGY STAR* NSF* International Certification <b>Specifications</b> Water Inlet Location Water Usage (Gallons)	Ultra 1 Yes Yes Bottom Left 4.9 - 8.5 20 - 120
Cup Shelves/Stemware Grips Versa-Tray™ Adjustable Rack Lower Rack - SpaceWise* Silverware Basket Fold-Down Tines Small Items Cover Third-Level Rack (Single Tray) <b>Certifications</b> ENERGY STAR* NSF* International Certification <b>Specifications</b> Water Inlet Location Water Usage (Gallons) Water Pressure (PSI) Integral Air Gap on Supply	Ultra 1 Ves Yes Bottom Left 4.9 - 8.5 20 - 120 Yes
Cup Shelves/Stemware Grips Versa-Tray™ Adjustable Rack Lower Rack - SpaceWise* Silverware Basket Fold-Down Tines Small Items Cover Third-Level Rack (Single Tray) <b>Certifications</b> ENERGY STAR* NSF* International Certification <b>Specifications</b> Water Inlet Location Water Usage (Gallons) Water Pressure (PSI) Integral Air Gap on Supply Leveling Legs	Ultra 1 Ves Yes Bottom Left 4.9 - 8.5 20 - 120 Yes 4
Cup Shelves/Stemware Grips      Versa-Tray™      Adjustable Rack      Lower Rack -      SpaceWise* Silverware Basket      Fold-Down Tines      Small Items Cover      Third-Level Rack (Single Tray)      Certifications      ENERGY STAR*      NSF* International Certification      Specifications      Water Inlet Location      Water Pressure (PSI)      Integral Air Gap on Supply      Leveling Legs      Power Supply Connection Location	Ultra 1 Ultra 1 Yes Yes Bottom Left 4.9 - 8.5 20 - 120 Yes 4 Right Bottom Front
Cup Shelves/Stemware Grips      Versa-Tray™      Adjustable Rack      Lower Rack -      SpaceWise* Silverware Basket      Fold-Down Tines      Small Items Cover      Third-Level Rack (Single Tray)      Certifications      ENERGY STAR*      NSF* International Certification      Specifications      Water Inlet Location      Water Pressure (PSI)      Integral Air Gap on Supply      Leveling Legs      Power Supply Connection Location      Voltage Rating	Ultra 1 Ultra 1 Yes Yes Bottom Left 4.9 - 8.5 20 - 120 Yes 4 Right Bottom Front 120V/60 Hz
Cup Shelves/Stemware Grips Versa-Tray™ Adjustable Rack Lower Rack - SpaceWise* Silverware Basket Fold-Down Tines Small Items Cover Third-Level Rack (Single Tray) <b>Certifications</b> ENERGY STAR* NSF* International Certification <b>Specifications</b> Water Inlet Location Water Usage (Gallons) Water Pressure (PSI) Integral Air Gap on Supply Leveling Legs Power Supply Connection Location Voltage Rating Connected Load (kW Rating)@120 Volts <sup>1</sup>	Ultra 1 Ultra 1 Yes Yes Bottom Left 4.9 - 8.5 20 - 120 Yes 4 Right Bottom Front 120V/60 Hz 1.20



c UL us
Meets requirements of ASSE 1006

NOTE: For planning purposes only. Always consult local and national electric and plumbing codes. Refer to Product Installation Guide for detailed installation instructions on the web at frigidaire.com.

Product Dimensions	
A - Height (Adjustable)	33-1/2" - 35"
B-Width	24"
C-Depth (Including Door)	25″
D - Depth (To Tub Flange)	22-1/2"
Depth with Door Open 90°	49-1/4″

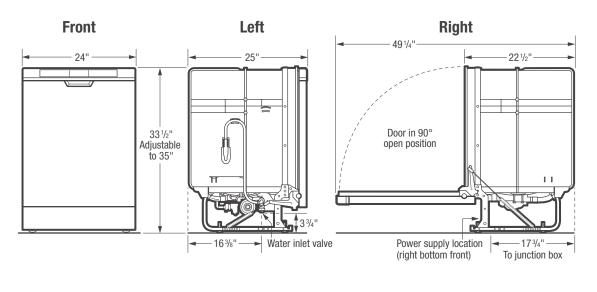
<sup>1</sup>For use on adequately wired 120V, dedicated circuit having 2-wire service with a separate ground wire. Appliance must be grounded for safe operation.

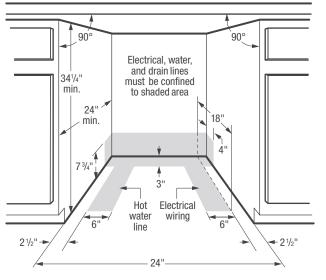
Cutout Dimensions	
Height (Min.)	34-1/4"
Height (Max.)	35″
Width (Min.)	24″
Depth (Min.)	24"

Accessories information available on the web at **frigidaire.com** 

# FRIGIDAIRE

USA • 10200 David Taylor Drive • Charlotte, NC 28262 • 1-800-FRIGIDAIRE • frigidaire.com CANADA • 5855 Terry Fox Way • Mississauga, ON L5V 3E4 • 1-800-265-8352 • frigidaire.ca





### **Dishwasher Specifications**

- Product Shipping Weight (approx.) 83 Lbs.
- Voltage Rating 120V/60 Hz/15 Amps (maximum 20 Amps if connected with disposer)
- Connected Load (kW Rating) @ 120 Volts = 1.20 kW (For use on adequately wired 120V, dedicated circuit having 2-wire service with a separate ground wire. Appliance must be grounded for safe operation.)
- Amps @ 120V = 10 Amps
- Always consult local and national electric & plumbing codes. Meets requirements of ASSE 1006 – integral air gap on supply.
- Water Pressure Hot water line to dishwasher must provide between 20 and 120 pounds per square inch (psi) with at least 120°F hot water temperature.
- Make sure location has correct drain, water and electrical outlets to make connections MUST be confined to shaded areas.
- Electrical and water supplies should enter cabinet opening on floor, or through back or side walls, as shown in shaded areas.
- Keep back free of drain, water & electrical supply.
- Connections preferably located toward left side of dishwasher.
  Do not cross drain, water or electrical lines in front of motor, blower or frame.

- If connecting drain hose to sink trap, local code may require installation of Air Gap Kit (not included).
- · Leveling legs supplied to adjust height.
- When installing adjacent to wall, cabinet or other obstruction that extends beyond front edge of unit, allow 2" minimum clearance between opened door and obstruction.
- Floor should be flat and free of obstructions with carpet removed to provide motor clearance.
- When installing at end of cabinet line, sides and back must be fully enclosed.
- Do not install unit under a cooktop, damage will occur.
- Recommended to seal cabinets, enclosing all sides of dishwasher, including underside of countertop, with oil-based paint or moistureproof polyurethane to prevent possible steam/moisture damage.
- Once installation is complete, Cabinet Seal Kit (PN# 154528701) available to seal between unit and cabinets.

#### Note: For planning purposes only. Refer to Product Installation Guide on the web at frigidaire.com for detailed instructions.

#### **Optional Accessories**

• Cabinet Seal Kit (PN# 154528701).



# FRIGIDAIRE

USA • 10200 David Taylor Drive • Charlotte, NC 28262 • 1-800-FRIGIDAIRE • frigidaire.com CANADA • 5855 Terry Fox Way • Mississauga, ON L5V 3E4 • 1-800-265-8352 • frigidaire.ca

FGCD2444S 07/16

Specifications subject to change.