Built-In All Freezer

Professional Series



Signature Features



Custom-Fit™ Capacity

More space inside gives you plenty of space to stock up so you'll always have food on hand for any occasion.



Soft Freeze™ Bin

Perfect storage for things like ice cream or anything you want to keep frozen, but still soft for serving.



Custom-Design[™] Organization System

The ultimate organization system features adjustable glass shelves, Smooth-Glide® full-width baskets and tilt-out door racks.



Smooth-Glide® Freezer Drawers

Full-width drawers glide out smoothly and fully extend, giving you easy access to what's inside.

E32AF85PQS

PRODUCT DIMENSIONS

 Height
 71-3/8"

 Width
 32"

 Depth
 26-1/2"

MORE EASY-TO-USE FEATURES

PureAdvantage® Air Filter

Keeps clean, filtered air circulated throughout to prevent odor transfer.

Theatre Lighting

Our ramp-up designer LED lighting is as beautiful as it is functional, keeping the contents clearly visible.

Custom-Design™ Glass Shelves

Extra-wide glass shelves provide enough space for large platters and are designed to keep spills contained, making them easy to clean.

Custom-Set[™] Controls

Offer more precise temperature control.

Extreme Freeze™

Freezes food faster to lock in freshness.

Alarm System

Notifies you if there's been a power failure, if a door stays open longer than five minutes and if the interior temperature of the freezer rises above 23 degrees for more than 60 minutes.

Automatic Ice Maker

Ensures you'll always have extra ice on hand.

Available In:



Stainless

Optional Trim Kits

84" Louvered Trim Kits

(ECP8436SS & ECP8472SS)
Designed as a replacement option for the Sub-Zero® brand 650 Series models and for new-build installation.

72" Collar Trim Kits

(ECP7236SS & ECP7272SS)
Designed as a replacement option for the Sub-Zero® brand 601 Series models and for new-build installation.

79" Louvered/75" Collar Trim Kits¹

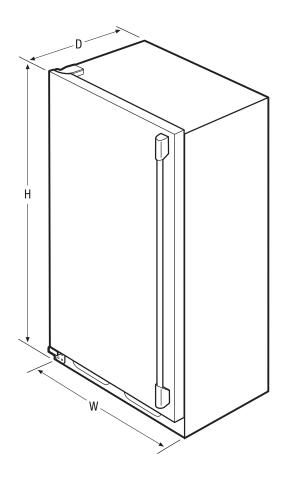
(TRIMKITSS1 & TRIMKITSS2) Designed as a replacement option for Electrolux ICON® brand models E32AR75FPS and E32AF75FPS and for new-build installation.

Kits are designed to fit either /9" or /5" opening height. For /9" cutout opening height, installation requires use of top louvered gille; for 75" cutout opening height, installation requires use of top trim piece and shortening of both side trim pieces.

Sub-Zero® is a registered trademark of Sub-Zero, Inc.



CAPACITIES		
Volume		18.6 Cu. Ft.
Shelf Area		19.7 Sq. Ft.
EXTERIOR		
Professional Door and Handle Design		Yes
Hidden Door Hinge Covers		Yes
INTERIOR CONV		
PureAdvantage® Air Fil		Yes
Air Filter Indicator		Yes
Electronic Control Lock		Yes
Custom-Design™ Glass Shelves		2 Adjustable
Smooth-Glide® Full-Width Bottom Basket		1
Smooth-Glide® Full-Width Mid-Level Baskets		2
Soft Freeze™ Bin		Yes
Extreme Freeze™		Yes
Adjustable Door Bins		4
Theatre LED Lighting		Yes
Custom-Set™ Digital Temperature Control System		Yes
Temp Alarm System/Door-Ajar Alarm/Power Failure Alarm		Yes
Ice Maker		Yes
Door Closer		Yes
Luxury-Quiet™ Design		Yes
		100
ADDITIONAL FEA		
Sabbath Mode (Star-K	Certified)	Yes
ACCESSORIES		
84" Louvered Trim Kits	: Single - PN# ECP8436SS Double - PN# ECP8472SS	Optional Optional
72" Collar Trim Kits:	Single - PN# ECP7236SS Double - PN# ECP7272SS	Optional Optional
79" Louvered/75" Coll	ar Trim Kits1:	Optional
	Single – PN# TRIMKITSS1 Double – PN# TRIMKITSS2	Optional
SPECIFICATIONS		
Power Supply Connection Location		Right Bottom Real
Water Inlet Location		Left Bottom Rear
Voltage Rating		115V/60 Hz
Connected Load (kW Rating) @ 120 Volts‡		0.55
Minimum Circuit Required (Amps)		20
Shipping Weight (Approx.)		255 Lbs.
1Kits are designed to fit eithe	r 79" or 75" opening height. For 79" cutout opening se of top louvered grille; for 75" cutout opening op trim piece and shortening of both side trim p	ening g height, vieces.
[‡] An electrical supply with arc	unded three-prong receptacle is required. The led in accordance with current edition of Natior	power
NOTE: Always consult local a	and national electric and plumbing codes. Refer installation instructions on the web at electrolu	to Product xicon.com.
Specifications subject to ch	ango	



Height (Cabinet)	70-5/8"
(Including Door)	71-3/8"
Width	32"
Depth (Including Door)	26-1/2"
(With 90° Door Open)	57-1/4"



Electrolux Major Appliances, N.A.

Specifications subject to change.



70 5/8"

32"

Power cord

location

(right

bottom rear)

24 1/41

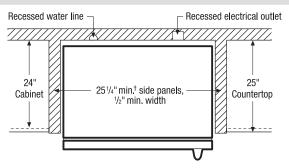
29" to handle

extension

Water inlet location (left bottom rear) and ice maker connection location (left top rear)

261/2

713/81



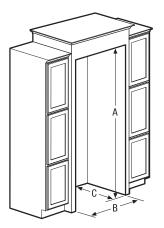
Optional Trim Kits

Optional Trim Kits available for built-in installation with All Refrigerator and/or All Freezer – requiring different cutout dimensions.

Designed as built-in replacement option for any model(s) having pre-existing opening(s) with same cutout dimensions as stated for specific Trim Kit or for new-build installation.

For Trim Kit specifications and drawings, refer to model-specific Trim Kit Installation pages on web for required cutout dimensions and installation planning information.

For detailed Trim Kit installation, refer to instructions packed with kit or on web.



84" Louvered Trim Kits

Single (PN# ECP8436SS) Double (PN# ECP8472SŚ)

72" Collar Trim Kits Single (PN# ECP7236SS)

Double (PN# ECP7272SS)

79" Louvered/75" Collar Trim Kits

Single (PN# TRIMKITSS1) Double (PN# TRIMKITSS2)

All-Freezer **Cutout Dimensions**

Built-In Installation (without optional Trim Kit)

Single Unit (A) 72" (B) 33" (C) 251/4" min.†

Double Unit (Side-by-Side) (A) 72" (B) 66" (C) 251/4" min.†

†Minimum depth from face of cabinet side panels and requires recessed electrical outlet and water line.

Allow at

least 571/4" with door in

90° open position

32" Built-In All Freezer Specifications

- Product Weight 245 Lbs.
- An electrical supply with grounded three-prong receptacle is required. The power supply circuit must be installed in accordance with current edition of National Electrical Code (NFPA 70) and local codes & ordinances.
- Voltage Rating 115V/60 Hz
- Connected Load (kW Rating) @ 115 Volts = 0.55 kW
- Amps @ 115 Volts = 5 Amps
- · Always consult local and national electric & plumbing codes.
- Water line for ice maker can enter opening through floor or rear wall. Copper tubing recommended between cold water line and water connection location. Water line tubing recommended is 48" minimum length by 1/4" diameter. Installation of easily accessible shutoff valve in water line required.
- Minimum 25-1/4" depth requires recessed electrical outlet and copper water line.
- To allow for ease of installation, tape excess power cord to back of unit.
- To allow for ease of moving out side-by-side units after installation, 84" minimum length of coiled copper tubing recommended.
- When installing freezer adjacent to wall, cabinet or other appliance that extends beyond front edge of unit, 20" minimum clearance recommended to allow for optimum 140° door swing, providing complete drawer/crisper access and removal. (Absolute 4" minimum clearance will ONLY allow for 90° door swing which will provide limited drawer/crisper access with restricted removal.
- Freezer must be placed on level surface of hard material, same height as flooring. Surface must support approximately 800 lbs. when fully loaded. Unit equipped with 4-point leveling.

"Built-In Look" Specifications

• Minimum opening of 72" H x 33" W x 25-1/4" D required for single-unit Built-In Look" installation; 66" W required for double-unit installation. (72"H to be measured from finished floor to underside of soffit or overhead cabinet.)

Optional Trim Kit Specifications

For planning information, refer to model-specific Trim Kit Installation pages on web.

- Optional Trim Kits available for built-in installation with All Refrigerator and/or All Freezer — requiring different cutout dimensions.
- Designed as built-in replacement option for any model(s) having pre-existing opening(s) with same cutout dimensions as stated for specific Trim Kit or for new-build installation.
- Remove all wall/floor molding prior to built-in installation.
- For detailed Trim Kit installation, refer to instructions packed with kit or

Note: For planning purposes only. Refer to Product Installation Guide on the web at electroluxicon.com for detailed instructions

Optional Accessories

• 84" Louvered Trim Kits: Single - (PN# ECP8436SS), Double - (PN# ECP8472SS).

• 72" Collar Trim Kits:

Single – (PN# ECP7236SS), Double – (PN# ECP7272SS).

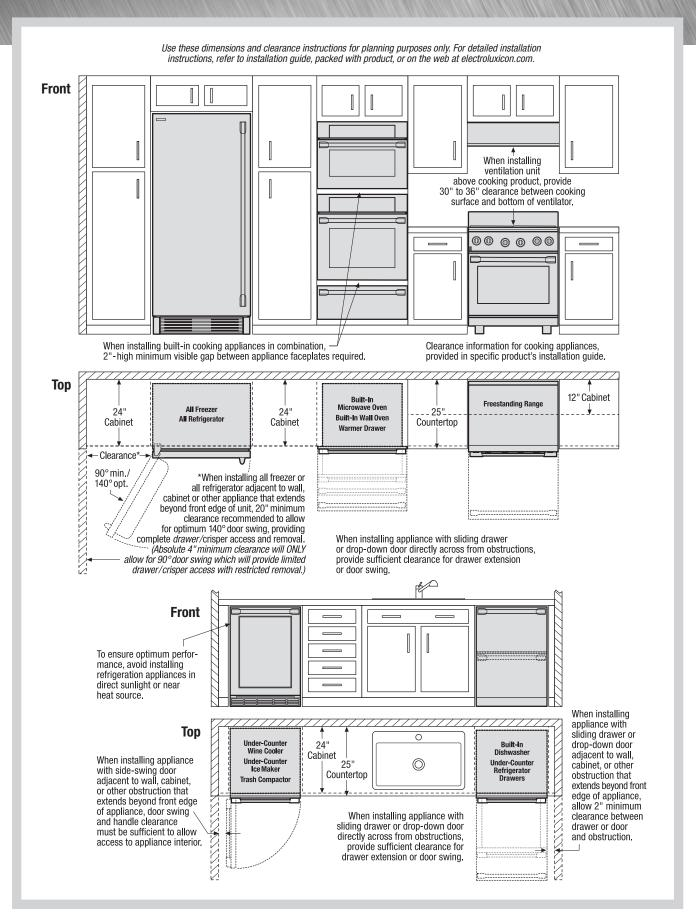
• 79" Louvered/ 75" Collar Trim Kits:

Single - (PN# TRIMKITSS1), Double - (PN# TRIMKITSS2).



Electrolux Major Appliances, N.A.





Electrolux Major Appliances, N.A.