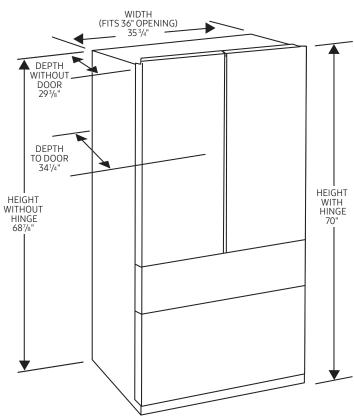
# 29 cu. ft. 4-Door French Door Refrigerator

# SAMSUNG

## MODEL RF29BB8900 DIMENSIONS

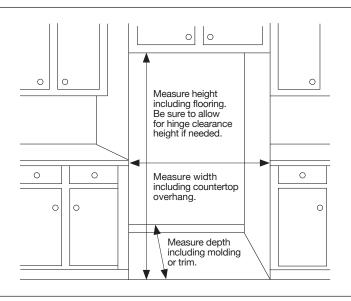
#### Be sure your new fridge will fit

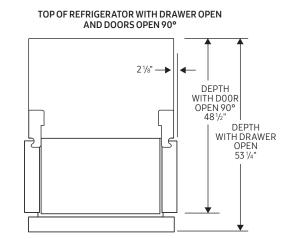
Don't wait until delivery to be sure your new refrigerator will fit – both in your kitchen and through all doorways. This guide includes all pertinent measurements and clearances so you can buy with confidence.



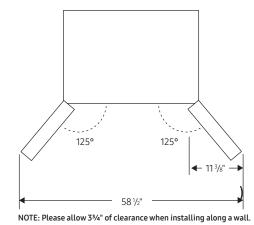
#### Standard-Depth Refrigerator

Standard-depth refrigerators typically measure 30 to 35 inches in depth, as opposed to counter-depth refrigerators that sit flush with cabinetry.





#### TOP OF REFRIGERATOR WITH DOORS OPEN 125°



### Installation clearances

- ✓ Allow 3 <sup>3</sup>/4" of clearance when installing along a wall. This will allow for the door to open 90 degrees without the handle contacting the wall.
- ✓ Allow 2" minimum clearance at rear for proper air circulation and water/electrical connections.
- ✓ Allow a <sup>3</sup>/<sub>8</sub>" minimum clearance at sides and top for ease of installation.

# For optimal usage and ability to open refrigerator doors completely, do not install next to a wall.

Please note: The above dimension and cutout information is for planning purposes only. For complete installation details, consult manual packed with product or download manual online at samsung.com.

#### Walk the delivery route

✓ Identify the narrowest opening that the appliance will travel through, from outside the home to the location where it will be installed.

 $\checkmark$  Appliance depth or width must be smaller than the width of the narrowest opening.