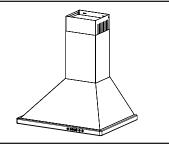
# SPECIFICATION SHEET

# best

# MODELS WTT32I30SB, WTT32I36SB, WTT32I42SB RANGE HOODS



Traditional Italian design wall mount chimney hood. Design includes modern features and high performance necessary in today's upscale residential kitchens.

#### FEATURES

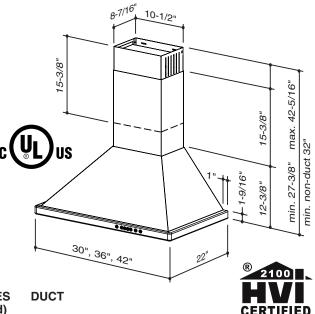
- Wall mount
- Finish: 430 Stainless Steel #4 Brushed
- Widths: 30, 36, 42
- Depth: 22"
- Duct connector with back draft damper 8" round
- Three-setting cook top lighting. Uses two (2), 50W, GU10 halogen lamps. Three (3) lamps on 42" wide hood. Bulbs included.
- Quick release stainless steel / aluminum mesh filters are dishwasher safe.
- 4-speed electronic push button control with blue backlit selection indicators.
- Powerful, centrifugal blower with high efficiency motor produces 600 CFM
- Quiet operation
- Heat Sentry <sup>™</sup> automatically turns blower to high speed when excess cooking heat is detected.
- Delay timer control automatically shuts off range hood after 5 minutes.
- Special control indicates when it's time to clean the filters.

#### SPECIFICATIONS

| MODEL NO.  | VOLTS | AMPS | CFM / SONES<br>(High Speed) | CFM / SONES<br>(Low Speed) | DUCT     |
|------------|-------|------|-----------------------------|----------------------------|----------|
| WTT32I30SB | 120   | 4.5  | 600 / 9.5                   | 200 / 1.4                  | 8" round |
| WTT32I36SB | 120   | 4.5  | 600 / 9.5                   | 200 / 1.4                  | 8" round |
| WTT32I42SB | 120   | 5.0  | 600 / 9.5                   | 200 / 1.4                  | 8" round |

#### **OPTIONS**

- Non-ducted kit ANKWTT320 (for 30" wide hood), ANKWTT326 (for 36" & 42" wide hoods)
   - Charcoal filters included
- Flue extension for 10-foot ceilings AEWTT32SB
- Make-up Air damper MD6T (6" duct), MD8T (8" duct)
  Transformer included
- Non-ducted Replacement Filters AFCWTT32 (for 30" hood), AFCWTT326 (for 36" & 42" hoods)
   Includes (2) filters

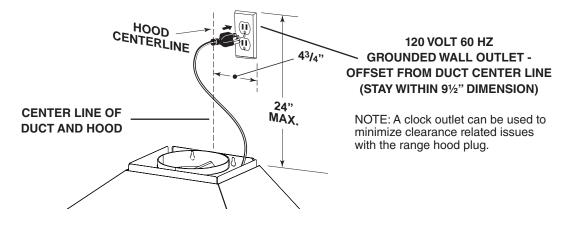


HVI-2100 CERTIFIED RATINGS comply with new testing technologies and procedures prescribed by the Home Ventilating Institute, for off-the-shelf products, as they are available to consumers. Product performance is rated at 0.1 in. static pressure, based on tests conducted in a state-of-the-art test laboratory. Sones are a measure of humanly-perceived loudness, based on laboratory measurements.

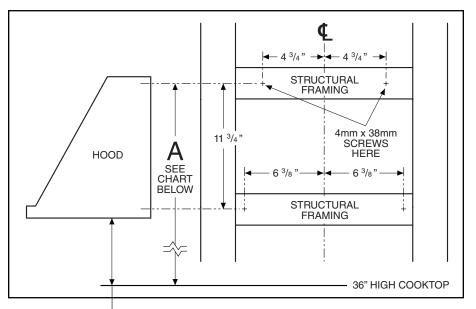
|  | BEST | Hartford, Wisconsin | www.BestRangeHoods.com | 800-558-1711 |
|--|------|---------------------|------------------------|--------------|
|--|------|---------------------|------------------------|--------------|

| REFERENCE | QTY. | REMARKS | Project           |
|-----------|------|---------|-------------------|
|           |      |         | Location          |
|           |      |         | Architect         |
|           |      |         | Engineer          |
|           |      |         | Contractor        |
|           |      |         | Submitted by Date |

# WTT32I30SB, WTT32I36SB, WTT32I42SB WIRING



### WTT32I30SB, WTT32I36SB, WTT32I42SB MOUNTING



| —— Desired Hood Distance (Above 36" High Cooktop) |
|---|
|---|

|                              |  |           |           |         | -       |          |          |
|------------------------------|--|-----------|-----------|---------|---------|----------|----------|
|                              | 24"  | 25"       | 26"       | 27"     | 28"     | 29"      | 30"      |
| Ceiling<br>Height            | Upper Mounting Screws Location (Distance above 36" High Cooktop) (Dimension "A") |           |           |         |         |          |          |
| 8 Feet                       | 37-1/8"  | 38-1/8"   | 39-1/8"   | 40-1/8" | 41-1/8" | *42-1/8" | *43-1/8" |
| 9 Feet                       |  |           |           |         |         |          | 43-1/8"  |
| 9 Feet<br>with<br>AEWTT32SB  | **37-1/8"  | **38-1/8" | **39-1/8" |         |         |          |          |
| 10 Feet<br>with<br>AEWTT32SB | 37-1/8"  | 38-1/8"   | 39-1/8"   | 40-1/8" | 41-1/8" | 42-1/8"  | 43-1/8"  |

\* Not applicable for non-duct installation.

bant

\*\* For non-duct installation, use upper flue from AEWTT32SB and lower flue from standard hood.

## WTT32I30SB, WTT32I36SB, WTT32I42SB RANGE HOOD SYSTEM

