WF45R6300AV

SAMSUNG

Samsung Smart Front Load Washer with Super Speed

4.5 cu. ft. Capacity DOE



Signature Features

Super Speed

• Uses advanced cleaning technologies to wash a full load of laundry in just 30 minutes¹, without sacrificing cleaning performance.

Bixby Enabled 🛜

 Wi-Fi connected so you can remotely start or stop your cycle, schedule laundry on your time, receive end of cycle alerts, and more right from your smartphone.²

Steam

• Powerful stain removal without pretreatment, while still gentle on your clothing.

Available Colors



Fingerprint Resistant Black Stainless Steel (shown)



Champagne



White



Bixby Enabled 🛜



Steam

Features

- Bixby Enabled 🛜
- Super Speed
- Steam
- VRT Plus[™] Technology
- Swirl+ Drum Design
- Self Clean+
- Closet-Depth Fit³
- Stackability
- Internal Water Heater
- 1200 RPM Maximum Spin Speed
- Direct Drive Motor
- 12 Preset Washing Cycles
- 9 Additional Washing Options

- 5 Temperature Levels
- Crystal Blue Door
- LED Display: Ice Blue
- 24-Hour Delay End

Convenience

- Child Lock
- Delay End
- Dispenser Trays: Main Wash, Softener, Bleach



Rating



| ENERGY STAR®-rated | CEE Tier 2

IMEF = 2.92

IWF = 2.9

¹Based on using Super Speed on a normal cycle with an 8lb load.

² The Samsung SmartThings application is required and is available on Android and iOS devices. A Wi-Fi connection is required. User will be solely responsible for any consequence(s) that may result, including but not limited to any damage or harm caused by incorrect information provided by the user.

³ Designed to fit a 40" installation depth.

⁴ADA Compliant when using a Samsung 27" wide riser (WE272NV or WE272NW).

WF45R6300AV

SAMSUNG

Samsung Smart Front Load Washer with Super Speed

4.5 cu. ft. Capacity DOE

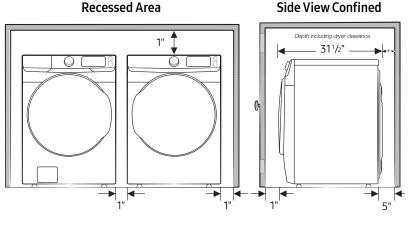
Installation Specifications

If the washer and dryer are installed together or the dryer alone, the closet front must have two unobstructed air openings for a combined minimum total area of 72-inch² (see stacked build below). Your washer alone does not require a specific air opening.

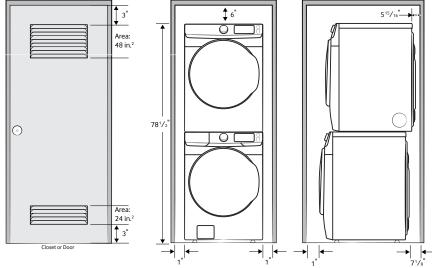
1. Alcove or closet installation

Minimum Clearance for Closet and Alcove Installations:

Recessed Area

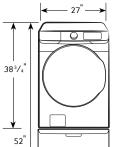


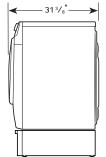
2. With stacked washer and dryer

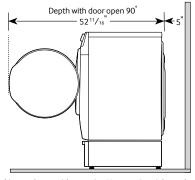


Dimensions

Required Dimensions for Installation with Pedestal:







12 Preset Washing Cycles:

Normal, Heavy Duty, Bedding, Quick Wash, Permanent Press, Delicates, Whites, Sanitize, Activewear, Rinse and Spin, Self Clean+, Downloaded

9 Additional Washing Options:

Presoak, Steam, Delay End, Smart Control, Super Speed, Alarm Off, Child Lock, Smart Care, Spin Only

5 Temperature Levels:

Hot, Warmer, Warm, Cool, Cold

5 Spin Speeds:

High, Medium High, Medium, Low, No Spin

5 Soil Levels:

Heavy, Medium Heavy, Normal, Medium Low, Light

Dispenser Trays:

Main Wash, Softener, Bleach

Warranty

One (1) Year Parts and Labor

Three (3) Years Stainless Steel Drum (Part Only) Ten (10) Years Direct Drive Motor (Part Only)

Product Dimensions & Weight (WxHxD)

Dimensions: 27" x $38^{3}/_{4}$ " x $31^{3}/_{8}$ "

Weight: 201 lbs

Shipping Dimensions & Weight (WxHxD)

Dimensions: 293/8" x 423/8" x 341/8'

Weight: 205 lbs

Color Fingerprint Resistant Black Stainless Steel Champagne White	Model # WF45R6300AV	UPC Code 887276299488
	WF45R6300AC WF45R6300AW	887276331461 887276299495
Matching Dryer (Electric/Gas)		
Fingerprint Resistant Black Stainless Steel	DVE45R6300V	887276300467
Champagne White	DVE45R6300C DVE45R6300W	887276331638 887276300474
Fingerprint Resistant Black Stainless Steel Champagne White	DVG45R6300V	887276300504
	DVG45R6300C DVG45R6300W	887276331645 887276300511
Pedestal		
Fingerprint Resistant Black Stainless Steel	WE402NV	887276310145
Champagne White	WE402NC WE402NW	887276310121 887276310152
Accessories Stacking Kit	SKK-7A	887276146423

^{*}Required spacing (External exhaust elbow may require additional space.)