WA54R7600AV

SAMSUNG

Samsung Top Load Washer with Super Speed

5.4 cu. ft. Capacity DOE



Signature Features

Large 5.4 cu. ft. Capacity

• Fewer loads means less time in the laundry room and more time for you.

Super Speed

• Wash a full load of laundry in just 36 minutes¹, without sacrificing cleaning performance.

Steam

• Powerful stain removal, while still gentle on clothing.

Available Colors



Fingerprint Resistant Black Stainless Steel (shown)

Champagne





Super Speed



Steam

Features

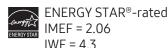
- Super Speed
- Steam
- Active WaterJet
- Deep Fill
- Smart Care²
- VRT Plus[™] Technology
- Swirl+ Tub Design
- Stainless Steel Pulsator
- Self Clean
- Soft-Close Lid
- ENERGY STAR[®] Certified
- Accessibility (AUI, Braille)
- Internal Heater

- 750 RPM Maximum Spin Speed
- Direct Drive Motor
- 12 Preset Washing Cycles
- 9 Additional Washing Options
- 6 Temperature Levels
- LED Display: Ice Blue

Convenience

- Child Lock
- Dispenser Trays: Main Wash, Softener, Bleach
- EZ Drawer Dispenser

Rating



¹Based on using Super Speed on a normal cycle with an 8 lb load.

²Requires Samsung Smart Washer/Dryer App. The Samsung Smart Washer/Dryer app supports Android OS 2.3.6 or later and iOS 3 or later for iPhone models. Smart Washer/Dryer App available in App Store and Play Store.

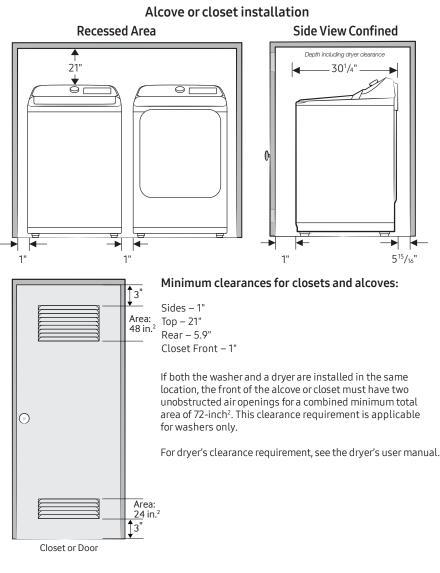
WA54R7600AV

SAMSUNG

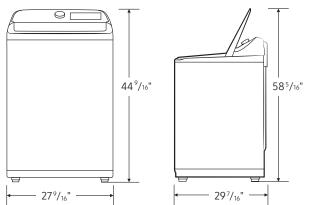
Samsung Top Load Washer with Super Speed

5.4 cu. ft. Capacity DOE

Installation Specifications



Dimensions



12 Preset Washing Cycles:

Normal, Bedding/WaterProof, Heavy Duty, Permanent Press, Steam Sanitize, Darks, Whites, Activewear, Delicates/Hand Wash, Quick Wash, Self Clean, Rinse and Spin

9 Additional Washing Options:

Delay End, Presoak, Alarm Off, Child Lock, Fabric Softener, Deep Fill, Super Speed, Smart Care, Spin Only

6 Temperature Levels:

Hot, Warmer, Warm, Less Warm, Cool, Cold

5 Spin Speeds:

High, Medium High, Medium, Low, No Spin

5 Soil Levels:

Heavy, Medium Heavy, Normal, Medium Low, Light

Dispenser Trays: Main Wash, Softener, Bleach

Warranty

One (1) Year Parts and Labor Three (3) Years Stainless Steel Tub (Part Only) Ten (10) Years Direct Drive Motor (Part Only)

Product Dimensions & Weight (WxHxD)

Dimensions: 27⁹/₁₆" x 44⁹/₁₆" x 29⁷/₁₆" Weight: 134 lbs

Shipping Dimensions & Weight (WxHxD)

Dimensions: 30¹/₈" x 46⁷/₈" x 31¹/₄" Weight: 143 lbs

Color Fingerprint Resistant Black Stainless Steel Champagne White	Model # WA54R7600AV WA54R7600AC WA54R7600AW	UPC Code 887276300573 887276358888 887276300580
Matching Dryer (Electi Fingerprint Resistant Black Stainless Steel Champagne White	ric/Gas) DVE54R7600V DVE54R7600C DVE54R7600W	887276347981 887276358864 887276347998
Fingerprint Resistant Black Stainless Steel Champagne White	DVG54R7600V DVG54R7600C DVG54R7600W	887276348025 887276358871 887276348032
Accessories Vent Kit	DV-2A	887276146416

Actual color may vary. Design, specifications, and color availability are subject to change without notice. Non-metric weights and measurements are approximate.

©2019 Samsung Electronics America, Inc. 85 Challenger Road, Ridgefield Park, NJ 07660. Tel: 800-SAMSUNG. samsung.com. Samsung is a registered trademark of Samsung Electronics Co. Ltd.