

#### 36" REFRIGERATOR COLUMN WITH SOLID STAINLESS STEEL DOOR

# TR-36REF-R/L-SS-C

TR-36REF-R-SS-C (Right hinged)

TR-36REF-L-SS-C (Left hinged)

### **FEATURES**

- Environmentally friendly R600a refrigerant
- Balanced, forced-air refrigeration system enables proper airflow and even temperature throughout to keep food fresh.
- Industry exclusive, 300-series stainless steel interior and exterior.
- All stainless steel, beautifully crafted proud hinges pass True's rigorous one million door opening test.
- Beautifully crafted solid stainless steel door with 120° stayopen feature and ergonomically designed, robust, tubular handle.
- Commercially inspired lift-up grill on top of the unit with toe kick that complements the look of True's undercounter units.
- Ramp-up, showcase interior LED lighting provides amazing illumination throughout.
- Low-E, double pane, UV tinted glass.
- Intuitive True Precision® Control and readout provides digital accuracy and easy operation.

### ORGANIZATION

- 3 adjustable/removable stainless steel encapsulated glass shelves.
- 1 fixed stainless steel encapsulated glass shelf.
- 3 full-extension, soft-close drawer bins with polycarbonate fronts and integrated handles.

### **BUILD YOUR TRUE**

Customize your True with a variety of finish and hardware options at **true-residential.com/custom**.













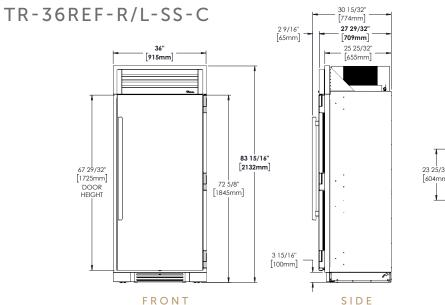
TR-36REF-R-SS-C

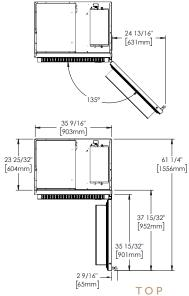
### **SPECIFICATIONS**

Dimensions (w x h x d)	36" x 84" x 24"
Cutout Dimensions (w x h x d) Flush Opening Standard Opening	36¼" x 84¼" x 26" 35¾" x 84¼" x 24"
Capacity (cu. ft.)	24.8
Temperature Range	33°F to 42°F
Weight (lbs.)	615
Voltage	115/60/1 (15/60/1 NEMA-5-15R
Amps	2
Annual Energy Consumption (kwh)	337
Power Cord Length (ft.)	9
Energy Star Rated	Yes



#### 36" REFRIGERATOR COLUMN WITH SOLID STAINLESS STEEL DOOR





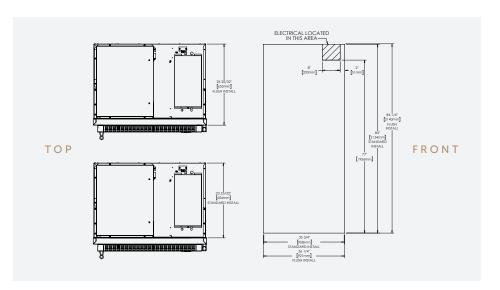
### **OPENING DIMENSIONS**

#### FLUSH OPENING

WIDTH	HEIGHT	DEPTH
• • • • • • • • • • • • • • • • • • • •		
361/4"	841/4"	26"
• • • • • • • • • • • • • • • • • • • •		

#### STANDARD OPENING

WIDTH	HEIGHT	DEPTH
35¾"	841/4"	24"



## **MODEL OPTIONS**

MODEL	FINISH
	• • • • • • • • • • • • • • • • • • • •
TR-36REF-R-SS-C	Stainless solid door right-hinged
TR-36REF-L-SS-C	Stainless solid door left-hinged

# **ACCESSORIES (OPTIONAL)**

Joining kit	
• • • • • • • • • • • • • • • • • • • •	
Side panel(s)	
• • • • • • • • • • • • • • • • • • • •	
Full size anti-condensation pad	

# WARRANTY

3 year full (parts & labor)

6 year sealed system (parts & labor)

 $7{-}12~\text{year}$  (parts only - sealed system on registered products)

2001 East Terra Lane I O'Fallon, MO 63366-4434 | p 636.240.2400 | f 636.272.7546 | true-residential.com | info@true-residential.com