24" Bar Handle ADA-compliant Dishwasher

BOSCH
Invented for life

800 Series - Stainless Steel SGX78C55UC



SGX78C55UC Stainless Steel

This lower height dishwasher is ADA Compliant for ease of use.

Features & Benefits

42 dBA: dishwasher runs quietly so your kitchen conversations aren't interrupted.

Patented CrystalDry™ technology transforms moisture into heat to get dishes, including plastics, 60% drier.*

Get hands-free voice operation with Amazon Alexa or Hey Google, smart reordering of detergent tabs via the Amazon Alexa app, plus so much more —all with the Home Connect™ app on your smartphone.

3rd rack provides the perfect space for silverware and large utensils while its V shape leaves room below for taller items.

AquaStop Plus® detects leaks with a dual sensor system, and then contains them for premium protection.

dBA Drying system Third rack Rack adjustability	5 Machine Care 42 CrystalDry™ Standard RackMatic®
Special Program dBA Drying system Third rack Rack adjustability	42 CrystalDry™ Standard RackMatic®
dBA Drying system Third rack	CrystalDry™ Standard RackMatic®
Drying system Third rack Rack adjustability Tub material	Standard RackMatic®
Rack adjustability	RackMatic®
Tub material	04-1-1
	Stainless steel
Control type	Buttons
Concealed water heating element	Yes
Leak protection system	24/7 AquaStop® Plus
Water softener	Yes
Five-level wash	Yes
ChildLock	No
Home Connect [™] (Wi-Fi enabled)	Yes
Special features	InfoLight®, CrystalDry™, Favorite button
Efficiency	
Water usage per cycle	3.2 gal
Energy efficiency class	Tier 1
ENERGY STAR® certified	Yes
Total annual energy consumption	240 kWh
Total annual water consumption	557 gal

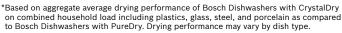
Technical Details		
Watts	1440 W	
Current	12 Amps	
Volts	120 V	
Frequency	60 Hz	
Power cord full length	67"	
Power cord install length from edge of unit when facing the door	Left – 47 1/4" Right – 47 1/4"	
Minimum water pressure	7 lb/sin	
Length inlet hose	65"	
Length outlet hose	74 3/4"	
Dimensions & Weight		
Overall appliance dimensions (HxWxD)	32 1/16" x 23 9/16" x 22 9/16"	
Required cutout size (HxWxD)	32 1/8" x 24" x 24"	
Adjustable feet	Yes	
Net weight	83 lbs	
Accessories—Optional		
Junction Box	SMZPCJB1UC	
Dishwasher Softener Salt (4.4 lbs)	SGZ9091UC	
Dishwasher Drain Hose Extension 76 3/4"	SGZ1010UC	
Accessory Kit	SMZ5000	
Anti-tarnish Silverware Cassette	SMZ5002	
Edge Protector + Power Cord Clip Install Kit	SMZEPCC1UC	



Number of place settings 15











Accessories: To purchase Bosch accessories, cleaners & parts please visit www.bosch-home.com/us/store or call 1-800-944-2904 (Mon to Fri 5 am to 6 pm PST, Sat 6 am to 3 pm PST).

Notes: All height, width and depth dimensions are shown in inches. BSH reserves the absolute and unrestricted right to change product materials and specifications, at any time, without notice. Consult the product's installation instructions for final dimensional data and other details prior to making cutout.

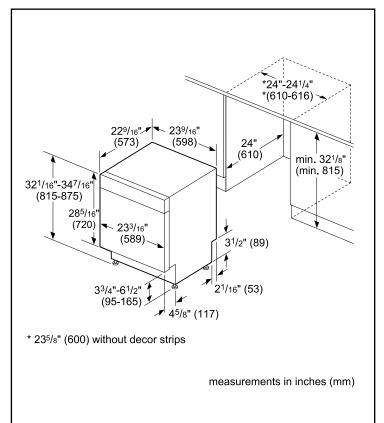
Warranties: Please see Use & Care manual or Bosch website for statement of limited warranty.

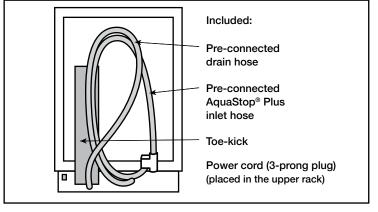
24" Bar Handle ADA-compliant Dishwasher

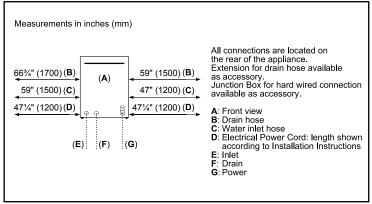


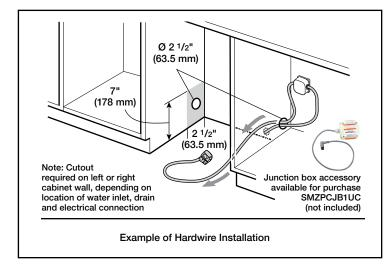
800 Series - Stainless Steel SGX78C55UC

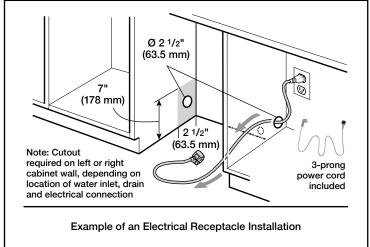
Installation Details











Accessories: To purchase Bosch accessories, cleaners & parts please visit www.bosch-home.com/us/store or call 1-800-944-2904 (Mon to Fri 5 am to 6 pm PST, Sat 6 am to 3 pm PST).

Notes: All height, width and depth dimensions are shown in inches. BSH reserves the absolute and unrestricted right to change product materials and specifications, at any time, without notice. Consult the product's installation instructions for final dimensional data and other details prior to making cutout.

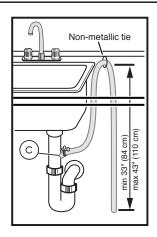
Warranties: Please see Use & Care manual or Bosch website for statement of limited warranty.

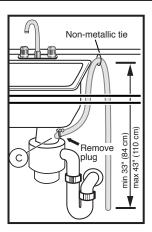
24" Bar Handle ADA-compliant Dishwasher



800 Series - Stainless Steel SGX78C55UC

Installation Details





Note: Plumbing installations will vary - refer to local codes. Drain hose included is 79" (201 cm) and can be extended to a maximum of 155 3/4" (396 cm).

Always use the approved drain hose extension kit (SGZ1010UC). $\label{eq:sgz1010UC} % \begin{subarray}{ll} \end{subarray} % \begin{subarray}{ll}$

Ensure a portion of the drain hose is raised between min. 33" (84 cm) and max. 43" (110 cm) above the cabinet floor.