**PLANNING GUIDE** 

# PLANNING GUIDE 30" COLUMN REFRIGERATOR & FREEZER SINGLE PRODUCT INSTALL

10/10/2018

FISHER & PAYKEL

## **CONTENTS**

# 30" Integrated Column Refrigerator and Freezer with Stainless Steel Door panels

Model Nos:

Right Hinge Fridge RS3084SR1 / RS3084SRK1
Right Hinge Freezer RS3084FLJ1 / RS3084FLJK1
Stainless Steel Door Panel RD3084R4D
Handle AHD3-RD84
Stainless Steel Toekick Panel AKRS30041

Left Hinge Fridge RS3084SL1 / RS3084SLK1
Left Hinge Freezer RS3084FLJ1 / RS3084FLJK1
Stainless Steel Door Panel RD3084L4D
Handle AHD3-RD84
Stainless Steel Toekick Panel AKRS30041

Handle AHD3-RD84	In	mm
Stainless Steel Toekick Panel AKRS30041	page	page
Product & Cavity Dimensions	4	17
Door Opening & Clearance Dimensions	5	18
Hinge Range of Movement	10	23
Cavity Preparation	12	25
Max Distance of Hose & Cord	15	28

## 30" Professional Integrated Column Refrigerator and Freezer with Stainless Steel Door panels

Model Nos:

Right Hinge Fridge RS3084SR1 / RS3084SRK1 Right Hinge Freezer RS3084FRJ1 / RS3084FRJK1 Stainless Steel Door Panel RD3084R4D, Professional Handle AHC-RD84 Stainless Steel Toekick Panel AKRS30041

Left Hinge Fridge RS3084SL1 / RS3084SLK1 Left Hinge Freezer RS3084FLJ1 / RS3084FLJK1 Stainless Steel Door Panel RD3084L4D,

Professional Handle AHC-RD84	in	mm
Stainless Steel Toekick Panel AKRS30041	page	page
Product & Cavity Dimensions	6	19
Door Opening & Clearance Dimensions	7	20
Hinge Range of Movement	10	23
Cavity Preparation	12	25 ——
Max Distance of Hose & Cord	15	28

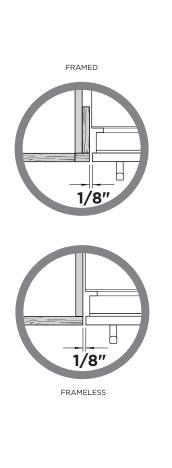
# **30"** Integrated Column Refrigerator and Freezer for Custom Door panels

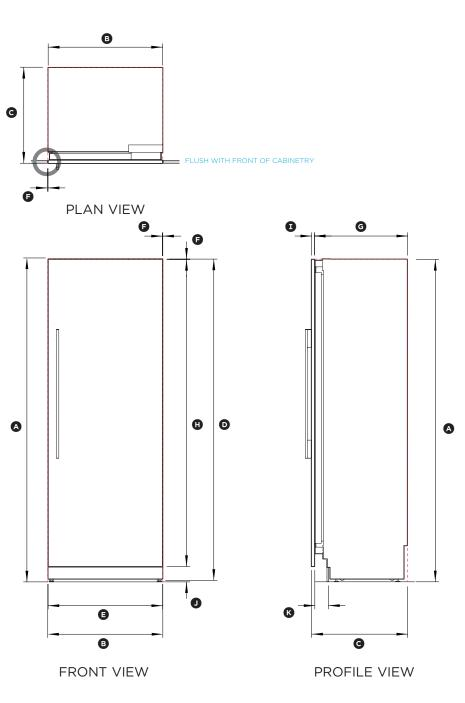
Model Nos:

Right Hinge Fridge RS3084SR1 / RS3084SRK1 Right Hinge Freezer RS3084FRJ1 / RS3084FRJK1

Left Hinge Fridge RS3084SR1 / RS3084SRK1 Left Hinge Freezer RS3084FLJ1 / RS3084FLJK1

	in	mm
	page	page
Product & Cavity Dimensions	8	21
Door Opening & Clearance Dimensions	9	22
Hinge Range of Movement	10	23
Custom Panel Dimensions	11	24
Cavity Preparation	12	25
Custom Panel Preparation	14	27
Max Distance of Hose & Cord	15	28

Note: This guide shows specifications for right hinge models. For left hinge models, door related specifications are mirrored. 



# PRODUCT & CAVITY DIMENSIONS 30" Integrated Column Fridge / Freezer

Model nos:

RS3084SR1 / RS3084SRK1 / RS3084FRJ1 / RS3084FRJK1 with Stainless Steel Door Panel RD3084R4D, Handle AHD3-RD84 and Stainless Steel Toekick Panel AKRS30041

NOTE: Left hand hinge model is a mirrored version of image shown.

RS3084SL1 / RS3084SLK1 / RS3084FLJ1 / RS3084FLJK1 with Stainless Steel Door Panel RD3084L4D, Handle AHD3-RD84 and Stainless Steel Toekick Panel AKRS30041

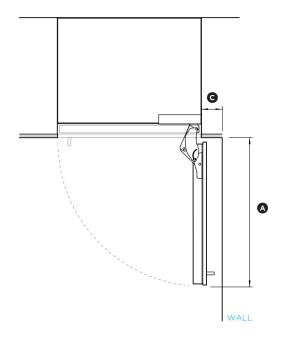
Cavity Dimensions	ir
Overall height of cavity	84'
Overall width of cavity	30'
© Minimum overall depth of cavity	25'
Product Dimensions	ir
Overall height of product	84'

Overall height of product	84"
© Overall width of product	29 3/4"
© Minimum cabinetry gap clearance from edge of door panel	1/8"
Overall depth of product (excl. door front panel)	24"
Height of door front panel	79 7/8"
① Depth of door front panel (excludes handles)	3/4"
① Height of toekick*	4"
® Depth of toekick (excl. door front and toekick panels)	2 11/16"- 4"

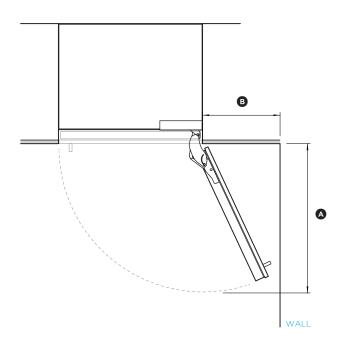
<sup>\*</sup>Standard toe kick height is 4" with the optional stainless door panel.

#### INDICATES CAVITY CLEARANCES -----

DATE: 10.10.2018







115° DOOR OPENING [FULL ROTATION]

# DOOR OPENING CLEARANCE DIMENSIONS 30" Integrated Column Fridge / Freezer

Model nos

RS3084SR1 / RS3084SRK1 / RS3084FRJ1 / RS3084FRJK1 with Stainless Steel Door panel RD3084R4D and Handle AHD3-RD84

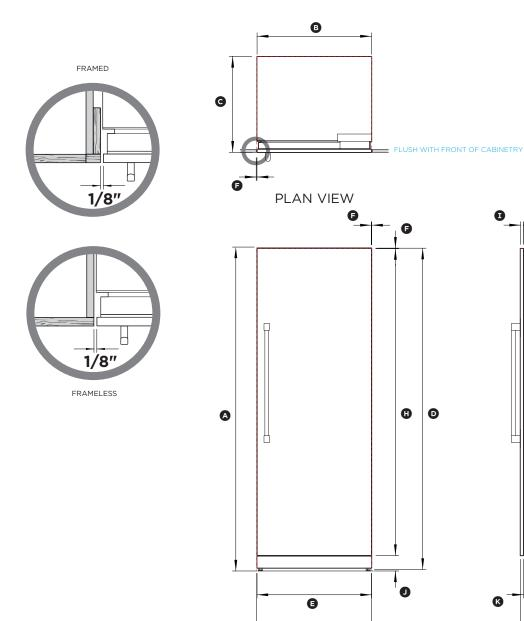
NOTE: Left hand hinge model is a mirrored version of image shown

RS3084SL1 / RS3084SLK1 / RS3084FLJ1 / RS3084FLJK1 with Stainless Steel Door panel RD3084L4D and Handle AHD3-RD84

Door Opening & Clearance Dimensions	in
Depth of door (90° open) measured from front of door	32"
Minimum door clearance to adjacent wall* (115° - full internal access)	16 1/2"
© Minimum door clearance to adjacent wall* (90° - reduced internal access)	4 5/16"

<sup>\*</sup> Measured from front cabinetry edge.

#### DATE: 10.10.2018



**B** 

FRONT VIEW

# FISHER & PAYKEL

# PRODUCT & CAVITY DIMENSIONS 30" Professional Integrated Column Fridge / Freezer

Model nos:

G

**PROFILE VIEW** 

A

RS3084SR1 / RS3084SRK1 / RS3084FRJ1 / RS3084FRJK1 with Stainless Steel Door panel RD3084R4D, Handle AHC-RD84 and Stainless Steel Toekick Panel AKRS30041

NOTE: Left hand hinge model is a mirrored version of image

RS3084SL1 / RS3084SLK1 / RS3084FLJ1 / RS3084FLJK1 with Stainless Steel Door panel RD3084L4D, Handle AHC-RD84 and Stainless Steel Toekick Panel AKRS30041

in
84"
30"
25"
in
84"
29 3/4"
1/8"
24"
79 7/8"

3/4"

4" 2 11/16"- 4"

#### INDICATES CAVITY CLEARANCES -----

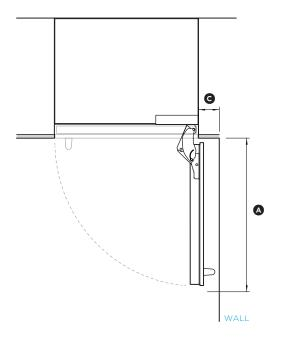
Depth of door front panel (excludes handles)

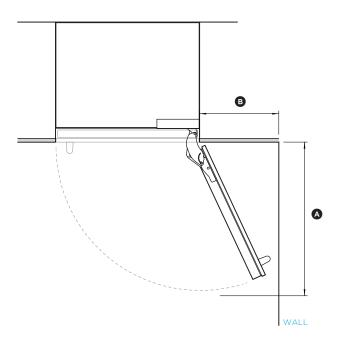
® Depth of toekick (excl. door front and toekick panels)

J Height of toekick\*

DATE: 10.10.2018

<sup>\*</sup>Standard toe kick height is 4" with the optional stainless door panel.





90° DOOR OPENING

115° DOOR OPENING [FULL ROTATION]

# DOOR OPENING CLEARANCE DIMENSIONS 30" Professional Integrated Column Fridge / Freezer

Model nos

RS3084SR1 / RS3084SRK1 / RS3084FRJ1 / RS3084FRJK1 with Stainless Steel Door panel RD3084R4D and Handle AHC-RD84

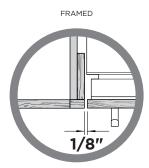
NOTE: Left hand hinge model is a mirrored version of image shown

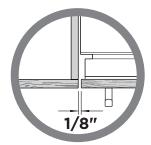
RS3084SL1 / RS3084SLK1 / RS3084FLJ1 / RS3084FLJK1 with Stainless Steel Door panel RD3084L4D and Handle AHC-RD84

Door Opening & Clearance Dimensions	in
Depth of door (90° open) measured from front of door	32"
Minimum door clearance to adjacent wall* (115° - full internal access)	16 1/2"
© Minimum door clearance to adjacent wall* (90° - reduced internal access)	4 5/16"

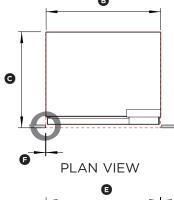
<sup>\*</sup> Measured from front cabinetry edge.

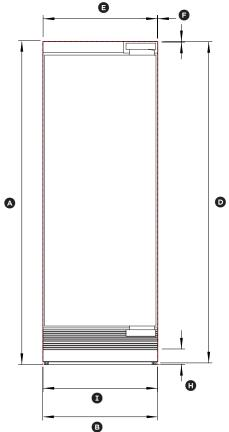
#### DATE: 10.10.2018



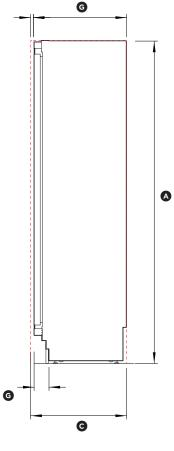


FRAMELESS









**PROFILE VIEW** 

# FISHER & PAYKEL

# PRODUCT & CAVITY DIMENSIONS 30" Integrated Column Fridge / Freezer

Model no

## RS3084SR1 / RS3084SRK1 / RS3084FRJ1 / RS3084FRJK1

NOTE: Left hand hinge model is a mirrored version of image

shown

## RS3084SL1 / RS3084SLK1 / RS3084FLJ1 / RS3084FLJK1

Cavity Dimensions	in
Overall height of cavity	84"
Overall width of cavity	30"
© Minimum overall depth of cavity*	25"

Total front panel width with required gaps at sides = 84" (Refer custom panel dimensions – panel width + 2 x  $(\bar{F})$  cabinetry gaps).

<sup>\*</sup> Assumes a door panel thickness of 3/4".

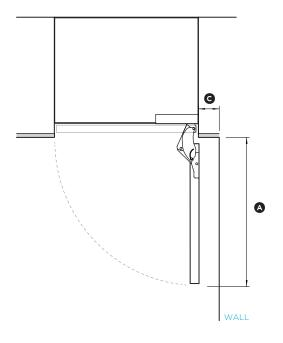
Product Dimensions	in
Overall height of product	84"
© Overall width of product	29 3/4"
© Minimum cabinetry gap clearance from edge of custom panels**	1/8"
Overall depth of product (excl. door front panel)	24"
Height of toekick**	2" - 6"
Width of toekick**	29 7/8"
Depth of toekick** (excl. door front and toekick panels)	2 11/16"- 4"

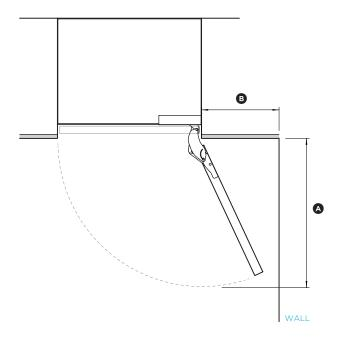
\*\* For custom panel dimensions refer to page 11.

Door panel and custom toekick panel to be manufactured and fitted by cabinetmaker. Door panel thickness min 5/8" – max 1".

#### INDICATES CAVITY CLEARANCES -----

DATE: 10.10.2018





90° DOOR OPENING

115° DOOR OPENING [FULL ROTATION]

# DOOR OPENING CLEARANCE DIMENSIONS 30" Integrated Column Fridge / Freezer

Model nos

## RS3084SR1 / RS3084SRK1 / RS3084FRJ1 / RS3084FRJK1

NOTE: Left hand hinge model is a mirrored version of image

shown

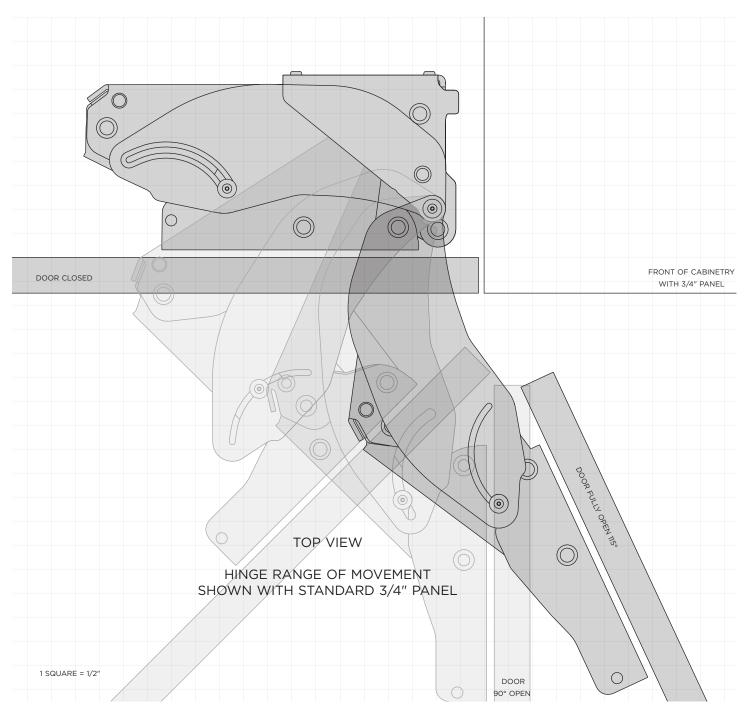
## RS3084SL1 / RS3084SLK1 / RS3084FLJ1 / RS3084FLJK1

Door Opening & Clearance Dimensions	in
Depth of door (90° open) measured from front of door	32"
Minimum door clearance** to adjacent wall* (115° - full internal access)	16 1/2"
© Minimum door clearance** to adjacent wall* (90° - reduced internal access)*	4 5/16"

<sup>\*</sup> Does not include the custom door panels or handles to be manufactured and fitted by cabinetmaker.

#### DATE: 10.10.2018

<sup>\*\*</sup> Measured from front cabinetry edge.



CUSTOM PANEL PREPARATION - HINGE 30" Integrated Column Fridge / Freezer

Model nos:

RS3084SR1 / RS3084SRK1 / RS3084FRJ1 / RS3084FRJK1

NOTE: Left hand hinge model is a mirrored version of image

shown

RS3084SL1 / RS3084SLK1 / RS3084FLJ1 / RS3084FLJK1

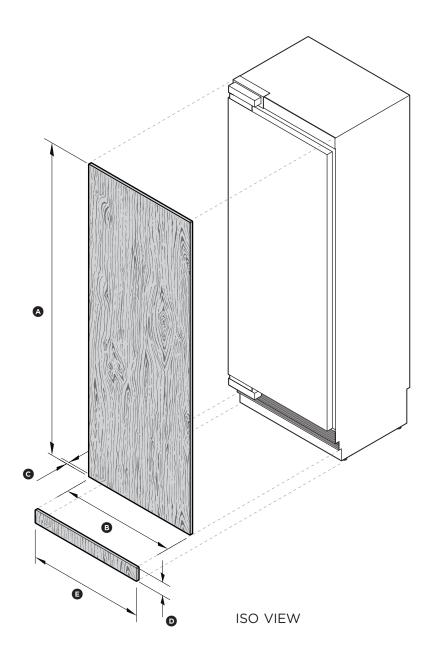
## Dwg & Dxf Files

Dwg and Dxf files of the panel preparation are available within the download folder for this product and can be found on

http://thekitchentools.fisherpaykel.com

Door Hinge - Hettich K05

DATE: 10.10.2018



# CUSTOM PANEL DIMENSIONS 30" Integrated Column Fridge / Freezer

Model nos:

## RS3084SL1 / RS3084SLK1 / RS3084FLJ1 / RS3084FLJK1

NOTE: Right hand hinge model is a mirrored version of image

#### RS3084SR1 / RS3084SRK1 / RS3084FRJ1 / RS3084FRJK1

Custom Panel Dimensions*	in
Height of door panel	77 7/8" - 81 7/8"
Width of door panel - single install     Width of door panel - dual install	29 3/4" 29 13/16"
Maximum depth of custom panel	min 5/8" max 1"
Height of toekick panel**	2" - 6"
© Width of toekick panel	29 7/8"
Maximum weight of door panel***	66lb

<sup>\*</sup> Custom door panels, toekick and handles to be manufactured / fitted by cabinetmaker.

## DATE: 10.10.2018

<sup>\*\*</sup> The bottom grille can be reduced to allow for a higher toekick. Adjust the height of the door panel accordingly.

<sup>\*\*\*</sup> Includes weight of handle.

# ALTERNATIVE AREA ABOVE CAVITY FOR ELEC CONNECTION FRAMELESS FINISHED RETURN **CAVITY SIDES & TOP** Electrical # Plumbing Electrical Plumbing SUPPLY AREA 0 G 8 8 ISO VIEW OF CAVITY

# FISHER & PAYKEL

# CAVITY PREPARATION - FRAMELESS 30" Integrated Column Fridge / Freezer

Model nos:

RS3084SR1 / RS3084SRK1 / RS3084FRJ1 / RS3084FRJK1

NOTE: Left hand hinge model is a mirrored version of image

shown.

RS3084SL1 / RS3084SLK1 / RS3084FLJ1 / RS3084FLJK1

#### IMPORTANT!

For ease of installation, ensure cavity has consistent dimensions top to bottom and left to right.

Minimum Cavity Dimension	ons	i
Overall height of cavity	,	84
Overall width of cavity		30
© Overall depth of cavity		25
Minimum required finished	l return	4
Electrical / Plumbing Sup	ply Dimensions	i
Overall height of supplements	y area	9
© Overall depth of supply	y area	1
Width of notch in supp	oly area (both sides)	1/2
Height of sides of supplements	oly area (both sides)	5
Specifications		
Electrical		
Supply	1	15 VAC, 60 H
Service		10 amp circui
Plumbing		
Supply	1/4" (6mm) comp. stainless steel	braided hose with adapto
Pressure	min 22 psi (150 kPa max 120 psi (827 kPa) @ 68°F (20°C	

NOTE: Electrical connection can be located an adjacent cabinet to either side of the fridge or above the fridge cavity.

#### DATE: 10.10.2018

# ALTERNATIVE AREA ABOVE CAVITY FOR ELEC CONNECTION FRAMED FINISHED RETURN **CAVITY SIDES & TOP** Electrical Plumbing p Electrical Plumbing SUPPLY AREA 0 G 8 ISO VIEW OF CAVITY

# FISHER & PAYKEL

# CAVITY PREPARATION - FRAMED 30" Integrated Column Fridge / Freezer

Model nos:

RS3084SR1 / RS3084SRK1 / RS3084FRJ1 / RS3084FRJK1

NOTE: Left hand hinge model is a mirrored version of image

shown

RS3084SL1 / RS3084SLK1 / RS3084FLJ1 / RS3084FLJK1

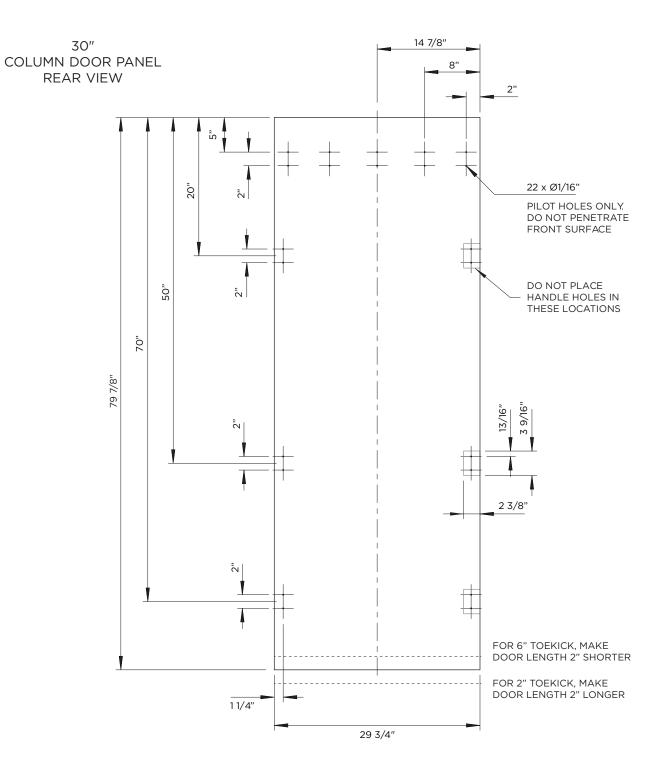
#### IMPORTANT!

For ease of installation, ensure cavity has consistent dimensions top to bottom and left to right.

Minimum Cavity Dimens	ions	i
Overall height of cavit	ty	84
Overall width of cavity	у	30
© Overall depth of cavit	у	25
Minimum required finishe	ed return	4
Electrical / Plumbing Su	pply Dimensions	
Overall height of supp	oly area	9
© Overall depth of supp	ly area	
Width of notch in sup	ply area (both sides)	1/2
Height of sides of sup	pply area (both sides)	5
Specifications		
Electrical		
Supply		15 VAC, 60 H
Service		10 amp circui
Plumbing		
Supply	1/4" (6mm) comp. stainless stee	l braided hose with adapto
Pressure	min 22 max 120 psi (827 kPa) (	2 psi (150 kPa @ 68°F (20°C

NOTE: Electrical connection can be located an adjacent cabinet to either side of the fridge or above the fridge cavity.

#### DATE: 10.10.2018



# CUSTOM PANEL PREPARATION 30" Integrated Column Fridge / Freezer

Model nos:

RS3084SR1 / RS3084SRK1 / RS3084FRJ1 / RS3084FRJK1

NOTE: Left hand hinge model is a mirrored version of image

shown.

RS3084SL1 / RS3084SLK1 / RS3084FLJ1 / RS3084FLJK1

#### **Custom Panel Preparation**

Dimensions are shown in inches.

Dimensions apply for the preparation and installation of custom panels

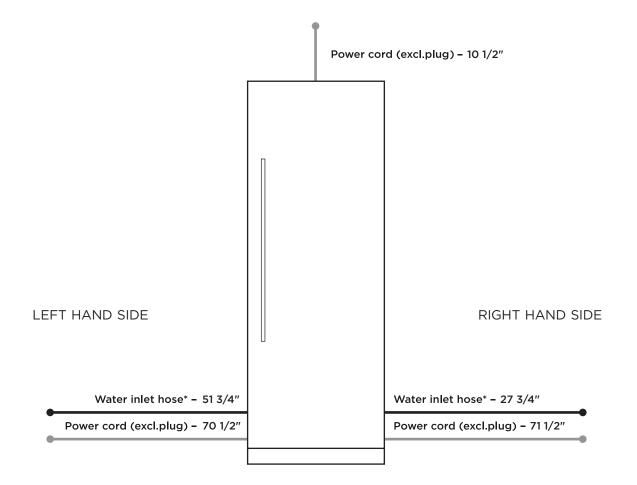
#### Handles

Ensure handle screw heads are countersunk into back of panel to avoid interfering with hanging bracket, and clear of side brackets as indicated.

#### Dwg & Dxf Files

Dwg and Dxf files of the panel preparation are available within the download folder for this product and can be found on http://thekitchentools.fisherpaykel.com

#### DATE: 10.10.2018



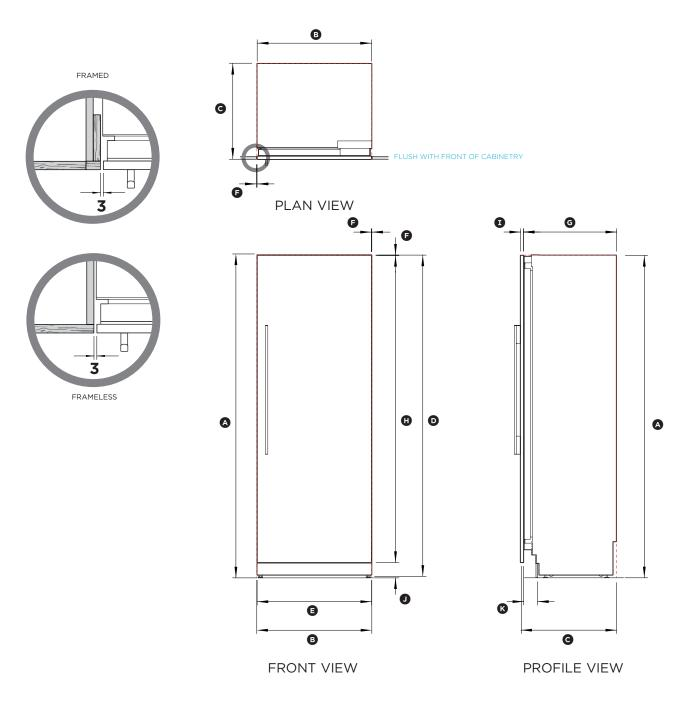
# POWER AND WATER CONNECTIONS 30" Integrated Column Fridge / Freezer

Model nos:

RS3084SR1 / RS3084SRK1 / RS3084FRJ1 / RS3084FRJK1 RS3084SL1 / RS3084SLK1 / RS3084FLJ1 / RS3084FLJK1

\* Water inlets apply to freezers only

## DATE: 10.10.2018



# PRODUCT & CAVITY DIMENSIONS 30" Integrated Column Fridge / Freezer

Model nos:

RS3084SR1 / RS3084SRK1 / RS3084FRJ1 / RS3084FRJK1 with Stainless Steel Door panel RD3084R4D, Handle AHD3-RD84 and Stainless Steel Toekick Panel AKRS30041 NOTE: Left hand hinge model is a mirrored version of image

RS3084SL1 / RS3084SLK1 / RS3084FLJ1 / RS3084FLJK1 with Stainless Steel Door panel RD3084L4D, Handle AHD3-RD84 and Stainless Steel Toekick Panel AKRS30041

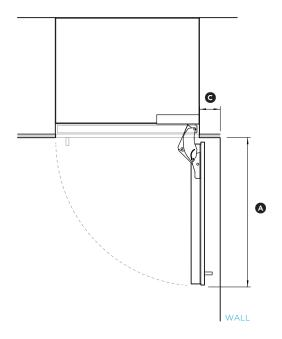
Cavity Dimensions	mm
Overall height of cavity	2134
Overall width of cavity	762
Minimum overall depth of cavity	635

Product Dimensions	mm
Overall height of product	2134
© Overall width of product	756
F Minimum cabinetry gap clearance from edge of door panel	3
© Overall depth of product (excl. door front panel)	610
Height of door front panel	2029
① Depth of door front panel (excludes handles)	19
Height of toekick*	102
© Depth of toekick (excl. door front and toekick panels)	68 - 101

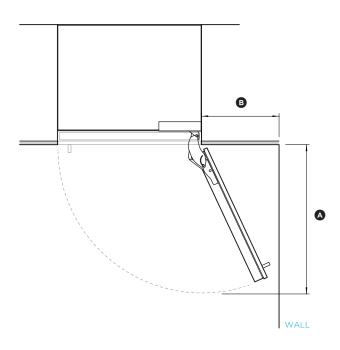
<sup>\*</sup>Standard toe kick height is 102mm with the optional stainless door panel.

#### INDICATES CAVITY CLEARANCES -----

DATE: 10.10.2018







115° DOOR OPENING [FULL ROTATION]

# DOOR OPENING CLEARANCE DIMENSIONS 30" Integrated Column Fridge / Freezer

Model nos

RS3084SR1 / RS3084SRK1 / RS3084FRJ1 / RS3084FRJK1 with Stainless Steel Door panel RD3084R4D and Handle AHD3-RD84

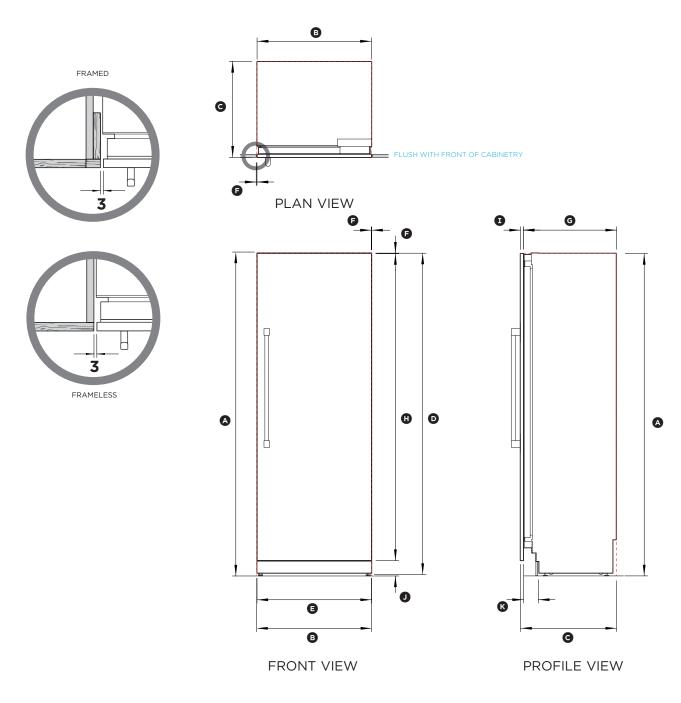
NOTE: Left hand hinge model is a mirrored version of image shown

RS3084SL1 / RS3084SLK1 / RS3084FLJ1 / RS3084FLJK1 with Stainless Steel Door panel RD3084L4D and Handle AHD3-RD84

Door Opening & Clearance Dimensions	mm
Depth of door (90° open) measured from front of door	813
Minimum door clearance to adjacent wall* (115° - full internal access)	419
© Minimum door clearance to adjacent wall* (90° - reduced internal access)	110

\* Measured from front cabinetry edge.

#### DATE: 10.10.2018



# PRODUCT & CAVITY DIMENSIONS 30" Professional Integrated Column Fridge / Freezer

Model nos:

RS3084SR1 / RS3084SRK1 / RS3084FRJ1 / RS3084FRJK1 with Stainless Steel Door panel RD3084R4D, Handle AHC-RD84 and Stainless Steel Toekick Panel AKRS30041

NOTE: Left hand hinge model is a mirrored version of image

RS3084SL1 / RS3084SLK1 / RS3084FLJ1 / RS3084FLJK1 with Stainless Steel Door panel RD3084L4D, Handle AHC-RD84 and Stainless Steel Toekick Panel AKRS30041

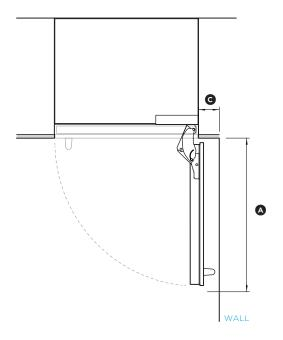
Cavity Dimensions	mm
Overall height of cavity	2134
Overall width of cavity	762
© Minimum overall depth of cavity	635

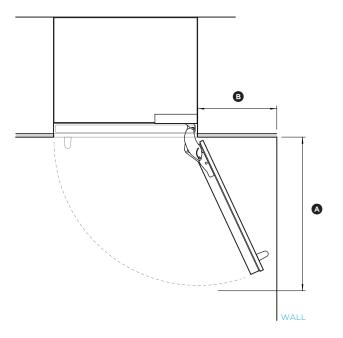
Product Dimensions	mm
Overall height of product	2134
Overall width of product	756
Minimum cabinetry gap clearance from edge of door panel	3
Overall depth of product (excl. door front panel)	610
Height of door front panel	2029
Depth of door front panel (excludes handles)	19
Height of toekick*	102
Depth of toekick (excl. door front and toekick panels)	68 - 101

 $<sup>^{*}</sup>$ Standard toe kick height is 102mm with the optional stainless door panel.

#### INDICATES CAVITY CLEARANCES -----

DATE: 10.10.2018





90° DOOR OPENING

115° DOOR OPENING [FULL ROTATION]

# DOOR OPENING CLEARANCE DIMENSIONS 30" Professional Integrated Column Fridge / Freezer

Model nos

RS3084SR1 / RS3084SRK1 / RS3084FRJ1 / RS3084FRJK1 with Stainless Steel Door panel RD3084R4D and Handle AHC-RD84

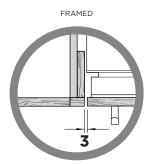
NOTE: Left hand hinge model is a mirrored version of image shown

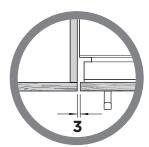
RS3084SL1 / RS3084SLK1 / RS3084FLJ1 / RS3084FLJK1 with Stainless Steel Door panel RD3084L4D and Handle AHC-RD84

Door Opening & Clearance Dimensions	mm
Depth of door (90° open) measured from front of door	813
Minimum door clearance to adjacent wall* (115° - full internal access)	419
© Minimum door clearance to adjacent wall* (90° - reduced internal access)	110

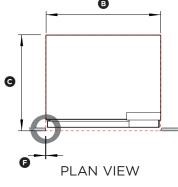
<sup>\*</sup> Measured from front cabinetry edge.

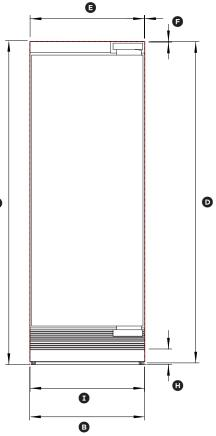
#### DATE: 10.10.2018



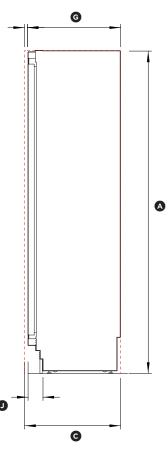


FRAMELESS









PROFILE VIEW

# PRODUCT & CAVITY DIMENSIONS 30" Integrated Column Fridge / Freezer

Model nos

## RS3084SR1 / RS3084SRK1 / RS3084FRJ1/ RS3084FRJK1

NOTE: Left hand hinge model is a mirrored version of image

shown.

## RS3084SL1 / RS3084SLK1 / RS3084FLJ1 / RS3084FLJK1

Cavity Dimensions	mm
Overall height of cavity	2134
Overall width of cavity	762
© Minimum overall depth of cavity*	635

Total front panel width with required gaps at sides = 762mm (Refer custom panel dimensions – panel width + 2 x  $(\bar{F})$  cabinetry gaps).

<sup>\*</sup> Assumes a door panel thickness of 19mm.

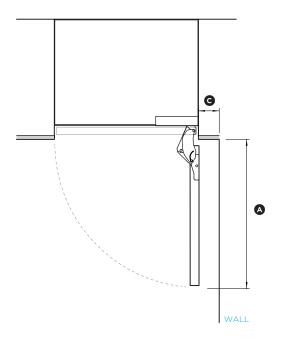
Product Dimensions	mm
Overall height of product	2134
Overall width of product	756
Minimum cabinetry gap clearance from edge of custom panels**	3
Overall depth of product (excl. door front panel)	610
Height of toekick**	50 - 152
① Width of toekick**	759
Depth of toekick** (excl. door front and toekick panels)	68 - 101

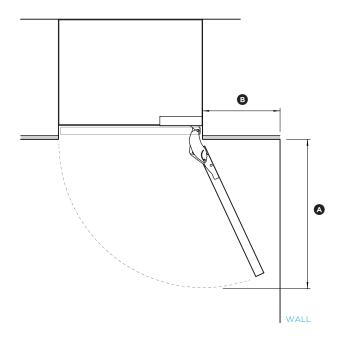
\*\* For custom panel dimensions refer to page 24.

Door panel and custom toekick panel to be manufactured and fitted by cabinetmaker. Door panel thickness min 16mm - max 25mm

#### INDICATES CAVITY CLEARANCES -----

#### DATE: 10.10.2018





90° DOOR OPENING

115° DOOR OPENING [FULL ROTATION]

# DOOR OPENING CLEARANCE DIMENSIONS 30" Integrated Column Fridge / Freezer

Model nos

## RS3084SR1 / RS3084SRK1 / RS3084FRJ1/ RS3084FRJK1

NOTE: Left hand hinge model is a mirrored version of image

shown

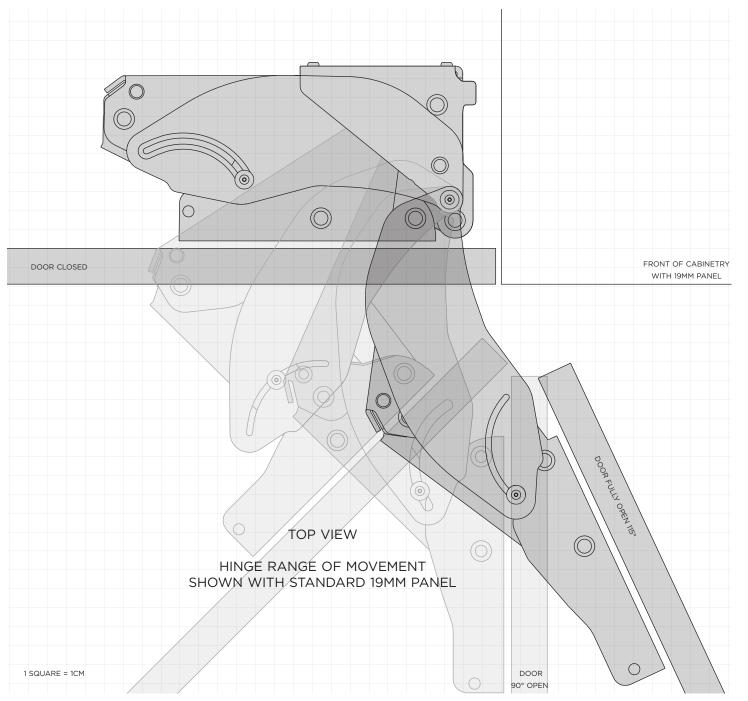
## RS3084SL1 / RS3084SLK1 / RS3084FLJ1 / RS3084FLJK1

mm
813
419
110

<sup>\*</sup> Does not include the custom door panels or handles to be manufactured and fitted by cabinetmaker.

#### DATE: 10.10.2018

<sup>\*\*</sup> Measured from front cabinetry edge.



CUSTOM PANEL PREPARATION - HINGE 30" Integrated Column Fridge / Freezer

Model nos:

RS3084SR1 / RS3084SRK1 / RS3084FRJ1 / RS3084FRJK1

NOTE: Left hand hinge model is a mirrored version of image

shown.

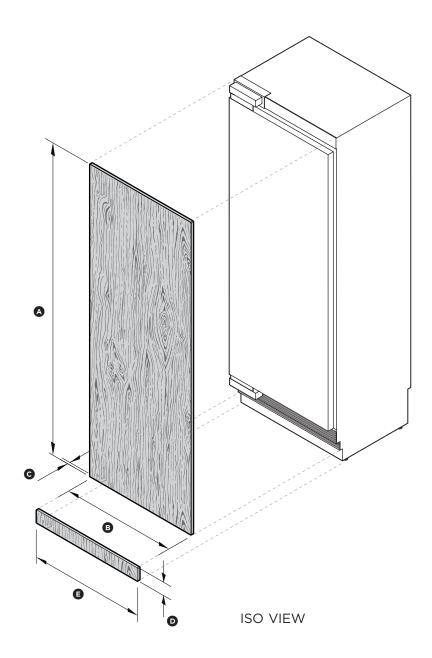
RS3084SL1 / RS3084SLK1 / RS3084FLJ1 / RS3084FLJK1

#### Dwg & Dxf Files

Dwg and Dxf files of the panel preparation are available within the download folder for this product and can be found on http://thekitchentools.fisherpaykel.com

Door Hinge - Hettich K05

#### DATE: 10.10.2018



# CUSTOM PANEL DIMENSIONS 30" Integrated Column Fridge / Freezer

Model nos:

## RS3084SL1 / RS3084SLK1 / RS3084FLJ1 / RS3084FLJK1

NOTE: Right hand hinge model is a mirrored version of image

#### RS3084SR1 / RS3084SRK1 / RS3084FRJ1 / RS3084FRJK1

Custom Panel Dimensions*	mm
Height of door panel	1978 - 2080
Width of door panel - single install     Width of door panel - dual install	756 757.5
Maximum depth of custom panel	min 16 max 25
Height of toekick panel**	50 - 152
© Width of toekick panel	762
Maximum weight of door panel***	30kg

<sup>\*</sup> Custom door panels, toekick and handles to be manufactured / fitted by cabinetmaker.

## DATE: 10.10.2018

<sup>\*\*</sup> The bottom grille can be reduced to allow for a higher toekick. Adjust the height of the door panel accordingly.

<sup>\*\*\*</sup> Includes weight of handle.

# ALTERNATIVE AREA ABOVE CAVITY FOR ELEC CONNECTION FRAMELESS FINISHED RETURN **CAVITY SIDES & TOP** 102 Electrical # Plumbing Electrical Plumbing SUPPLY AREA 0 G **B** 8 ISO VIEW OF CAVITY

# FISHER & PAYKEL

# CAVITY PREPARATION - FRAMELESS 30" Integrated Column Fridge / Freezer

Model nos:

RS3084SR1 / RS3084SRK1 / RS3084FRJ1 / RS3084FRJK1

NOTE: Left hand hinge model is a mirrored version of image

shown.

RS3084SL1 / RS3084SLK1 / RS3084FLJ1 / RS3084FLJK1

#### IMPORTANT!

For ease of installation, ensure cavity has consistent dimensions top to bottom and left to right.

Minimum Cavity Dimensions		mm
Overall height of cavity		2134
Overall width of cavity		762
© Overall depth of cavity		635
Minimum required finished return		102
Electrical / Plumbing Sup	oly Dimensions	
Overall height of supply area		229
© Overall depth of supply area		25
Width of notch in supply area (both sides)		13
Height of sides of supp	ly area (both sides)	127
Specifications		
Electrical		
Supply	115 VAC, 60 Hz	
Service	10 amp circuit	
Plumbing		
Supply	1/4" (6mm) comp. stainless steel braided hose with adaptor	
Pressure	min 150 kPa (22 psi) max 827 kPa (120 psi) @ 20°C (68°F)	

NOTE: Electrical connection can be located an adjacent cabinet to either side of the fridge or above the fridge cavity

#### DATE: 10.10.2018

# ALTERNATIVE AREA ABOVE CAVITY FOR ELEC CONNECTION FRAMED FINISHED RETURN **CAVITY SIDES & TOP** A Electrical a Plumbing p Electrical Plumbing SUPPLY AREA 0 G 8 ISO VIEW OF CAVITY

# FISHER & PAYKEL

## **CAVITY PREPARATION - FRAMED** 30" Integrated Column Fridge / Freezer

Model nos:

RS3084SR1 / RS3084SRK1 / RS3084FRJ1 / RS3084FRJK1

NOTE: Left hand hinge model is a mirrored version of image

RS3084SL1 / RS3084SLK1 / RS3084FLJ1/ RS3084FLJK1

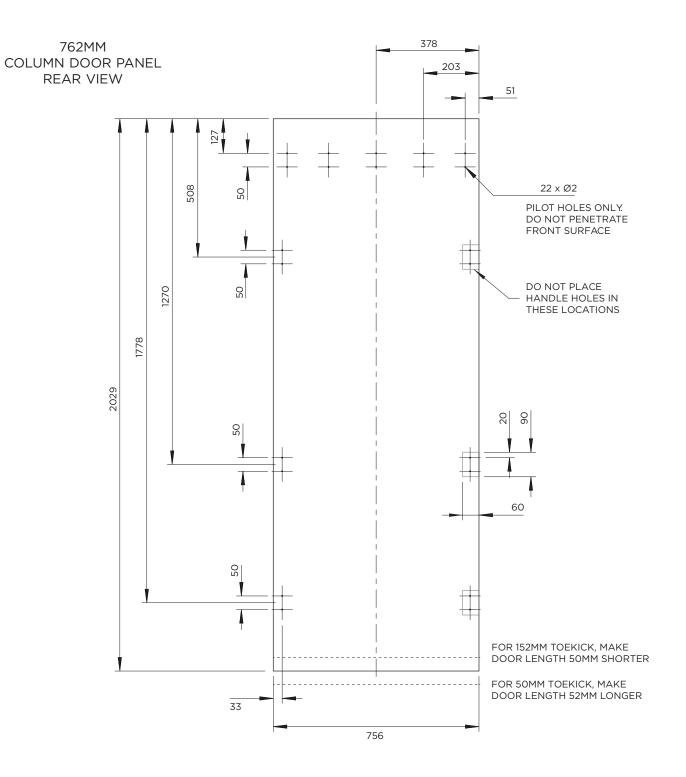
#### IMPORTANT!

For ease of installation, ensure cavity has consistent dimensions top to bottom and left to right.

Minimum Cavity Dimensions		mm
Overall height of cavity		2134
Overall width of cavity		762
© Overall depth of cavity		635
Minimum required finished return		102
Electrical / Plumbing Supp	oly Dimensions	
Overall height of supply area		229
© Overall depth of supply area		25
Width of notch in supply area (both sides)		13
Height of sides of supply area (both sides)		127
Specifications		
Electrical		
Supply	115 VAC, 60 Hz	
Service	10 amp circuit	
Plumbing		
Supply	1/4" (6mm) comp. stainless steel braided hose with adaptor	
Pressure	min 150 kPa (22 psi) max 827 kPa (120 psi) @ 20°C (68°F)	

NOTE: Electrical connection can be located an adjacent cabinet to either side of the fridge or above the fridge cavity.

#### DATE: 10.10.2018



# CUSTOM PANEL PREPARATION 30" Integrated Column Fridge / Freezer

Andel nos

RS3084SR1 / RS3084SRK1 / RS3084FRJ1 / RS3084FRJK1

NOTE: Left hand hinge model is a mirrored version of image

shown

RS3084SL1 / RS3084SLK1 / RS3084FLJ1 / RS3084FLJK1

#### **Custom Panel Preparation**

Dimensions are shown in millimetres (mm).

Dimensions apply for the preparation and installation of custom panels

#### Handles

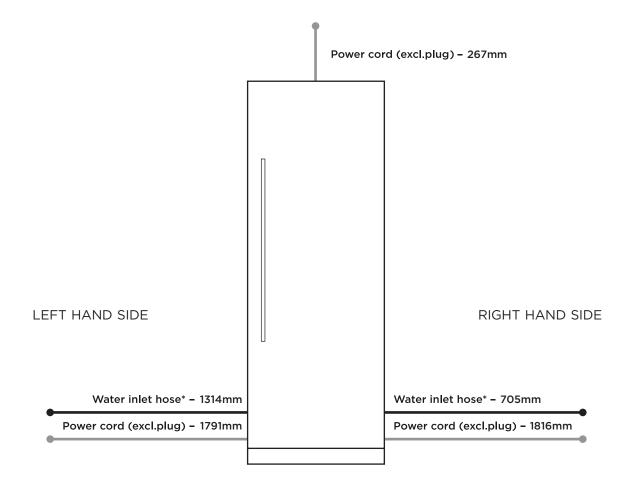
Ensure handle screw heads are countersunk into back of panel to avoid interfering with hanging bracket, and clear of side brackets as indicated.

#### Dwg & Dxf Files

Dwg and Dxf files of the panel preparation are available within the download folder for this product and can be found on

http://thekitchentools.fisherpaykel.com

#### DATE: 10.10.2018



# POWER AND WATER CONNECTIONS 30" Integrated Column Fridge / Freezer

Model nos:

RS3084SR1 / RS3084SRK1 / RS3084FRJ1 / RS3084FRJK1 RS3084SL1 / RS3084SLK1 / RS3084FLJ1 / RS3084FLJK1

\* Water inlets apply to freezers only

## DATE: 10.10.2018