FISHER & PAYKEL

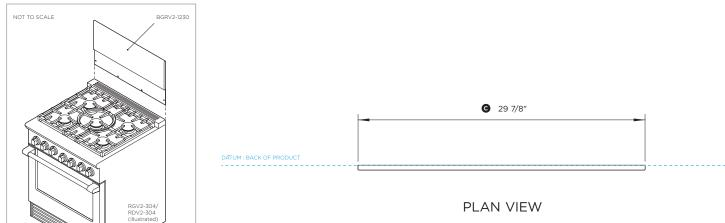
DATA SHEET 30" Professional Range Backguard

Model no:

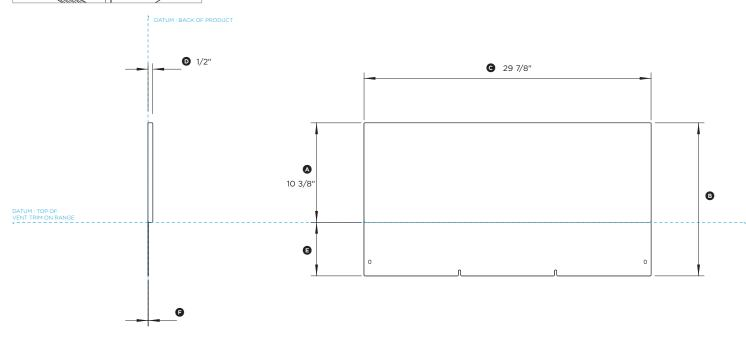
BGRV2-1230

(refer page 2 for metric measurements)

in
10 3/8"
15 15/16"
29 7/8"
1/2"
5 9/16"
1/16"



PLAN VIEW



PROFILE VIEW FRONT VIEW

INDICATES PRODUCT DATUM ------

DATE: 24.04.2018

IMPORTANT: Throughout this guide, dimensions may vary by ±2mm (1/16"). Read the installation guide for detailed information on installing the product. For full installation instructions and specifications visit fisherpaykel.com

FISHER & PAYKEL

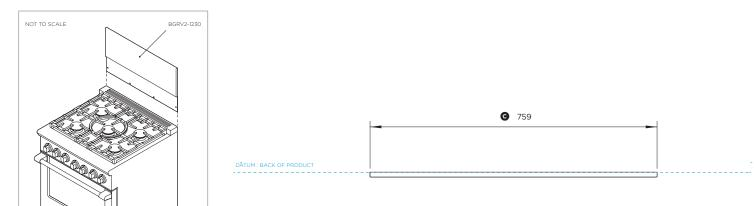
DATA SHEET 30" Professional Range Backguard

Model no:

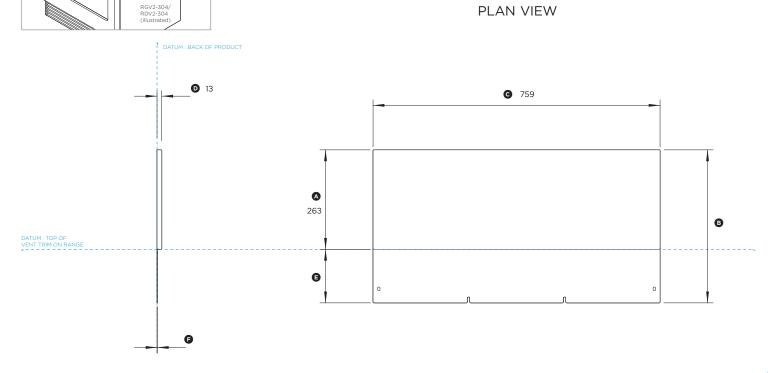
BGRV2-1230

(refer page 1 for imperial measurements)

mm
263
405
759
13
142
1



PLAN VIEW



PROFILE VIEW FRONT VIEW

400

INDICATES PRODUCT DATUM -----

DATE: 24.04.2018

IMPORTANT: Throughout this guide, dimensions may vary by ±2mm (1/16"). Read the installation guide for detailed information on installing the product. For full installation instructions and specifications visit fisherpaykel.com