

Gas Ranges Product Dimensions

RGU-48, RGU-36, RGU-30 RGV-48, RGV-36, RGV-30

RGU-48, RGV48



RGU-36, RGV-36

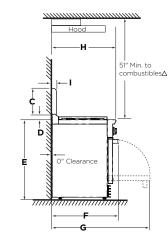


RGU-30, RGV-30



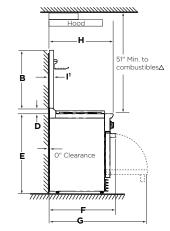
Standard Installation:

using the appropriate range mount Standard backguard model: BGRU2-1548, BGRU2-1536, BGRU2-1530



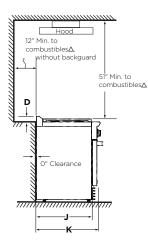
 Δ As defined in the "National Fuel Gas Code" (ANSI Z223.1, latest edition). The horizontal surfaces of the cooktop trim must not be below countertop level.

Full Backguard Installation: using the appropriate wall mount Full backguard model: BGRU-3048, BGRU-3036, or BGRU-3030



Island Installation:

using the integral island trim only



Important! If using the island trim only, a 12" clearance is required between the back of the range and a combustible surface (above the cooking surface). If the clearance is less than 12", the back wall must be non-combustible and made of heat-resistant material.

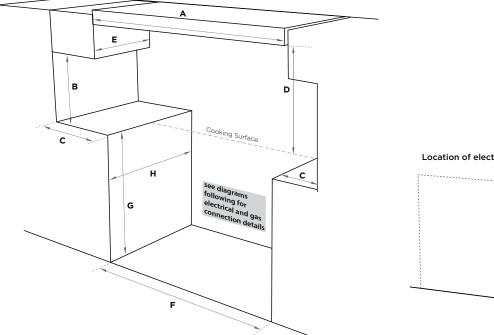
Product Dimensions (inches)

		RGU-48 RGV-48	RGU-36 RGV-36	RGU-30 RGV-30
A	Width of product	47 - 1/8"	35 - %"	29 - 7/8"
в	Height of full backguard	26 - ½″	26 - ½″	26 - ½″
с	Height of standard backguard	11 - 13/32″	11 - 13/32″	11 - 13⁄32″
D	Height of integral island trim	3 - ½"	3 - ½″	3 - ½"
E	Height of product (from floor to cooktop trim, excluding grates and island trim)	min. 35 - ¾" max. 36 - ¾"	min. 35 - ¾" max. 36 - ¾"	min. 35 - ¾" max. 36 - ¾"
F	Maximum depth from wall to front of product (including handle)	30 - 1⁄4"	30 - 1/4"	30 - 1/4"
G	Maximum depth from wall to front of product with door open	46 - 11/6″	46 - 11/16″	46 - 11/16″
н	Maximum depth from wall to front of product (excl. handle and knobs)	29"	29″	29″
I	Depth of standard backguard	13/16″	¹³ ⁄ ₁₆ ″	¹³ ⁄16″
I1	Depth of full backguard	1 - 5/16″	1 - 5/16″	1 - 5/16″
J	Depth from wall to front of range side panel	25″	25″	25″
к	Depth of product from wall to oven door front (excl. handle)	27 - 1/2"	27 - 1/2"	27 - ½″

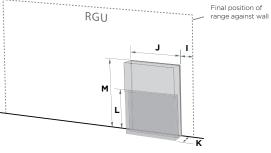


Gas Ranges Cabinetry Dimensions

RGU-48, RGU-36, RGU-30 RGV-48, RGV-36, RGV-30



Location of electrical and gas supply



Cabinetry Dimensions (inches)

		RGU-48 RGV-48	RGU-36 RGV-36	RGU-30 RGV-30
A	Minimum width of ventilation hood installed above range	48″	36″	30″
в	Minimum vertical distance between countertop and cabinet extending above counter	18″	18″	18″
с	Minimum clearance from left and right edge of range to nearest vertical combustible surface	12″	12″	12″
D	Minimum clearance from cooking surface to: - combustible surface centered above the cooking surface - non-combustible surface centered above the cooking surface	51″ 30″	51″ 30″	51″ 30″
Е	Maximum overall depth of overhead cabinetry	13″	13″	13″
F	Width of cabinetry opening	48″	36″	30″
G	Maximum height from floor to countertop: - with range levelling legs fully retracted - with range levelling legs fully extended	35 - ¾" 36 - ¾"	35 - ¾" 36 - ¾"	35 - ¾" 36 - ¾"
н	Maximum depth from wall to cabinet front	25″	25″	25″
I	Distance from right edge of range to supply area	1 - ½″	1 - ½″	1 - ½"
J	Width of supply areas	6″	6″	6″
к	Depth of supply areas (i.e. maximum protrusion of gas connection from wall)	2"	2"	2"
L	Height of gas supply area (from floor)	12″	12″	12"
м	Height of electrical supply area (from floor)	19″	19″	19″