# RF28K9070SR

## 28 cu. ft. 4-Door Flex™ Refrigerator

## **Features**

- FlexZone™
- Large Capacity 28 cu. ft.
- Triple Cooling System
- Ice Master Ice Maker in the Refrigerator
- Surface LED Lighting
- Fingerprint-Proof Coating
- ENERGY STAR®-Compliant
- Stainless-Look Display
- Stainless Steel Accents on Interior Shelving and Door Bins
- Tempered Glass Spill-Proof Shelves
- EZ Slide-Out Shelves in Freezer and FlexZone™
- Flip-Up Shelf
- Gallon Door Bins

## Convenience

- Door Alarm
- Water Filter Indicator







FlexZone™



Triple Cooling System

#### **Available Colors**



Stainless Steel (shown)



Black Stainless Steel

## **Signature Features**

## FLEXZONE™

- Flexible, bottom-right door changes to a fridge or freezer, maximizing fresh food storage space.
- Four customizable fridge temperature settings: Cool at 41°F, Chilled at 30°F, Soft Freeze at 23°F, and Frozen at -8°F–5°F.

#### LARGE CAPACITY

 Our 28 cu. ft. large-capacity Flex<sup>™</sup> Refrigerator has enough room to fit up to 28 bags of groceries.<sup>1</sup>

<sup>1</sup> Grocery comparison based on each cubic foot of usable space equaling one paper bag.

#### TRIPLE COOLING

• Premium cooling system provides precise temperature control in all three zones using three evaporators.

<sup>2</sup> Among consumer-grade freestanding refrigerators.

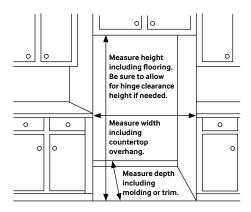
## RF28K9070SR

## 28 cu. ft. 4-Door Flex™ Refrigerator

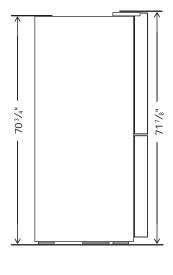
## **Installing Your Refrigerator**

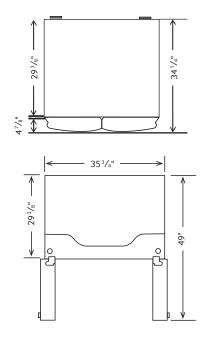
- 1. Measure the height, width and depth of the opening, making sure to include baseboards, molding tile, countertop overhang, etc. Check to be sure there is enough room to open the door (consider walls, islands or other obstacles when measuring).
- 2. Refer to illustration below to determine dimensions.
- 3. Allow 2" of clearance on hinge side of refrigerator when installing next to a wall where handle may make contact.
- 4. Allow 1" minimum clearance at rear for proper air circulation and water/electrical connections. Allow a 3/8" minimum clearance at sides and top for ease of installation.
- 5. Ensure each door and entryway in the home is wide enough for the refrigerator to be moved through easily.

Please note: The following dimension and cutout information is for planning purposes only. For complete installation details, consult manual packed with product, or download manual online at samsung.com.



## **Dimensions**





## Total Capacity: 28.1 cu. ft.

## Refrigerator: 16.6 cu. ft.

- Premium External Filtered Water and Ice Dispenser (Crushed or Cubed Ice)
- Ice Master Ice Maker
- 2 Clear Crispers
- Gallon Door Bins
- 5 Tempered Glass Spill-Proof Shelves
  - 1 Slide-In
  - 1 Flip-Up
  - 3 Fixed
- Surface LED Lighting

## FlexZone™: 5.75 cu. ft.

- 1 EZ Slide-Out Shelf
- 2 Drawers
- 4 Temperature Zones:
  - -41°F
  - -30°F
  - -23°F
  - --8°F-5°F
- Surface LED Lighting

### Freezer: 5.75 cu. ft.

- 1 EZ Slide-Out Shelf
- 2 Freezer Drawers
- Surface LED Lighting

#### Accessories

Water Filter: HAF-CIN/FXP

#### Warranty

One (1) Year Parts and Labor on Refrigerator Five (5) Years Parts and Labor on Sealed Refrigeration System Only\* Ten (10) Years Parts and Five (5) Years Labor on Digital Inverter Compressor

#### **Product Dimensions & Weight**

Dimensions (WxHxD with hinges, handles and doors):  $35^{3}/_{4}$ " x  $71^{7}/_{8}$ " x  $34^{1}/_{4}$ "

Dimensions (WxHxD without hinges and door):  $35^{3}/_{4}$ " x  $70^{3}/_{4}$ " x  $29^{3}/_{8}$ "

Dimensions (WxHxD with hinge and door, no handle):

 $35^{3}/_{4}$ " x  $71^{7}/_{8}$ " x  $34^{1}/_{4}$ "

Weight: 427.7 lbs.

## Shipping Dimensions & Weight (WxHxD)

Dimensions:  $38^{5}/_{16}$ " x 78" x  $36^{1}/_{4}$ "

Weight: 361.5 lbs.

Color **UPC** Code Model# Stainless Steel RF28K9070SR 887276134758 Black Stainless Steel RF28K9070SG 887276127385

<sup>\*</sup>Compressor, evaporator, condenser, drier, connecting tubing.