

# 36" Gas Ranges

Wolf has perfected the form, function and sheer durability of our gas ranges. Wolf gas ranges offer standard features such as an infrared oven broiler, convection baking, dual brass surface burners and our signature large red control knobs. Optional infrared charbroiler and infrared griddle give you the freedom to customize your gas range.





Model R366



Model R364C



Model R364G

This appliance is certified by Star-K to

meet strict religious regulations in

found on www.star-k.org.

conjunction with specific instructions

#### **Features**

- Natural or LP gas models
- Classic stainless steel exterior finish
- Optional infrared charbroiler and infrared griddle configurations
- Distinctive red control knobs with chrome bezels—black knobs optional
- Dual brass burners with automatic reignition at all settings
- Porcelain-coated cast iron top grates
- Large-capacity convection oven with infrared broiler and three adjustable oven racks
- Spring/damper door hinge system
- Stainless steel drip tray
- Adjustable stainless steel legs in front and rear casters
- Full side panels and skirt

#### Surface Features

Model	R366	R364C	R364G
Surface Burners – 16,000 Btu/hr with 500 Btu/hr delivered at simmer	6	4	4
Infrared Charbroiler - 16,000 Btu/hr			
Infrared Griddle – 18,000 Btu/hr			•


Model numbers are for natural gas ranges, add (-LP) to the model number for LP gas.

## Accessories

- Classic stainless steel risers in 5" and 10" heights, or 20" riser with shelf
- Classic stainless steel island trim
- Black control knobs
- Porcelain-coated, cast iron wok grate
- Porcelain-coated, cast iron two-burner S-grate
- Oven rack
- Hardwood cutting board (griddle model only)
- High altitude conversion kit

Accessories are available through your Wolf dealer. To obtain local dealer information, visit the Showroom Locator section of our website, wolfappliance.com.





Infrared Charbroiler

Dual Brass Burner



36" Gas Ranges

## **Specifications**

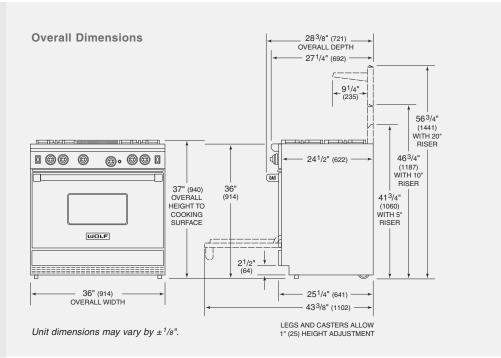
Exterior Finish Classic Stainless Steel Overall Width 36" Overall Height (to cooking surface) 37" Overall Depth 283/8" Oven Interior Capacity 5.5 cu ft Oven Interior 30" W x  $18^{5}/8$ " H x 17" D Dimensions Opening Width 361/4" Opening Height (to countertop) 36' Opening Depth **Electrical Requirements** 110/120 V AC 50/60 Hz, 15 amp circuit

445-470 lbs

#### **Installation Notes**

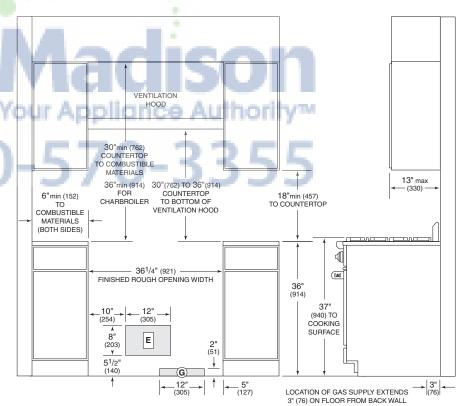
Shipping Weight

- A riser is required for installations against a combustible surface.
- A Wolf Pro wall, chimney, island ventilation hood or hood liner is recommended.
- Natural gas and LP gas installations above 8,000' require the high altitude kit.



### Installation Specifications

. .



ISLAND INSTALLATIONS: 12" (305) MINIMUM CLEARANCE FROM BACK OF RANGE TO COMBUSTIBLE REAR WALL ABOVE COUNTERTOP – 0" (0) TO NON-COMBUSTIBLE MATERIALS

Dimensions in parentheses are in millimeters unless otherwise specified.