### PROF30SOEX

# PROFESSIONAL SERIES 30" CONVECTION SPEED OVEN





Bring Italian design and precision into your kitchen with the Bertazzoni speed oven, engineered to install proud or flush in any type of kitchen cabinet.

Enjoy the flexibility of baking, broiling and microwaving in a single oven. Use each cooking mode independently or in combination for amazing results.

Prepare meals in up to half the time with the convection microwave mode, without compromising quality, aroma and taste.

Manage cooking modes, temperature and time with the highly intuitive touch-through-glass user interface.

Enjoy the convenience of soft-motion balanced doors and no-fingerprint stainless steel.

Designed with pride by Bertazzoni in Italy.

Industry leading 2 years parts and labor warranty.

Combination electric convection and broiler with microwave
Broiler: 1500 W Convection: 1600 W
1000 W
200/400/600/800/1000
1.34 cu.ft.
1 Fan
Touch LED display
Yes
Broil, Convection, Convection broil, Convection microwave, Microwave, Microwave broil, Pizza
Defrost by time, Defrost by weight, Light, Pop corn, Recipes, Timer
2
Soft-motion
1 glass turntable + 1 roasting trivet
TONS
240 V 60 HZ - 3850 W 16 Amp dedicated circuit
Metal conduit with 71" power cord
CETLUS
2 years parts & labor
W 33 1/2" H 21 5/8" D 26 3/8" 100.3 lbs

version: 2 bertazzoni.com

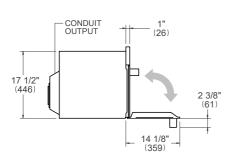
### PROF30SOEX

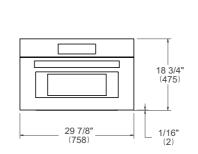
## PROFESSIONAL SERIES 30" CONVECTION SPEED OVEN

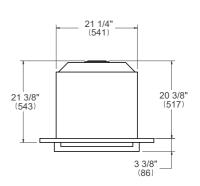


#### PRODUCT DIMENSIONS

SIDE VIEW FRONT VIEW TOP VIEW

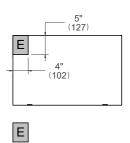


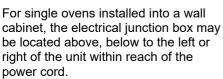




#### **ELECTRICAL CONNECTION**

#### **FRONT VIEW**

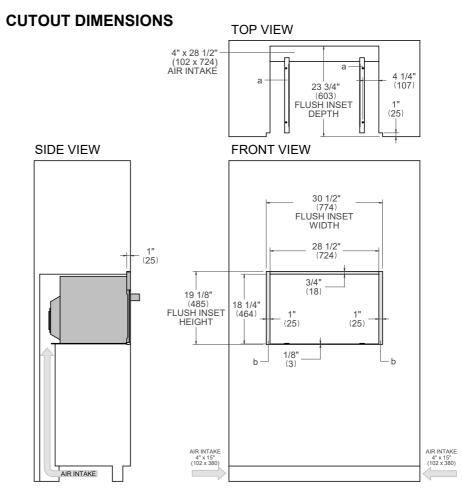




Placement within the opening may require additional cabinet depth.

### INSTALLATION REQUIREMENTS

Minimum suggested load on cabinet base board is 110 lb (50 kg)



- (a) Spacers Included with appliance
- b) Visible Area Match finish to outside cabinet panels

For installation of multiple products in combination, refer to the Design Guide at us.bertazzoni.com or ca.bertazzoni.com

Disclaimer: while every effort has been made to ensure the accuracy of the information contained in this document, Fratelli Bertazzoni reserves the right to change it at any time without notice. For detailed installation instructions, consult the installation manual. Fratelli Bertazzoni, Bertazzoni and the winged wheel brand icon are registered trademarks of Bertazzoni Spa.

version: 2 bertazzoni.com