

PRDF34550SS

30" Pro-Style Dual Fuel Range



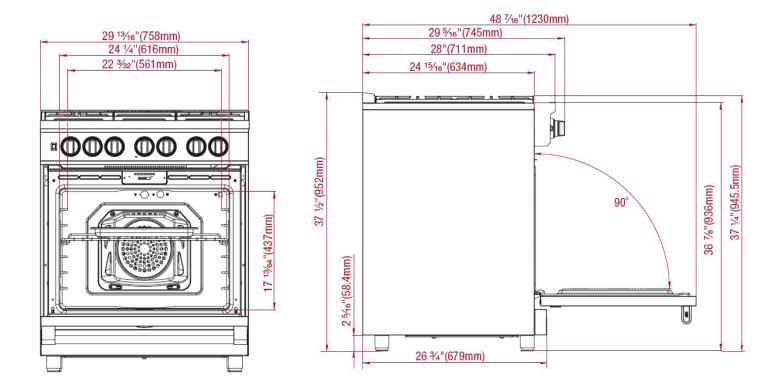
KEY FEATURES

- 5 Gas Burners Dual 20,000 BTU Power Burners Central Oval Burner 10,000 BTU
- Surf Convection
- 5.7 cu. ft. Oven Space
- Full Lower Extension Telescopic Rack
- 3 Wire Heavy Duty Racks with Wrap Around Tines
- XL Cooktop Surface
- Auto Reignition

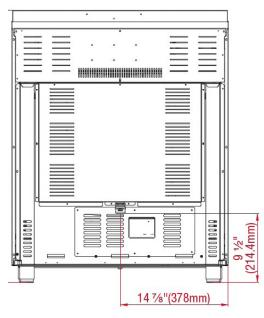
GENERAL	
Туре	Freestanding
Size	30"
Finish	Stainless Steel
Side Walls	Black
Control Type	Knob Control with Multifunctions
Illuminated Knobs	Yes
	FUNCTIONS
Cooking Functions	5
Surf Convection	Yes
Multi-dimensional Cooking	Yes
Bottom Heater	Yes
Broiler	Yes
Broil	Electric
Convection Broiler	Yes
Convection Roast	Yes
True European Convection	Yes
	PECIAL FEATURES
Cooling Fan	Yes
Simmering	Yes
Cavity Enameling Color	Black
Interior Oven Lights	1x Round Halogen(rear), 1 Square Halogen (right)
Sabbath Mode	Yes
Adjustable Feet	Yes
Anti-Tip (Tilting) Bracket	Yes
Auto Re-Ignition	Yes
Fuel Type	NG + Electric
	OVEN DOOR
Oven Glass Window	"O" Shaped Metal + Glass
Door Cooling System	Cool Door 4 Pane Heat-Resistant Glass (Fixed)
	SORIES/ OVEN CAVITY
ACCES Rack Positions	SORIES/ OVEN CAVITY Stay In Self-clean—6 Levels
ACCES Rack Positions Telescopic Pull-out Shelf System	
ACCES Rack Positions	Stay In Self-clean—6 Levels
ACCES Rack Positions Telescopic Pull-out Shelf System	Stay In Self-clean—6 Levels 1 Level (Full Lower Extension)
ACCES Rack Positions Telescopic Pull-out Shelf System Net Capacity cu. ft.	Stay In Self-clean—6 Levels 1 Level (Full Lower Extension) 5.7 cu. ft. Yes Included
ACCES Rack Positions Telescopic Pull-out Shelf System Net Capacity cu. ft. Self-cleaning Broiler Pan Meat Probe	Stay In Self-clean—6 Levels 1 Level (Full Lower Extension) 5.7 cu. ft. Yes
ACCES Rack Positions Telescopic Pull-out Shelf System Net Capacity cu. ft. Self-cleaning Broiler Pan Meat Probe Wok Adapter	Stay In Self-clean—6 Levels 1 Level (Full Lower Extension) 5.7 cu. ft. Yes Included
ACCES Rack Positions Telescopic Pull-out Shelf System Net Capacity cu. ft. Self-cleaning Broiler Pan Meat Probe Wok Adapter Chromed Racks	Stay In Self-clean—6 Levels 1 Level (Full Lower Extension) 5.7 cu. ft. Yes Included Included Included 3
ACCES Rack Positions Telescopic Pull-out Shelf System Net Capacity cu. ft. Self-cleaning Broiler Pan Meat Probe Wok Adapter Chromed Racks Side Trim Kit	Stay In Self-clean—6 Levels 1 Level (Full Lower Extension) 5.7 cu. ft. Yes Included Included 3 Optional
ACCES Rack Positions Telescopic Pull-out Shelf System Net Capacity cu. ft. Self-cleaning Broiler Pan Meat Probe Wok Adapter Chromed Racks Side Trim Kit LPG Conversion Kit	Stay In Self-clean—6 Levels 1 Level (Full Lower Extension) 5.7 cu. ft. Yes Included Included 3 Optional Yes
ACCES Rack Positions Telescopic Pull-out Shelf System Net Capacity cu. ft. Self-cleaning Broiler Pan Meat Probe Wok Adapter Chromed Racks Side Trim Kit LPG Conversion Kit Backguard	Stay In Self-clean—6 Levels 1 Level (Full Lower Extension) 5.7 cu. ft. Yes Included Included 3 Optional Yes Optional
ACCES Rack Positions Telescopic Pull-out Shelf System Net Capacity cu. ft. Self-cleaning Broiler Pan Meat Probe Wok Adapter Chromed Racks Side Trim Kit LPG Conversion Kit	Stay In Self-clean—6 Levels 1 Level (Full Lower Extension) 5.7 cu. ft. Yes Included Included 3 Optional Yes Optional Optional
ACCES Rack Positions Telescopic Pull-out Shelf System Net Capacity cu. ft. Self-cleaning Broiler Pan Meat Probe Wok Adapter Chromed Racks Side Trim Kit LPG Conversion Kit Backguard Griddle	Stay In Self-clean—6 Levels 1 Level (Full Lower Extension) 5.7 cu. ft. Yes Included Included Included 3 Optional Yes Optional Optional COOKTOP
ACCES Rack Positions Telescopic Pull-out Shelf System Net Capacity cu. ft. Self-cleaning Broiler Pan Meat Probe Wok Adapter Chromed Racks Side Trim Kit LPG Conversion Kit Backguard Griddle Burner Configuration	Stay In Self-clean—6 Levels 1 Level (Full Lower Extension) 5.7 cu. ft. Yes Included Included Included 3 Optional Yes Optional Optional COOKTOP 5- Gas Burners
ACCES Rack Positions Telescopic Pull-out Shelf System Net Capacity cu. ft. Self-cleaning Broiler Pan Meat Probe Wok Adapter Chromed Racks Side Trim Kit LPG Conversion Kit Backguard Griddle Burner Configuration Front Left	Stay In Self-clean—6 Levels 1 Level (Full Lower Extension) 5.7 cu. ft. Yes Included Included Included 3 Optional Yes Optional Optional COOKTOP 5- Gas Burners 20,000 BTU
ACCES Rack Positions Telescopic Pull-out Shelf System Net Capacity cu. ft. Self-cleaning Broiler Pan Meat Probe Wok Adapter Chromed Racks Side Trim Kit LPG Conversion Kit Backguard Griddle Burner Configuration Front Left Rear Left Rear Left	Stay In Self-clean—6 Levels 1 Level (Full Lower Extension) 5.7 cu. ft. Yes Included Included Included 3 Optional Yes Optional Optional COOKTOP 5- Gas Burners 20,000 BTU 4,000 BTU
ACCES Rack Positions Telescopic Pull-out Shelf System Net Capacity cu. ft. Self-cleaning Broiler Pan Meat Probe Wok Adapter Chromed Racks Side Trim Kit LPG Conversion Kit Backguard Griddle Burner Configuration Front Left Rear Left Front Right	Stay In Self-clean—6 Levels 1 Level (Full Lower Extension) 5.7 cu. ft. Yes Included Included Included 3 Optional Yes Optional Optional COOKTOP 5- Gas Burners 20,000 BTU 4,000 BTU 20,000 BTU
ACCES Rack Positions Telescopic Pull-out Shelf System Net Capacity cu. ft. Self-cleaning Broiler Pan Meat Probe Wok Adapter Chromed Racks Side Trim Kit LPG Conversion Kit Backguard Griddle Burner Configuration Front Left Rear Left Front Right Rear Right	Stay In Self-clean—6 Levels 1 Level (Full Lower Extension) 5.7 cu. ft. Yes Included Included Included 3 Optional Yes Optional Optional COOKTOP 5- Gas Burners 20,000 BTU 4,000 BTU 20,000 BTU 8,000 BTU
ACCES Rack Positions Telescopic Pull-out Shelf System Net Capacity cu. ft. Self-cleaning Broiler Pan Meat Probe Wok Adapter Chromed Racks Side Trim Kit LPG Conversion Kit Backguard Griddle Burner Configuration Front Left Rear Left Front Right Rear Right Central	Stay In Self-clean—6 Levels 1 Level (Full Lower Extension) 5.7 cu. ft. Yes Included Included Included 3 Optional Yes Optional Optional COOKTOP 5- Gas Burners 20,000 BTU 4,000 BTU 20,000 BTU 10,000 BTU
ACCES Rack Positions Telescopic Pull-out Shelf System Net Capacity cu. ft. Self-cleaning Broiler Pan Meat Probe Wok Adapter Chromed Racks Side Trim Kit LPG Conversion Kit Backguard Griddle Burner Configuration Front Left Rear Left Front Right Rear Right Central Pan Support Type	Stay In Self-clean—6 Levels1 Level (Full Lower Extension)5.7 cu. ft.YesIncludedIncludedIncluded3OptionalYesOptionalOptionalCOOKTOP5- Gas Burners20,000 BTU4,000 BTU20,000 BTU8,000 BTU10,000 BTUCost Iron Continuous Pan Supports
ACCES Rack Positions Telescopic Pull-out Shelf System Net Capacity cu. ft. Self-cleaning Broiler Pan Meat Probe Wok Adapter Chromed Racks Side Trim Kit LPG Conversion Kit Backguard Griddle Burner Configuration Front Left Rear Left Front Right Rear Right Central Pan Support Type	Stay In Self-clean—6 Levels 1 Level (Full Lower Extension) 5.7 cu. ft. Yes Included Included Included 3 Optional Yes Optional Optional COOKTOP 5- Gas Burners 20,000 BTU 4,000 BTU 20,000 BTU 20,000 BTU 10,000 BTU 10,000 BTU Cast Iron Continuous Pan Supports COWER/RATINGS
ACCES Rack Positions Telescopic Pull-out Shelf System Net Capacity cu. ft. Self-cleaning Broiler Pan Meat Probe Wok Adapter Chromed Racks Side Trim Kit LPG Conversion Kit Backguard Griddle Burner Configuration Front Left Rear Left Front Right Rear Right Central Pan Support Type	Stay In Self-clean—6 Levels 1 Level (Full Lower Extension) 5.7 cu. ft. Yes Included Included Included 3 Optional Optional Optional Optional COOKTOP 5- Gas Burners 20,000 BTU 4,000 BTU 20,000 BTU 20,000 BTU 20,000 BTU 10,000 BTU 10,000 BTU Cast Iron Continuous Pan Supports OWER/RATINGS 220-240 V 60 Hz 40 A
ACCES Rack Positions Telescopic Pull-out Shelf System Net Capacity cu. ft. Self-cleaning Broiler Pan Meat Probe Wok Adapter Chromed Racks Side Trim Kit LPG Conversion Kit Backguard Griddle Burner Configuration Front Left Rear Left Front Right Rear Right Central Pan Support Type KW/Amps rating	Stay In Self-clean—6 Levels 1 Level (Full Lower Extension) 5.7 cu. ft. Yes Included Included Included 3 Optional Yes Optional Optional COOKTOP 5- Gas Burners 20,000 BTU 4,000 BTU 20,000 BTU 20,000 BTU 20,000 BTU 10,000 BTU 10,000 BTU Cast Iron Continuous Pan Supports OWER/RATINGS 220-240 V 60 Hz 40 A DIMENSIONS
ACCES Rack Positions Telescopic Pull-out Shelf System Net Capacity cu. ft. Self-cleaning Broiler Pan Meat Probe Wok Adapter Chromed Racks Side Trim Kit LPG Conversion Kit Backguard Griddle Burner Configuration Front Left Rear Left Front Right Rear Right Central Pan Support Type KW/Amps rating Required cutout dim (H x W x D)	Stay In Self-clean—6 Levels1 Level (Full Lower Extension)5.7 cu. ft.YesIncludedIncludedIncluded3OptionalYesOptionalCOOKTOP5- Gas Burners20,000 BTU4,000 BTU20,000 BTU8,000 BTU10,000 BTUCost Iron Continuous Pan SupportsCOWER/RATINGS220-240 V 60 Hz 40 ADIMENSIONS36" x 30" x 25 ½"
ACCES Rack Positions Telescopic Pull-out Shelf System Net Capacity cu. ft. Self-cleaning Broiler Pan Meat Probe Wok Adapter Chromed Racks Side Trim Kit LPG Conversion Kit Backguard Griddle Burner Configuration Front Left Rear Left Front Right Rear Right Central Pan Support Type KW/Amps rating Required cutout dim (H x W x D) Product Dim (H x W x D)	Stay In Self-clean—6 Levels 1 Level (Full Lower Extension) 5.7 cu. ft. Yes Included Included Included Optional Yes Optional Yes Optional Yes Optional Yes Optional COOKTOP 5- Gas Burners 20,000 BTU 4,000 BTU 20,000 BTU 8,000 BTU 10,000 BTU Cast Iron Continuous Pan Supports OWER/RATINGS 220-240 V Go Hz 40 A DIMENSIONS 36" x 30" x 25 ¹ /2" 36" x 29 ¹³ /16" x 29 ¹ /2" (914 x 75.7 x 75 cm)
ACCES Rack Positions Telescopic Pull-out Shelf System Net Capacity cu. ft. Self-cleaning Broiler Pan Meat Probe Wok Adapter Chromed Racks Side Trim Kit LPG Conversion Kit Backguard Griddle Burner Configuration Front Left Rear Left Front Right Central Pan Support Type KW/Amps rating Required cutout dim (H × W × D) Product Dim (H × W × D) Product Weight	Stay In Self-clean—6 Levels 1 Level (Full Lower Extension) 5.7 cu. ft. Yes Included Included Included Optional Yes Optional Yes Optional COOKTOP 5- Gas Burners 20,000 BTU 4,000 BTU 20,000 BTU 8,000 BTU 20,000 BTU Cost Iron Continuous Pan Supports OWER/RATINGS 220-240 V 60 Hz 40 A DIMENSIONS 36" x 30" x 25 ¹ /2" 36" x 30" x 25 ¹ /2" 36" x 30" x 25 ¹ /2" 36" x 29 ¹³ / ₁₆ " x 29 ¹ /2" (91.4 x 75.7 x 75 cm) 275.57 lbs. (125 kg)
ACCES Rack Positions Telescopic Pull-out Shelf System Net Capacity cu. ft. Self-cleaning Broiler Pan Meat Probe Wok Adapter Chromed Racks Side Trim Kit LPG Conversion Kit Backguard Griddle Burner Configuration Front Left Rear Left Front Right Rear Right Central Pan Support Type KW/Amps rating Required cutout dim (H x W x D) Product Dim (H x W x D)	Stay In Self-clean—6 Levels 1 Level (Full Lower Extension) 5.7 cu. ft. Yes Included Included Included Optional Yes Optional Yes Optional Yes Optional Yes Optional COOKTOP 5- Gas Burners 20,000 BTU 4,000 BTU 20,000 BTU 8,000 BTU 10,000 BTU Cast Iron Continuous Pan Supports OWER/RATINGS 220-240 V Go Hz 40 A DIMENSIONS 36" x 30" x 25 ¹ /2" 36" x 29 ¹³ /16" x 29 ¹ /2" (914 x 75.7 x 75 cm)

30" Pro-Style Dual Fuel Range

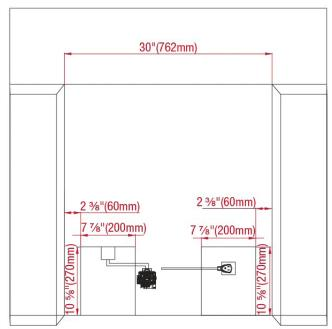
PRDF34550SS



Electrical



Cabinet



NOTE TO THE INSTALLER: All height, width, and depth dimensions are shown in inches (as well as metric). Beko U.S., Inc. reserves the absolute and unrestricted right to change product materials and specifications, at any time, without notice. Please visit our website, www.BekoAppliances.com, or call 888.352.2356 to verify the latest specifications with final dimensional data and other details prior to installation and making a cutout. Applicable product limited warranty information may be found in accompanying product materials, or you may contact your account manager for further details. Proper installation is the responsibility of the installer. Product failure due to improper installation is not covered under the Limited Warranty.

888.352.BEKO(2356) | BekoAppliances.com