800 Series - Stainless Steel NGM8656UC





NGM8656UC Stainless Steel

Also available in:

Black w/Black NGM8646UC Stainless Knobs

Bosch gas cooktops are engineered to perform precisely, offering high heat and low simmer options for optimal cooking flexibility.

Features & Benefits

Powerful 19,000 BTU burner for boiling, searing and stir-frying

OptiSim® Burner – simmer delicate sauces and melt chocolate without scorching

Electronic re-ignition will automatically re-ignite the burner in case the flame goes out

Continuous grates make moving heavy pots easier

Distinctive red LED light indicates burners are on

General Properties					
Knob material	Metal				
Sealed burners	Yes				
Grate material	Cast iron				
Element Performance					
Total BTU load (NG / LP)	58,500 / 47,300				
Power of front left burner (NG / LP)	12,000 / 9,100				
Power of back left burner (NG / LP)	10,000 / 9,100				
Power of center burner (NG / LP)	19,000 / 15,000				
Power of back right burner (NG / LP)	5,500 / 5,000				
Power of front right burner (NG / LP)	12,000 / 9,100				
Technical Details					
Watts	360 W				
Circuit breaker	15 A				
Volts	120 V				
Frequency	60 Hz				
Plug type	3 prong				
Power cord length	60"				
Energy source	Gas				
Convertible to LP (kit required)	Yes				

Dimensions & Weight			
Overall appliance dimensions (HxWxD)	3 13/16" x 37" x 21 1/4"		
Required cutout size (HxWxD)	3 13/16" x 34 15/16" x 19 1/8"		
Minimum distance from counter front	1 7/8"		
Minimum distance from rear wall	3"		
Net weight	39 lbs		
Accessories — Included			
Included	LP conversion kit		
Accessories — Optional			



HEZ298102 Wok ring



HEZ27751Cooktop control knob kit,
black stainless steel





Accessories: To purchase Bosch accessories, cleaners & parts please visit www.bosch-home.com/us/store or call 1-800-944-2904 (Mon to Fri 5 am to 6 pm PST, Sat 6 am to 3 pm PST).

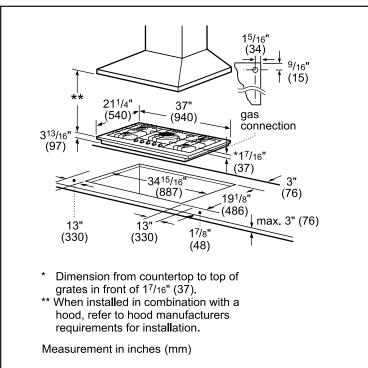
Notes: All height, width and depth dimensions are shown in inches. BSH reserves the absolute and unrestricted right to change product materials and specifications, at any time, without notice. Consult the product's installation instructions for final dimensional data and other details prior to making cutout.

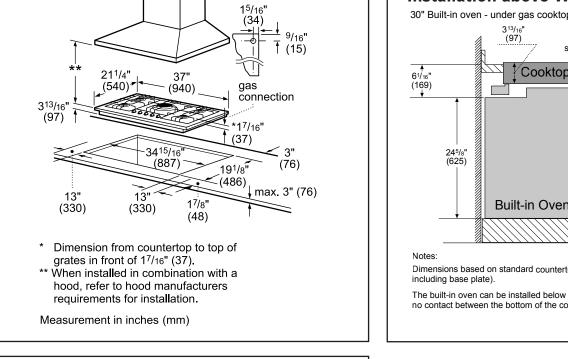
[†] To be fully ADA compliant, these units must be installed according to ADA guidelines. Please check current ADA requirements for guidance on installation.

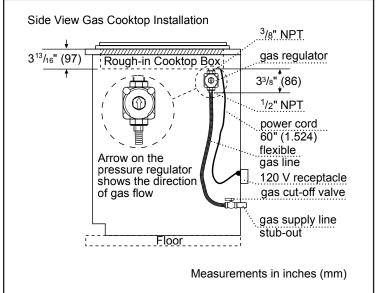
800 Series - Stainless Steel NGM8656UC

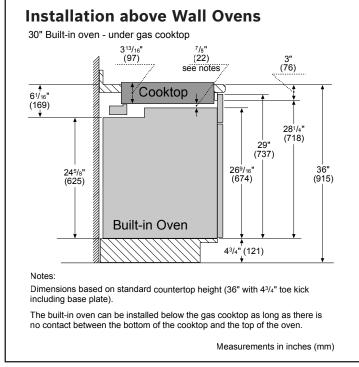


Installation Details









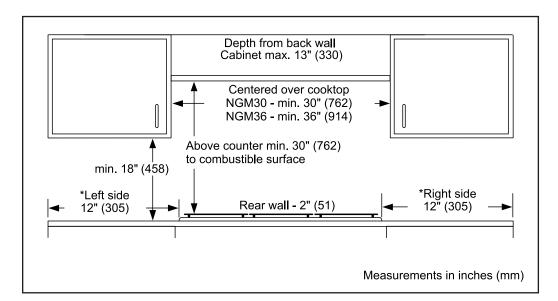
Accessories: To purchase Bosch accessories, cleaners & parts please visit www.bosch-home.com/us/store or call 1-800-944-2904 (Mon to Fri 5 am to 6 pm PST). Sat 6 am to 3 pm PST). Notes: All height, width and depth dimensions are shown in inches. BSH reserves the absolute and unrestricted right to change product materials and specifications, at any time, without notice. Consult the product's installation instructions for final dimensional data and other details prior to making cutout.

Warranties: Please see Use & Care manual or Bosch website for statement of limited warranty.

800 Series - Stainless Steel NGM8656UC



Installation Details



800 Series - Stainless Steel NGM8656UC



Bosch Cooktop over Built-In Oven Approved Combination Guide

The following OVENS, COOKTOPS AND DRAWERS

are approved to be installed in combination and the installation has been certified by CSA.

Built-in ovens		Cooktops		
Conventional ovens (1)	Steam ovens	Induction	Electric	Gas (1) *
HBL5351UC, HBL5354UC	HSLP451UC, HSLP454UC	NIT5068UC	NET8068UC	NGM8046UC
HBL5451UC, HBL5344UC		NIT5668UC, NIT5469UC	NET8068SUC	NGM5656UC
HBL8443UC, HBL5454UC		NIT8068UC, NIT8068SUC	NET8668UC	NGMP656UC
HBL8453UC, HBL8444UC		NIT8668UC, NIT8668SUC	NET8668SUC	NGM8656UC
HBL8451UC, HBL8444LUC		NITP068UC, NITP068SUC	NETP068SUC	NGM8646UC
HBL8463UC, HBL8444RUC		NITP668UC, NITP668SUC	NETP668SUC	NGM5656UC
HBL8461UC, HBL8454UC		NIT8069UC, NIT8069SUC	NEM5066UC	NGMP056UC
HBL8442UC, HBLP454UC		NIT8669UC, NIT8669SUC	NEM5666UC	NGM8056UC
HBLP451UC, HBLP454LUC		NITP069UC, NITP069SUC		Gas (2) *
HBLP451LUC, HBLP454RUC		NITP669UC, NITP669SUC		NGM5456UC
HBLP451RUC, HBN8454UC				Gas (3) *
HBN5451UC, HBN8451UC				NGMP077UC
Conventional ovens (2)				NGMP677UC
HBE5451UC				NGM8657UC
Conventional ovens (3)				NGM8057UC
HBE5452UC				

The following OVENS, COOKTOPS AND DRAWERS

are approved by BSH Home Appliances Corporation to be installed in combination. These products, identified in the table below, may be installed in combination. The suitability of the combination has not been evaluated by CSA.

Built-in ovens		Cooktops		
Conventional ovens (2)	Speed oven (1)	Induction (1)	Electric (1)	Gas (1) *
HBE5453UC	HMCP0252UC, HMCP0254UC	NIT5068UC	NET8068UC	NGM8046UC
Built-In microwave	HMC80242UC, HMC80244UC	NIT5668UC, NIT5469UC	NET8068SUC	NGM5656UC
HMB57152UC	HMC80252UC, HMC80254UC	NIT8068UC, NIT8068SUC	NET8668UC	NGMP656UC
HMB50162UC	HMC87152UC, HMC87154UC	NIT8668UC, NIT8668SUC	NET8668SUC	NGM8656UC
HMB50152UC	HMC80152UC, HMC50154UC	NITP068UC, NITP068SUC	NETP068SUC	NGM8646UC
HMB87154UC		NITP668UC, NITP668SUC	NETP668SUC	NGM5656UC
HMB50154UC		NIT8069UC, NIT8069SUC	NEM5066UC	NGMP056UC
Storage drawer	Speed oven (2)	NIT8669UC, NIT8669SUC	NEM5666UC	NGM8056UC
HSD5051UC	HMC54151UC	NITP069UC, NITP069SUC		Gas (2) *
Drawer microwave	HMC54152UC	NITP669UC, NITP669SUC		NGM5456UC
HMD8053UC	HMC54154UC			Gas (3) *
HMD8451UC				NGMP077UC
Warming drawers				NGMP677UC
HWD5051UC				NGM8657UC
HWD5751UC				NGM8057UC

^{*}Gas cooktops may require a 3/8" street elbow (not provided) at the regulator outlet for installation above built-in oven. COOKTOPS that are not listed above must be approved under local codes and/or by the local authority having jurisdiction.

Accessories: To purchase Bosch accessories, cleaners & parts please visit www.bosch-home.com/us/store or call 1-800-944-2904 (Mon to Fri 5 am to 6 pm PST, Sat 6 am to 3 pm PST).

Notes: All height, width and depth dimensions are shown in inches. BSH reserves the absolute and unrestricted right to change product materials and specifications, at any time, without notice. Consult the product's installation instructions for final dimensional data and other details prior to making cutout.

Warranties: Please see Use & Care manual or Bosch website for statement of limited warranty.

Please note: For the latest updates to the approved oven/cooktop combination refer to the website listed in your appliance's installation instructions.

800 Series - Stainless Steel NGM8656UC

(584)

(705)

(210)



Installation Instructions

Cooktop over built-in oven combination installation

Refer to the product installation guide for all other measurements.

Oven installation requirements Cooktop installation requirements (wall spacing) When installing an oven or oven with a drawer in combination with a cooktop, a minimum distance between the cabinet floor and countertop (B) is required. Reference the table for dimensions. Refer to the oven installation guide for all other measurements. Oven type B min. C max. Gas cooktop Gas cooktop Gas cooktop **Electric** Induction Inches Inches **Inches** (1) min. (2) min. (3) min. cooktop cooktop (mm) (mm) (mm) Inches (mm) Inches (mm) Inches (mm) Conventional oven (1) 28 1/4 31 1/4 4 3/4 D: 24 (610) D: 3 (76) D: 24 (610) Reference Product E: 24 (610) Installation Instructions (718)(794)E: 24 (610) E: 4 (102) (121)Conventional oven (2) 27 3/4 8 1/4 D: 24 (610) D: 3 (76) D: 24 (610) Reference Product

Conventional oven (3) 23 1/16 27 13/16 8 3/16 D: 24 (610) D: 3 (76) D: 24 (610) Reference Product (585)(707)(208)E: 24 (610) E: 4 (102) E: 24 (610) Installation Instructions Steam oven D: 24 (610) 19 1/4 23 3/8 12 5/8 D: 3 (76) D: 24 (610) Reference Product (488)(594)E: 24 (610) E: 4 (102) E: 24 (610) Installation Instructions (321)

E: 24 (610)

E: 4 (102)

E: 24 (610)

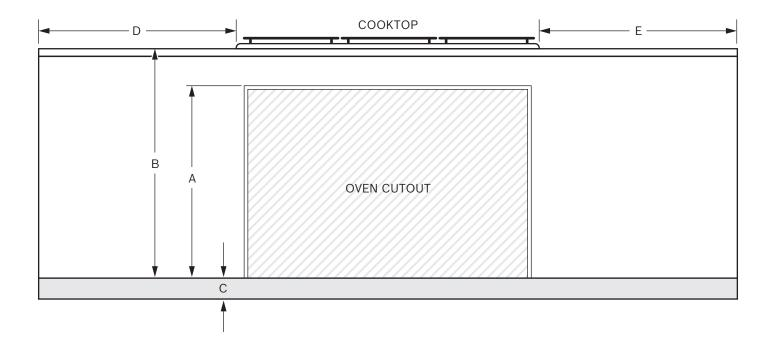
 Steam oven with 4" storage drawer

 Speed oven (2)
 17 3/4 (450)
 22 1/2 (572)
 13 1/2 (343)
 D: 24 (610)
 D: 3 (76)
 Reference Product Installation Instructions E: 24 (102)

Reference Product Installation Instructions **Microwave** 19 1/4 24 12 D: 24 (610) D: 3 (76) (609)(306)speed oven (1) (488)E: 24 (610) E: 4 (102) 28 1/4 31 1/4 4 3/4 D: 24 (610) D: 3 (76) Reference Product Installation Instructions Microwave speed oven (1) with E: 24 (610) (718)(794)(121)E: 4 (102) warming drawer

 Drawer microwave
 14 13/16 (376)
 20 (508)
 16 (406)
 D: 24 (610)
 D: 3 (76)
 Reference Product Installation Instructions

 E: 24 (610)
 E: 4 (102)



Accessories: To purchase Bosch accessories, cleaners & parts please visit www.bosch-home.com/us/store or call 1-800-944-2904 (Mon to Fri 5 am to 6 pm PST, Sat 6 am to 3 pm PST).

Notes: All height, width and depth dimensions are shown in inches. BSH reserves the absolute and unrestricted right to change product materials and specifications, at any time, without notice. Consult the product's installation instructions for final dimensional data and other details prior to making cutout.

Warranties: Please see Use & Care manual or Bosch website for statement of limited warranty.