
# 36" Gas Cooktop

300 Series - Stainless Steel NGM3650UC





**NGM3650UC** Stainless Steel

The 300 Series gas cooktops are engineered to deliver perfect results with minimal effort.

#### **Features & Benefits**

Five powerful highefficiency gas burners allow you to cook multiple dishes at once.

Powerful 16,000 BTU burner for boiling, searing and stir-frying.

FlameSafe® thermocouple sensing device will switch off the supply of gas if flame temporarily extinguishes.

Porcelain enamel on cast iron grates.

| General Properties                      |   |
|---|---|
| No. of burners                          | 5   |
| Knob color                              | Stainless steel appearance                              |
| Control location                        | Front-center  |
| Sealed burners                          | Yes   |
| Valves                                  | Gas   |
| Ignition system                         | Electronic;<br>thermocouple<br>flame monitor<br>control |
| Cooktop surface<br>material             | Stainless steel   |
| Grate material                          | Cast iron   |
| Grate features                          | Continuous grates                                       |
| <b>Element Performance</b>              |   |
| Total BTU load (NG / LP)                | 40,410 / 40,410   |
| Power of front left<br>burner (NG / LP) | 3,400 / 3,400   |
| Power of back left<br>burner (NG / LP)  | 6,000 / 6,000   |
| Power of center burner (NG / LP)        | 16,000 / 16,000   |
| Power of back right burner (NG / LP)    | 9,010 / 9,010   |
| Power of front right burner (NG / LP)   | 6,000 / 6,000   |

| Technical Details  |  |
|--|--|
| Circuit breaker  | 15 A   |
| Volts  | 120 V  |
| Frequency  | 60 Hz  |
| Plug type  | 3-prong  |
| Power cord length  | 40"  |
| Energy source  | Natural Gas<br>(factory set)                     |
| Convertible to LP (kit required)   | Yes  |
| Dimensions & Weight  |  |
| Difficusions & Weight  |  |
| Overall appliance dimensions (HxWxD)   | 4" x 36" x 20 1/2"                               |
| Overall appliance  | 4" x 36" x 20 1/2"<br>2" x 33 1/2" x<br>19 5/16" |
| Overall appliance dimensions (HxWxD)  Required cutout size   | 2" x 33 1/2" x                                   |
| Overall appliance dimensions (HxWxD)  Required cutout size (HxWxD)  Minimum distance from  | 2" x 33 1/2" x<br>19 5/16"                       |
| Overall appliance dimensions (HxWxD)  Required cutout size (HxWxD)  Minimum distance from counter front  Minimum distance from           | 2" x 33 1/2" x<br>19 5/16"<br>1 7/8"             |
| Overall appliance dimensions (HxWxD)  Required cutout size (HxWxD)  Minimum distance from counter front  Minimum distance from rear wall | 2" x 33 1/2" x<br>19 5/16"<br>1 7/8"             |





\*To be fully ADA compliant, these units must be installed according to ADA guidelines. Please check current ADA requirements for guidance on installation.

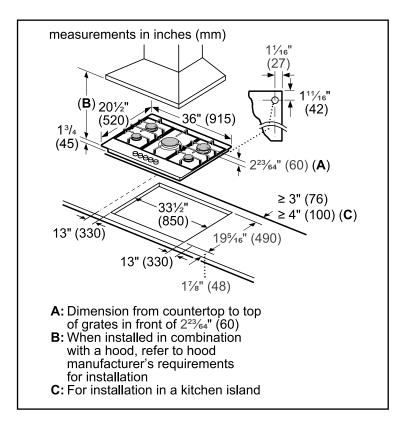
Accessories: To purchase Bosch accessories, cleaners & parts please visit www.bosch-home.com/us/store or call 1-800-944-2904 (Mon to Fri 5 am to 6 pm PST). Sat 6 am to 3 pm PST). Notes: All height, width and depth dimensions are shown in inches. BSH reserves the absolute and unrestricted right to change product materials and specifications, at any time, without notice. Consult the product's installation instructions for final dimensional data and other details prior to making cutout.

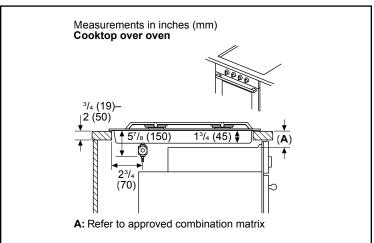
## 36" Gas Cooktop

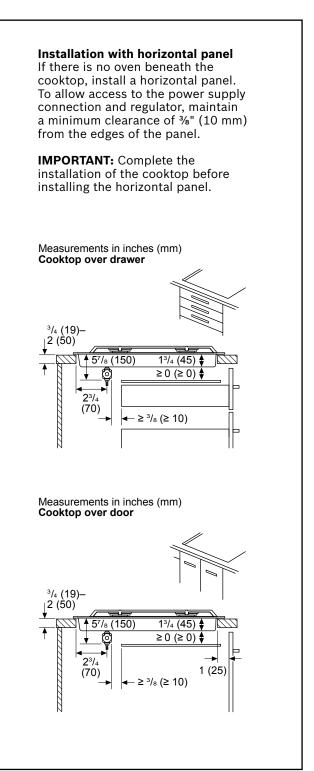
300 Series - Stainless Steel NGM3650UC



### **Installation Details**







Accessories: To purchase Bosch accessories, cleaners & parts please visit www.bosch-home.com/us/store or call 1-800-944-2904 (Mon to Fri 5 am to 6 pm PST, Sat 6 am to 3 pm PST).

Notes: All height, width and depth dimensions are shown in inches. BSH reserves the absolute and unrestricted right to change product materials and specifications, at any time, without notice. Consult the product's installation instructions for final dimensional data and other details prior to making cutout.

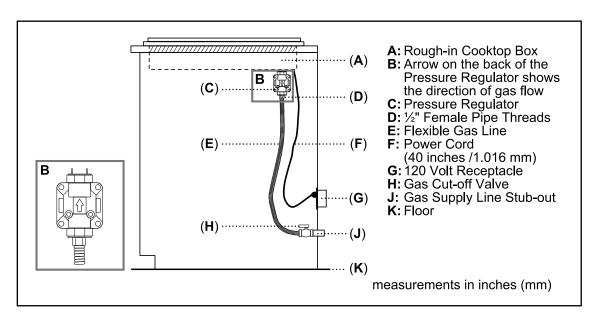
Warranties: Please see Use & Care manual or Bosch website for statement of limited warranty.

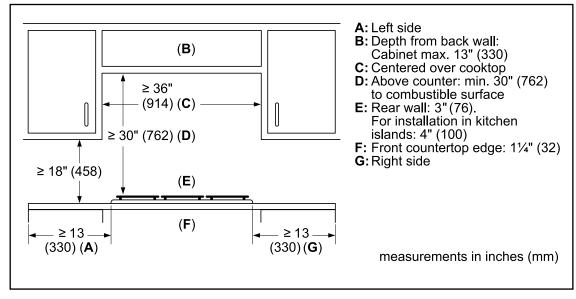
## 36" Gas Cooktop

300 Series - Stainless Steel NGM3650UC



### **Installation Details**





Accessories: To purchase Bosch accessories, cleaners & parts please visit www.bosch-home.com/us/store or call 1-800-944-2904 (Mon to Fri 5 am to 6 pm PST, Sat 6 am to 3 pm PST).

Notes: All height, width and depth dimensions are shown in inches. BSH reserves the absolute and unrestricted right to change product materials and specifications, at any time, without notice. Consult the product's installation instructions for final dimensional data and other details prior to making cutout.

Warranties: Please see Use & Care manual or Bosch website for statement of limited warranty.