18" Recessed Handle ADA Compliant Dishwasher



300 Series - Stainless Steel SPE53U55UC



SPE53U55UC Stainless Steel

Also available in:

White SPE53U52UC Black SPE53U56UC

The 18" wide dishwasher perfectly fits in compact spaces.

Features & Benefits

46 dBA: dishwasher runs quietly so your kitchen conversations aren't interrupted.

The RackMatic® adjustable upper rack can be lifted and lowered to accommodate taller dishes.

Precision spray arms aim water directly at dishes for the ultimate clean while minimizing noise.

The AquaStop Plus® premium leak protection system contains leaks through a precisely engineered tub and dual sensor system.

General Properties	
Number of wash cycles	4
Number of options	4
dBA	46
Third rack	No
Rack adjustability	RackMatic®
Tub material	Stainless steel
Control type	Buttons
Concealed water heating element	Yes
Leak protection system	24/7 AquaStop® Plus
Water softener	Yes
Five-level wash	Yes
ChildLock	Yes
Special features	24h delay start timer
Efficiency	
Water usage per cycle	2.9
Energy efficiency class	Tier 1
ENERGY STAR® qualified	Yes

ChildLock	Yes
Special features	24h delay start timer
Efficiency	
Water usage per cycle	2.9
Energy efficiency class	Tier 1
ENERGY STAR® qualified	Yes
Total annual energy consumption (kWh)	259 kWh
Total annual water consumption (g)	623.5
Capacity	
Number of place settings	9

Technical Details		
Watts (W)	1440 W	
Current (A)	12 Amps	
Volts (V)	120 V	
Frequency (Hz)	60 Hz	
Power cord length - Install length from corner of unit	67"	
	45"	
Minimum water pressure (lb/sin)	7	
Length inlet hose (in)	65"	
Length outlet hose (in)	80 5/8"	
Dimensions & Weight		
Overall appliance dimensions (HxWxD)(in)	32 1/16" x 17 5/8" x 22 9/16"	
Required cutout size (HxWxD) (in)	32 1/8" x 17 3/4" x 24"	
Adjustable feet	Yes	
Net weight (lbs)	72 lbs	
Accessories-Optional		
Junction Box	SMZPCJB1UC	
Dishwasher Softener Salt (4.4 lbs)	SGZ9091UC	
Dishwasher Drain Hose Extension 76 3/4"	SGZ1010UC	
Accessory Kit	SMZ5000	
Hinge for 4" Toekick Height Installation	SMZ5003	
Edge Protector	SMZEP001UC	









Accessories: To purchase Bosch accessories, cleaners & parts please visit www.bosch-home.com/us/store or call 1-800-944-2904 (Mon to Fri 5 am to 6 pm PST, Sat 6 am to 3 pm PST).

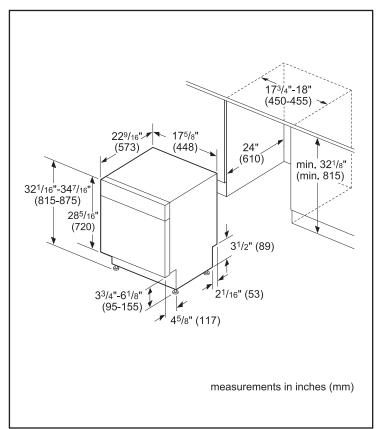
Notes: All height, width and depth dimensions are shown in inches. BSH reserves the absolute and unrestricted right to change product materials and specifications, at any time, without notice. Consult the product's installation instructions for final dimensional data and other details prior to making cutout.

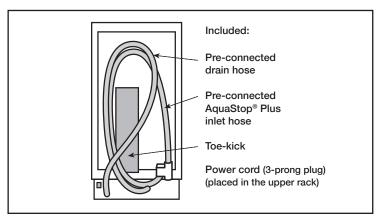
18" Recessed Handle ADA Compliant Dishwasher

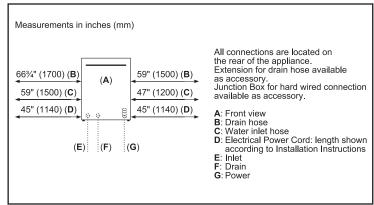


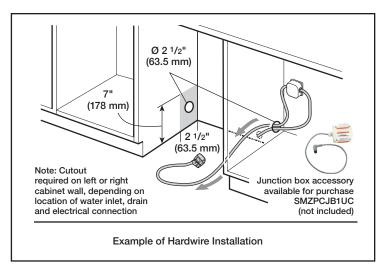
300 Series - Stainless Steel SPE53U55UC

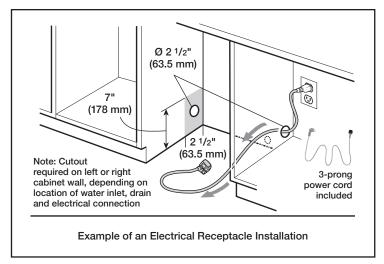
Installation Details











Accessories: To purchase Bosch accessories, cleaners & parts please visit www.bosch-home.com/us/store or call 1-800-944-2904 (Mon to Fri 5 am to 6 pm PST, Sat 6 am to 3 pm PST).

Notes: All height, width and depth dimensions are shown in inches. BSH reserves the absolute and unrestricted right to change product materials and specifications, at any time, without notice. Consult the product's installation instructions for final dimensional data and other details prior to making cutout.

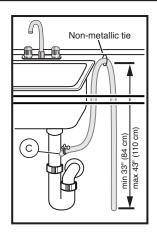
Warranties: Please see Use & Care manual or Bosch website for statement of limited warranty.

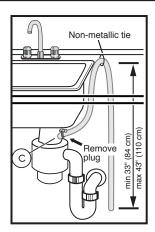
18" Recessed Handle ADA Compliant Dishwasher



300 Series - Stainless Steel SPE53U55UC

Installation Details





Note: Plumbing installations will vary - refer to local codes. Drain hose included is 79" (201 cm) and can be extended to a maximum of 155 3/4" (396 cm).

Always use the approved drain hose extension kit (SGZ1010UC).

Ensure a portion of the drain hose is raised between min. 33" (84 cm) and max. 43" (110 cm) above the cabinet floor.