

GENERAL

Highest guality sink formed of #18 gauge, type 304 (18-8) nickel bearing stainless steel. Self-rimming.

DESIGN FEATURES

LR(Q) Bowl Depth: 8-1/8".

LRAD(Q) Bowl Depth: 5-1/2", 6" or 6-1/2".

Coved Corners: 1-3/4" vertical and horizontal radius.

Bowl Recess: 3/8" drop ledge with a raised faucet deck.

Finish: Exposed surfaces are hand blended to a lustrous highlighted satin finish.

Underside: LR(Q)3322 is fully protected by Sound Guard[®] undercoating to dampen sound and prevent condensation. LRAD(Q)3322 is fully undercoated to dampen sound and prevent condensation.

OTHER

LR(Q)3322 Drain Openings: 3-1/2" and centered in bowls as illustrated.

LRAD(Q)3322 Drain Openings: 3-1/2" and located centered left-to-right and off-center front-to-back as illustrated.

NOTE: Unless otherwise specified, sink is furnished with 4 faucet holes as shown.

OPTIONAL ACCESSORIES

Rinsing Baskets: LKWRB1316SS or LKWERBSS. Utensil Caddy for Rinsing Basket: LKWUCSS. Bottom Grids: LKWBG1316SS for LR(Q)3322, LKWOBG1316SS for LRAD(Q)3322.

Cutting Boards: CB1613, CB1713, CBR1316 or CBS1316.

These sinks comply with ASME A112.19.3.



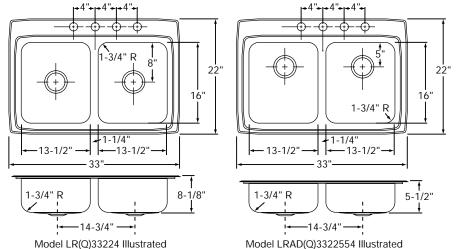
These sinks are listed by the International Association of Plumbing and Mechanical Officials as meeting the
requirements of the Uniform Plumbing Code.

SINK DIMENSIONS (INCHES)*

U-Channel Model	Quick-Clip® Model	Overall		Inside Bowl			Cutout in Countertop (1 ¹ /2" Radius Corners)		No. of 11/2" Dia. Faucet Holes	31/2" Drain" Opening (see above	Minimum Cabinet
Number	Number	L	W	L	W	D	L	W	4" Center	for details)	Size
LR3322	LRQ3322	33	22	131/2	16	8 1/8	323/8	213/8	1, 2, MR2, 3, 4 or 5	Centered	36
LRAD3322	LRADQ3322	33	22	13 ¹ /2	16	**	323/8	21 ³ /8	1, 2, MR2, 3, 4 or 5	Off-Centered	36

*Length is left to right. Width is front to back.

**Available in 5-1/2", 6" and 6-1/2" depths. Please consult your sales representative for other depths or modifications



THIS PRODUCT, AS CONSTRUCTED IS SUBJECT TO INTERPRETATION OF A.D.A. REQUIREMENTS. THE UNOBSTRUCTED KNEE SPACE REQUIRED TO SATISFY A.D.A. STANDARDS MAY NOT BE DESIRABLE.

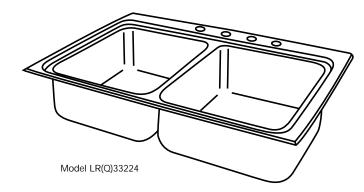
This specification describes an Elkay product with design, quality and functional benefits to the user. When making a comparison of other producers' offerings, be certain these features are not

Model LRAD(Q)3322554 Illustrated

ALL DIMENSIONS IN INCHES, TO CONVERT TO MILLIMETERS MULTIPLY BY 25.4.

overlooked

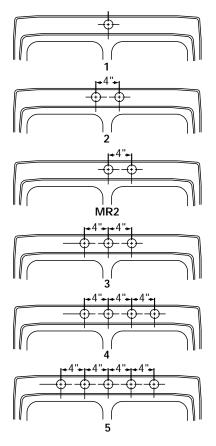
In keeping with our policy of continuing product improvement, Elkay reserves the right to change product specifications without notice



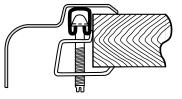
2222 Camden Court Oak Brook, IL 60523 Printed in U.S.A. ©2007 Elkay (Rev. 3/07) 1-160C



HOLE DRILLING CONFIGURATIONS



U-Channel Type Mounting System



Quick-Clip® Mounting System

