



## **GENERAL**

Highest quality sink seamlessly formed of #18 gauge, type 304 (18-8) nickel bearing stainless steel. Self-rimming.

## **DESIGN FEATURES**

LR(Q) Bowl Depth: 8" (LR[Q]2521), 7-1/2" (LR[Q]1919), 7-5/8" (all others).

Coved Corners: 1-3/4" vertical and horizontal radius.

Bowl and Faucet Deck Recess: 3/16" below outside edge of sink.

Finish: Exposed surfaces are hand blended to a lustrous highlighted satin finish.

Underside: Fully undercoated to dampen sound and prevent condensation. LR(Q)2521 is fully protected by heavy duty Sound Guard® undercoating.

### **OTHER**

Drain Opening: 3-1/2".

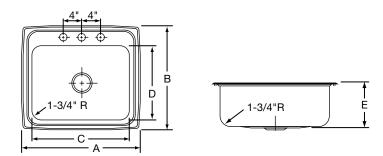
NOTE: Unless otherwise specified, models with one, two, three or OS4 faucet hole option are furnished with 3 faucet holes as shown; models with choice of one, two, three, four or five faucet hole option are furnished with 4 faucet holes standard.

Model LR(Q)22193

## **SINK DIMENSIONS (INCHES)\***

U-Channel	Quick-Clip® Model Number	Overall L W		Inside Bowl			Cutout in Countertop (1¹/2" Radius Corners)		No. of 1 <sup>1</sup> /2" Dia.	Minimum	Ship.
Model Number		A	B	C	D	E	L	W	Faucet Holes 4" Center	Cabinet Size	Wt. Lbs.
LR1316	LRQ1316	13	16	10	10	75/8	12 <sup>3</sup> /8	153/8	1, 2, MR2 or 3	18	91/2
LR1517	LRQ1517	15	171/2	12	12	75/8	143/8	16 <sup>7</sup> /8	1, 2, MR2 or 3	18	10
LR1522	LRQ1522	15	22	111/2	16	75/8	143/8	213/8	1, 2, MR2 or 3	18	12
LR1716	LRQ1716	17	16	14	10	75/8	16 <sup>3</sup> /8	15 <sup>3</sup> /8	1, 2, MR2, 3 or OS4	21	12
LR1720	LRQ1720	17	20	14	14	75/8	16 <sup>3</sup> /8	193/8	1, 2, MR2, 3 or OS4	21	12
LR1722	LRQ1722	17	22	131/2	16	75/8	16 <sup>3</sup> /8	213/8	1, 2, MR2, 3 or OS4	21	13
LR1918	LRQ1918	19	18	16	111/2	75/8	18 <sup>3</sup> /8	173/8	1, 2, MR2, 3 or OS4	24	13
LR1919	LRQ1919	19¹/:	2 19	16	131/2	71/2	187/8	183/8	1, 2, MR2, 3 or OS4	24	13
LR2022	LRQ2022	191/:	2 22	16	16	75/8	187/8	213/8	1, 2, MR2, 3 or OS4	24	141/2
LR2219	LRQ2219	22	191/2	18	14	75/8	213/8	187/8	1, 2, MR2, 3, 4 or 5	27	13
LR2222	LRQ2222	22	22	19	16	75/8	213/8	213/8	1, 2, MR2, 3, 4 or 5	27	13
LR2521	LRQ2521	25	211/4	21	15 <sup>3</sup> / <sub>4</sub>	8	243/8	205/8	1, 2, MR2, 3, 4 or 5	30	15
LR3122	LRQ3122	31	22	28	16	75/8	303/8	213/8	1, 2, MR2, 3, 4 or 5	36	19
LRS3322	LRSQ3322	33	22	28	16	75/8	323/8	213/8	1, 2, MR2, 3, 4 or 5	36	19 <sup>1</sup> / <sub>2</sub>

<sup>\*</sup>Length is left to right. Width is front to back.



## ALL DIMENSIONS IN INCHES, TO CONVERT TO MILLIMETERS MULTIPLY BY 25.4.

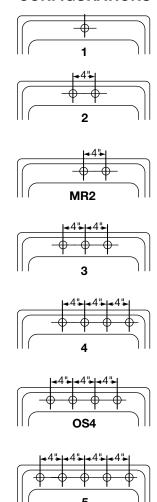
In keeping with our policy of continuing product improvement, Elkay reserves the right to change product specifications without notice.

This specification describes an Elkay product with design, quality and functional benefits to the user. When making a comparison of other producers' offerings, be certain these features are not overlooked.

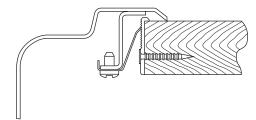
www.elkayusa.com



# HOLE DRILLING CONFIGURATIONS







**U-Channel Type Mounting System** 

