



#### **GENERAL**

Highest quality sink bowl seamlessly formed of #18 gauge, type 304 (18-8) nickel bearing stainless steel. Self-rimming.

#### **DESIGN FEATURES**

Bowl Depths: 6-1/8" [BLR(Q)1560 and LMR2013], 7-1/8" [all others].

Coved Corners: 1-3/4" vertical and horizontal radius. LMR2013 has 3" vertical and 1-3/4" horizontal radius.

Bowl and Faucet Deck Recess: 3/16" below outside edge of sink.

Finish: Exposed surfaces are hand blended to a lustrous highlighted satin finish.

Underside: Fully undercoated to dampen sound and prevent condensation.

These sinks comply with ANSI Standard A112.19.3M.

### **SINK PACKAGES**

**BLH15C** Package includes:

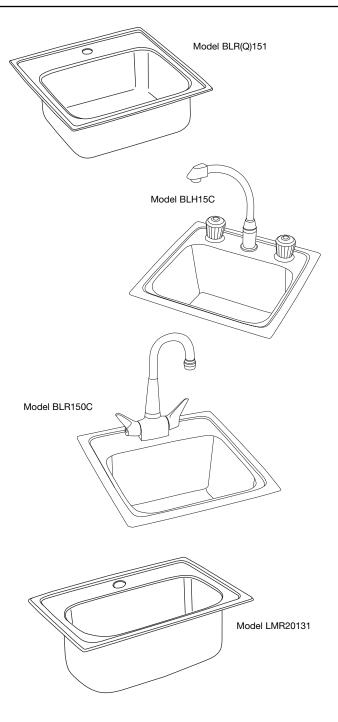
- (1) BLR15 Sink.
- (1) LKA2438 Hi-Arc® two-handle bar faucet with 9" high (deck to aerator) contemporary swing spout.
- (1) LK36 Small basket strainer for 2" drain outlets.

**BLR150C** Package includes:

- (1) BLR15 Sink.
- (1) **LK2223** Deluxe two-handle bar faucet with 9-7/8" high (deck to aerator) traditional swing spout.
- (1) LK36 Small basket strainer for 2" drain outlets.

#### **OTHER**

Drain Openings: 3-1/2" [BLR(Q)1516 and LMR2013], 2" [all others]. NOTE: Unless otherwise specified, sink is furnished with 1 faucet hole as shown.



SEE OTHER SIDE FOR PRODUCT DIMENSIONS.

ALL DIMENSIONS IN INCHES, TO CONVERT TO MILLIMETERS MULTIPLY BY 25.4.

In keeping with our policy of continuing product improvement, Elkay reserves the right to change product specifications without notice.

This specification describes an Elkay product with design, quality and functional benefits to the user. When making a comparison of other producers' offerings, be certain these features are not overlooked.

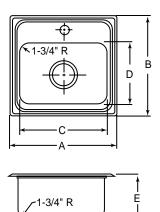
# Lustertone® Hospitality Sinks and Sink Packages



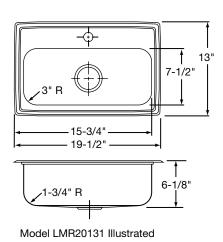
## **SINK DIMENSIONS (INCHES)\***

		Overall		Inside Bowl			Cutout in Countertop (11/2" Radius		No. of 11/4" or 11/2" Dia.		
U-Channel Model	del Model	L	W	L	W	D	Corners)		Faucet Holes	Minimum Cabinet	Ship. Wt.
Number		Α	В	C	D	E	L	W	4" Centers	Size	Lbs.
BLH15C	_	15	15	12	91/4	71/8	143/8	143/8	3	18	11 <sup>1</sup> / <sub>2</sub>
BLR150C	_	15	15	12	91/4	71/8	14 <sup>3</sup> /8	14 <sup>3</sup> /8	1	18	12
BLR15	BLRQ15	15	15	12	91/4	71/8	143/8	143/8	1, 2, MR2 or 3	18	7
BLR1516	BLRQ1516	15	15	12	91/4	71/8	143/8	143/8	1, 2, MR2 or 3	18	7
BLR1560	BLRQ1560	15	15	12	91/4	61/8	14 <sup>3</sup> /8	14 <sup>3</sup> /8	1, 2, MR2 or 3	18	7
LMR2013	_	19 <sup>1</sup> / <sub>2</sub>	13	15 <sup>3</sup> / <sub>4</sub>	71/2	61/8	18 <sup>7</sup> /8	123/8	1, 2, MR2 or 3	24	81/2

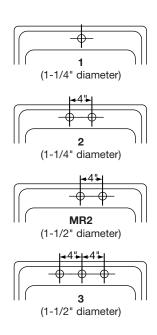
<sup>\*</sup>Length is left to right. Width is front to back.



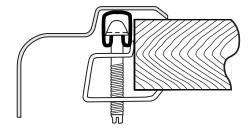
Model BLR151 Illustrated











Quick-Clip® Mounting System

