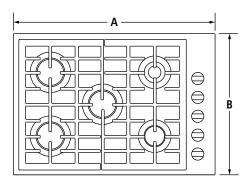
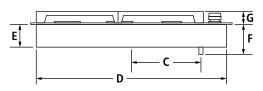
30" GAS COOKTOP JGC7530B – 30" x 51/4" x 21"

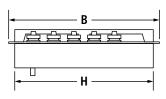
PRODUCT DIMENSIONS



TOP VIEW



FRONT VIEW

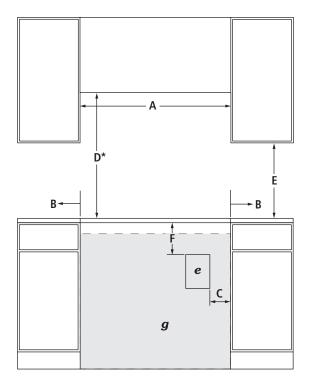


SIDE VIEW

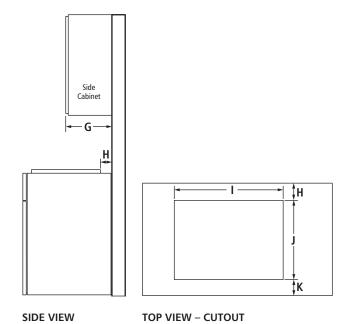
MOI	MODEL # JGC753		530B
		in	cm
Α	Overall width	30	76.2
В	Overall depth	21	53.3
C	Center of cooktop to center of gas inlet	12	30.5
D	Width of recessed cooktop	291/4	74.3
Е	Height of recessed cooktop	31/4	8.3
F	Height from gas inlet to countertop	51/4	13.3
G	Height with grates	1 1/4	3.2
Н	Depth of recessed cooktop	201/4	51.4

30" GAS COOKTOP JGC7530B – 30" x 51/4" x 21"

OPENING/CLEARANCE DIMENSIONS



FRONT VIEW



MODEL #		JGC7530B	
		in	cm
Α	Width of combustible area above cooking surface (min.)	30	76.2
В	Width from cooktop to fixed wall or other combustible material (min.)	6	15.2
С	Width to outer edge of outlet (max.)	24	61.0
D*	Height to bottom of uncovered wood or metal cabinet above cooking surface (min.)	30	76.2
E	Height to bottom of uncovered wood or metal cabinet (min.)	18	45.7
F	Height to top edge of outlet (min.)	51/2	14.0
G	Depth of upper cabinet (recommended)	13	33.0
Н	Depth from cutout to wall (min.)	25/16	5.9
1	Width of cutout	29¾	74.6
J	Depth of cutout	203//8	51.8
K	Depth from cutout to front of countertop	25/16	5.9
e	Recommended electrical access location		
g	Recommended gas supply line location		

*Dimension can be reduced by 6" (15.2 cm) when bottom of wood or metal cabinet is covered by not less than ¼" (0.6 cm) flame retardant millboard covered with not less than No. 28 MSG sheet metal, 0.015" (0.4 mm) stainless steel, 0.024" (0.6 mm) aluminum or 0.020" (0.5 mm) copper. If installing a hood or microwave hood combination above the cooktop, follow the hood or microwave hood combination instructions for dimensional clearances above the cooking surface.

GAS REQUIREMENTS

Natural Gas

This cooktop is factory-set for use with natural gas.

LP Gas Conversion

Conversion must be done by a qualified service technician. To convert to LP gas, use an LP gas conversion kit.

ELECTRICAL REQUIREMENTS

120 volt, 60 Hz, AC only, 15-amp fused, electrical circuit is required. A time-delay fuse or dedicated circuit is recommended.

LOCATION REQUIREMENTS

- To ensure cooktop base clearance, cabinet side walls need to be wider than the cutout.
- If cabinet has a drawer, allow a 4" (10.2 cm) minimum clearance between countertop and top of drawer. Drawer depth may need to be shortened to avoid interfering with the regulator.

