

### STANDARD FEATURES



- Available in 30", 36", and 42" widths
- Horizon<sup>TM</sup> hood with spring-assisted hinges to hold at desired heights\*
- Motion activated Stadium<sup>TM</sup> halogen under-hood lighting\*
- Multi-purpose built-in ceramic infrared rotisserie / searing / finishing burner\* from 12,000 to 18,000 Btu/hour (depending on model) with simple touch on function
- High performance 321SS TrellisTM tubular burner at 25,000 Btu/hour each\*
- 5/16" thick DiamondCutTM lasered in-house stainless steel grate\*








- High performance variable ceramic infrared sear burner at 25.000 Btu/hour each
- Symmetrical flip to clean radiant tray with monogrammed ceramic briquettes\*
- 525 square inch total grilling surface for 30" model. 653 square inch total grilling surface for 36" model. 782 square inch total grilling surface for 42" model.
- Warming rack 189 square inches for the 30", 236 square inches for the 36" and 282 square inches for the 42" unit.
- Concealed chain driven whisper quiet rotisserie motor system with a single speed, 6 rpm, 50 in-lbs motor
- Marquise<sup>TM</sup> accented control panel and hood handle with commercial grade end caps
- 5/16" thick DiamondCut™ lasered in-house stainless steel warming rack with 3 vertical positions. Concealed storage when not in use.
- · Hot surface ignition system with lighting assist function
- Lifetime warranty on welded body, DiamondCut™ grates and warming racks, Trellis™ burners, variable sear burners, and rotisserie burner

Infinite position monogrammed removable smoker and handle for wood chips or smoker pellets

Multi-Purpose Ceramic Infrared Rotisserie



- Heavy gauge welded body construction
- · LED front control panel lighting with simple touch on function
- Monogrammed temperature gauge with cooking zone markings
- · Stainless steel removable drip tray for ease of cleaning
- · Zamak die-cast knobs, burner indicators and bezels
- Porcelain broiling pan with stainless steel rotisserie spit and forks

### **OPTIONS & ACCESSORIES**

- Natural Gas (NG) or Liquid Propane (LP)
- Twelve (12) Hestan signature color finishes
- High altitude kit
- Gas converstion kits (NG/LP)

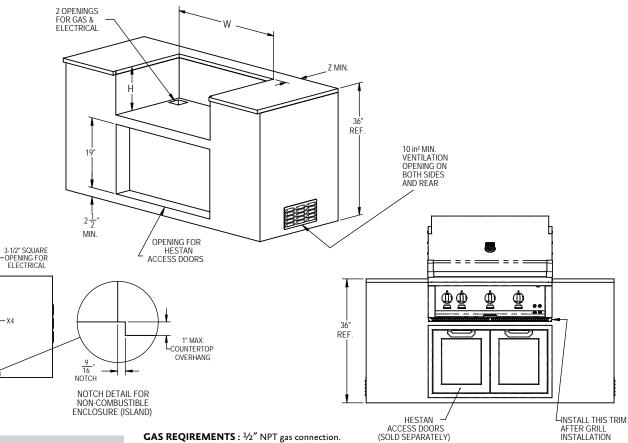
36" Model Shown

- · Carbon Fiber Vinyl Cover
- \* = patent pending



3-1/2" SQUARE

GAS SUPPLY



| INSULATED JACKETS |                       |         |         |                       |          |          |          |                                  |         |
|-------------------|-----------------------|---------|---------|-----------------------|----------|----------|----------|----------------------------------|---------|
| Model<br>Number   | Description           | W (in.) | D (in.) | H (in.)               | X1 (in.) | X2 (in.) | X3 (in.) | X4 (in.)                         | Z (in.) |
| AGIJ30            | Insulated Jacket, 30" | 35      | 25-1/8  | 12-13/16              | 4-3/16   | 3 - 1/8  | 1-1/2    | 3- <sup>13</sup> /16             | 3 - 7/8 |
| AGIJ36            | Insulated Jacket, 36" | 41      | 25-1/8  | 12- <sup>13</sup> /16 | 4-3/16   | 3 - 1/8  | 1-1/2    | 3- <sup>13</sup> / <sub>16</sub> | 3 - 7/8 |
| AGIJ42            | Insulated Jacket, 42" | 47      | 25-1/8  | 12- <sup>13</sup> /16 | 4-3/16   | 3 - 1/8  | 1-1/2    | 3-13/16                          | 3 -7/8  |

Z MIN.

TOP VIEW

**GAS REQIREMENTS**: ½" NPT gas connection. Minimum gas supply is 7" water column for natural gas and 11" for propane. Operating pressure at the manifold is 4" water column for natural gas and 10" for propane. All units require a regulated gas supply.

### **ELECTRICAL REQUIREMENTS:**

120V, 60Hz, 6 amps



Hestan Outdoor products are approved for outdoor use only. Hestan Commercial Corporation reserves the right to change materials and specifications without notice. Specify type of gas when ordering.

| Built - In                      | Description        |         | —————————————————————————————————————— |         |          |          |          |          | Total                           |        |
|---------------------------------|--------------------|---------|--|---------|----------|----------|----------|----------|---------------------------------|--------|
| Models                          |                    | W (in.) | D (in.)                                | H (in.) | X1 (in.) | X2 (in.) | X3 (in.) | X4 (in.) | Z (in.)                         | Btu's  |
| G_BR30-NG / -LP                 | 30" Grill Built-in | 29      | 23- <sup>1</sup> /2                    | 12      | 1-3/16   | 1-1/2    | 1/4      | 13/16    | 5 - <sup>1</sup> / <sub>2</sub> | 62000  |
| G_BR36-NG / -LP                 | 36" Grill Built-in | 35      | 23-1/2                                 | 12      | 1-3/16   | 1-1/2    | 1/4      | 13/16    | 5 - <sup>1</sup> /2             | 89000  |
| G_BR42-NG / -LP                 | 42" Grill Built-in | 41      | 23- <sup>1</sup> /2                    | 12      | 1-3/16   | 1-1/2    | 1/4      | 13/16    | 5 - <sup>1</sup> / <sub>2</sub> | 118000 |
| _= specify burner configuration |                    |         |  |         |          |          |          |          |                                 |        |



COUNTERTOP

OVERHANG

NOTCH DETAIL FOR COMBUSTIBLE

**ENCLOSURE (ISLAND)** 

WITH INSULATION JACKÉT











### STANDARD FEATURES

- Available in 30", 36", and 42" widths
- MarquiseTM paneled fold-down side shelves for extra work space
- 2-door or 1-door + 2-drawer configurations
- Recessed MarquiseTM accented panels with commercial grade handles





• Full extension drawer slides with soft close capability

- Soft close door hinges with alignment adjustability
- Commercial grade gray casters with 360 degrees of maneuverability for the smoothest cart movement
- Standard pullout tray with slides to store LP gas tank





Colors Available



### **OPTIONS & ACCESSORIES**

- Optional 12" side mount double side burner with DiamondCutTM grate and stainless steel cover with 20,000 Btu/hour brass front burner and 10,000 Btu/hour brass rear burner
- Twelve (12) Hestan signature color finishes
- Carbon Fiber Vinyl Cover





### 30" Tower Cart Options





### 36" Tower Cart Options





### 42" Tower Cart Options



All Models Shown With Side Burners





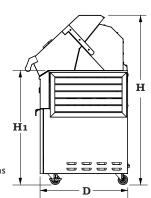


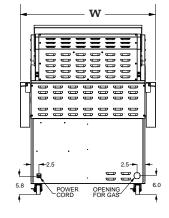




| All<br>Models      | Description                    |                     | Overal<br>x D(in.) |                      | H1 (in.)            | with<br>Side Burner<br>(W in.) | w/ Side Burner<br>and Side Shelf<br>(W in.) |
|--------------------|--------------------------------|---------------------|--------------------|----------------------|---------------------|--------------------------------|---|
| GCD30              | 30" Double Door Tower Cart     | 36- <sup>3</sup> /4 | 29-3/8             | 53- <sup>9</sup> /16 | 35 <sup>-1</sup> /8 | 45 <sup>-3</sup> /8            | 48- <sup>3</sup> /4                         |
| GCR30              | 30" Door and Drawer Tower Cart | 36- <sup>3</sup> /4 | 29-3/8             | 53-%16               | 35 <sup>-1</sup> /8 | 45 <sup>-3</sup> /8            | 48- <sup>3</sup> /4                         |
| GCD <sub>3</sub> 6 | 36" Double Door Tower Cart     | 42-3/4              | 29-3/8             | 53 <sup>-9</sup> /16 | 35 <sup>-1</sup> /8 | 51- <sup>3</sup> /8            | 54- <sup>3</sup> /4                         |
| GCR <sub>3</sub> 6 | 36" Door and Drawer Tower Cart | 42-3/4              | 29-3/8             | 53 <sup>-9</sup> /16 | 35 <sup>-1</sup> /8 | 51- <sup>3</sup> /8            | 54- <sup>3</sup> /4                         |
| GCR <sub>42</sub>  | 42" Door and Drawer Tower Cart | 48-3/4              | 29-3/8             | 53- <sup>9</sup> /16 | 35 <sup>-1</sup> /8 | 57- <sup>3/</sup> 8            | 60-3/4                                      |

Hestan Outdoor products are approved for outdoor use only. Hestan Commercial Corporation reserves the right to change materials and specifications without notice.











phone 888.905.7463

3375 E. La Palma Ave., Anaheim, CA 92806




. ₩.HESTAN

- Horizon<sup>TM</sup> hood with spring-assisted hinges to hold at desired heights\*
- Motion activated Stadium<sup>TM</sup> halogen under-hood lighting\*
- · Multi-purpose built-in ceramic infrared rotisserie / searing / finishing burner\* from 12,000 to 18,000 Btu/hour (depending on model) with simple touch on function
- High performance 321SS TrellisTM tubular burner at 25,000 Btu/hour each\*
- 5/16" thick DiamondCutTM lasered in-house stainless steel grate\*





Under-Hood Lighting



Multi-Purpose Ceramic Infrared Rotisserie



• High performance variable ceramic infrared sear burner at 25,000 Btu/hour each

- Symmetrical flip to clean radiant tray with monogrammed ceramic briquettes\*
- 525 square inch total grilling surface for 30" model. 653 square inch total grilling surface for 36" model. 782 square inch total grilling surface for 42" model.
- Available in 48", 54", and 60" widths
- 12" built-in double side burners or stainless steel worktop with storage drawer
- MarquiseTM accented panels, side cart handle, and commercial end caps
- Flip-down front panel with commercial grade handle for access to gas tank and pullout tool storage drawer
- Standard pullout tray for LP gas tank through rear access door
- Left side MarquiseTM paneled fold-down side shelf for extra work space
- Extra-large gray front wheels and commercial grade gray casters with 360 degrees of maneuverability for the smoothest cart movement





Pull Out Tank Shelf



- Double side burners: 20.000 Btu/hour brass front burner and 10,000 Btu/hour brass rear burner
- 5/16" thick DiamondCut™ grate
- · Sealed burner bowl with drain tube for easy cleaning
- Electronic spark ignition system with re-ignition capability
- · LED lighting on front control panel
- 120V, 60Hz, 7 amp
- Please refer to Built-In Grills and Side Burner spec sheets for additional features



Model number as shown

GABR36CX2-LP



### Shown with side burner



### **OPTIONS & ACCESSORIES**

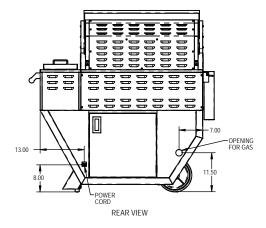
- Natural Gas (NG) or Liquid Propane (LP)
- Twelve (12) Hestan signature color finishes
- High Altitude Kit
- Gas conversion kits (NG/LP)
- Carbon Fiber Vinyl Cover

| All Models                     | Description   | Overall Dims W(in.) x D(in.) x H(in.)  | Total<br>Btu's |
|--------------------------------|---|--|----------------|
| G_BR3oCX-NG / -LP              | 48" Freestanding Deluxe Grill with Worktop / Drawer   | 48- <sup>3</sup> / <sub>4</sub> 32- <sup>1</sup> / <sub>2</sub> 53- <sup>9</sup> / <sub>16</sub> | 62000          |
| G_BR30CX2-NG / -LP             | 48" Freestanding Deluxe Grill with Double Side Burner | 48- <sup>3</sup> / <sub>4</sub> 32- <sup>1</sup> / <sub>2</sub> 53- <sup>9</sup> / <sub>16</sub> | 92000          |
| G_BR <sub>3</sub> 6CX-NG / -LP | 54" Freestanding Deluxe Grill with Worktop / Drawer   | 54 <sup>-3</sup> /4 32 <sup>-1</sup> /2 53 <sup>-9</sup> /16                                     | 89000          |
| G_BR36CX2-NG / -LP             | 54" Freestanding Deluxe Grill with Double Side Burner | 54 <sup>-3</sup> / <sub>4</sub> 32 <sup>-1</sup> / <sub>2</sub> 53 <sup>-9</sup> / <sub>16</sub> | 119000         |
| G_BR <sub>42</sub> CX-NG / -LP | 60" Freestanding Deluxe Grill with Worktop / Drawer   | 60- <sup>3</sup> /4 32- <sup>1</sup> /2 53- <sup>9</sup> /16                                     | 118000         |
| G_BR42CX2-NG/ -LP              | 60" Freestanding Deluxe Grill with Double Side Burner | 60- <sup>3</sup> / <sub>4</sub> 32- <sup>1</sup> / <sub>2</sub> 53- <sup>9</sup> / <sub>16</sub> | 148000         |

\_= specify burner configuration

A= all Trellis Burners M= Sear and Trellis Burners S= all Sear Burners Hestan Outdoor products are approved for outdoor use only. Hestan Commercial Corporation reserves the right to change materials and specifications without notice. Specify type of gas when ordering.

GAS REQIREMENTS: 1/2" NPT gas connection. Minimum gas supply is 7" water column for natural gas and 11" for propane. Operating pressure at the manifold is 4" water column for natural gas and 10" for propane. All units require a regulated gas supply.









phone 888.905.7463

3375 E. La Palma Ave., Anaheim, CA 92806





### STANDARD FEATURES

• Single or double side sealed burner(s) configurations

• Double side burners: 20,000 Btu/hour brass front burner and 10,000 Btu/hour brass rear burner

• Single side burner: 20,000 Btu/hour brass sealed burner

• 5/16" thick DiamondCut™ grate



Lasered Stainless Steel Grate - 5/16" thick • Sealed burner bowl with drain tube for easy cleaning

- Electronic spark ignition system with re-ignition capability
- LED lighting on front control panel
- Heavy gauge welded body construction
- Stainless steel drip tray for ease of cleaning
- Stainless steel top cover
- Double side burner is mountable to Tower Carts
- 120V, 60Hz, 1 amp



Model shown AGB122-LP





Sealed Burner Bowl



Stainless Cover



**OPTIONS & ACCESSORIES** 

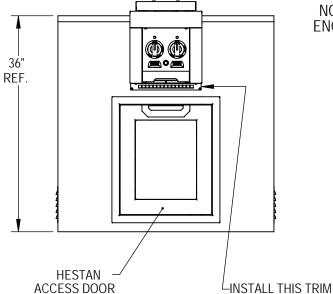
- Natural Gas (NG) or Liquid Propane (LP)
- Twelve (12) Hestan signature color finishes
- High altitude kit
- Gas conversion kits (NG/LP)
- Carbon Fiber Vinyl Cover

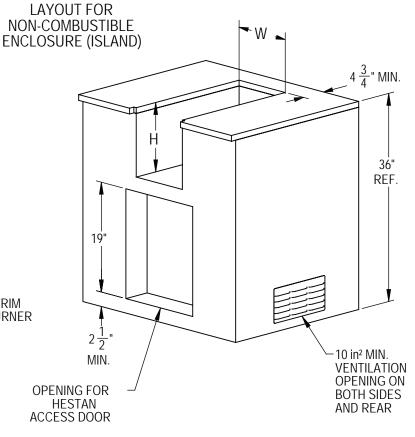






**TOP VIEW** 





**NOTCH** 

**ELECTRICAL REQUIREMENTS**: 120V, 60Hz, 6 amps

**GAS REQIREMENTS**:  $\frac{1}{2}$ " NPT gas connection. Minimum gas supply is 7" water column for natural gas and 11" for propane. Operating pressure at the manifold is 4" water column for natural gas and 10" for propane. All units require a regulated gas supply.



Hestan Outdoor products are approved for outdoor use only. Hestan Commercial Corporation reserves the right to change materials and specifications without notice. Specify type of gas when ordering.

| All Models      | Description                                       | Cut<br>W(in.) | Cutout Dimensions in.) D(in.) H( |    | Total Btu's |
|-----------------|---|---------------|----------------------------------|----|-------------|
| AGB121-NG / -LP | Single Side Burner, Built-in, 12"                 | 11            | 13- <sup>7</sup> /8              | 12 | 20,000      |
| AGB122-NG / -LP | Double Side Burner, Built-In or Cart-Attached 12" | 11            | 24-1/4                           | 12 | 30,000      |





3-1/2" X 5-1/2"

**OPENING FOR** 



AFTER SIDE BURNER

**INSTALLATION** 

1" MAX.

-COUNTERTOP

**OVERHANG** 





### 15" Ice Machine

- · Stainless steel front and sides
- 33-1/2" H x 14-7/8" W x 22-5/8" D
- Up to 22 lbs of total ice storage
- Up to 55 lbs of ice produced per 24 hours
- · Air-cooled, self contained, built-in storage bin
- Produces top hat ice cubes
- · Front in, front out airflow
- · Heavy duty insulation
- Adjustable leveling legs
- Left or right hinged models
- NEMA 5-15 plug
- · Easily disassembled water circuit for easy cleaning
- R-134a refrigerant
- · UL and NSF certified for outdoor use
- Optional drain pump



24" Beer Dispenser

- · Stainless steel front, sides, and
- 34-1/4" H x 23-7/8" W x 24" D
- · 5.2 cubic ft of total storage capacity
- Fits one ½ barrel, one slim ½ slim barrel, or two 1/6 barrels (pony kegs or 5 gal.)
- Single or double faucet
- · CO2 tank, hoses, and fittings
- Door lock
- LED interior lighting
- · Heavy duty insulation
- Temperature control from 33F to 42F
- Digital temperature display
- Variable speed compressor
- · Front-vented, forced-air refrigeration system
- Convertible door design allows all doors the ability to be converted to wood overlay from stainless steel
- · Zero-clearance hinging
- Adjustable leveling legs
- · Left or right hinged models
- GFI electric plug
- · UL certified for outdoor use
- · Optional Caster Kit

# **¾** HESTAN



24" Dual Zone Refrigerator with Wine

- · Stainless steel front, sides, & interior
- · Solid stainless steel or glass front door (Low E, UV-coated glass provides industry leading insulation & protection)
- 34-1/4" H x 23-7/8" W x 24" D
- 5.0 cubic ft of total storage capacity
- Two (2) full-extension pull-out wine storage shelves in upper zone, one (1) full extension pull-out shelf in lower zone
- Door lock
- · LED interior lighting
- · Heavy duty insulation
- Temperature control from 33°F 42°F (Lower Refrigerator Zone), 45°F - 65°F (Upper Wine Zone)
- Digital temperature display
- Variable speed compressor
- Front-vented, forced-air refrigeration system
- · Convertible door design allows all doors the ability to be converted to wood overlay from stainless steel
- Zero-clearance hinging
- · Adjustable leveling legs
- · Left or right hinged models
- GFI electric plug
- · UL certified for outdoor use
- Optional Caster Kit

# PRODUCTS



24" Refrigerator

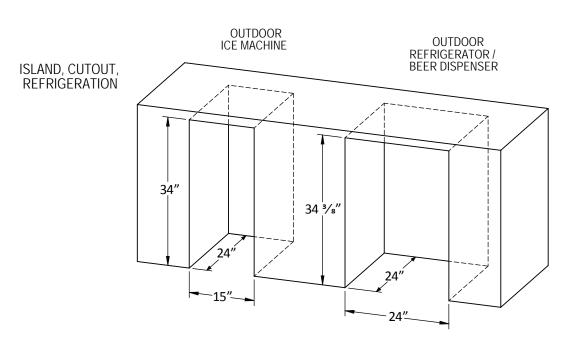


**Drawers** 

- · Stainless steel front, sides, & interior · Stainless steel front, sides, & interior
- 34-1/4" H x 23-7/8" W x 24" D
- 5.2 cubic ft of total storage capacity 5.2 cubic ft of total storage capacity
- · Door lock
- LED interior lighting
- · Adjustable, full-extension pull-out
- · Heavy duty insulation
- Temperature control from 33F to 42F
- · Digital temperature display
- Variable speed compressor
- · Convertible door design allows all doors the ability to be converted to wood overlay from stainless steel
- · Zero-clearance hinging
- Adjustable leveling legs
- · Left or right hinged models
- GFI electric plug
- · UL certified for outdoor use
- Optional Caster Kit

- 24" Refrigerated
- 34-1/4" H x 23-7/8" W x 24" D
- Drawers with lock
- LED interior lighting
- · Heavy duty full extension drawer slides
- · Heavy duty insulation
- Temperature control from 33F to 42F
- · Digital temperature display
- Variable speed compressor
- Front-vented, forced-air refrigeration Front-vented, forced-air refrigeration
  - · Convertible door design allows all doors the ability to be converted to wood overlay from stainless steel
  - · Adjustable leveling legs
  - · GFI electric plug
  - UL certified for outdoor use
  - · Optional Caster Kit





NOTE: See outdoor beer dispenser manual for detailed installation information and faucet tower cutout dimensions.

| Models    | Description   | Electrical<br>Requirements     |  |  |  |  |
|-----------|---|--------------------------------|--|--|--|--|
| GRS_24    | 24" Outdoor Refrigerator, Solid Door with Lock                  | 115V, 60Hz., 1 Phase, 2.3 amps |  |  |  |  |
| GRR24     | 24" Outdoor Refrigerator Drawers with Lock                      | 115V, 60Hz., 1 Phase, 2.3 amps |  |  |  |  |
| GRWS_24   | 24" Outdoor Dual Zone Refrigerator w Wine, Solid Door with Lock | 115V, 60Hz., 1 Phase, 2.3 amps |  |  |  |  |
| GRWG_24   | 24" Outdoor Dual Zone Refrigerator w Wine, Glass Door with Lock | 115V, 60Hz., 1 Phase, 2.3 amps |  |  |  |  |
| GFDS_241  | 24" Outdoor Single Faucet Beer Dispenser, Solid Door with Lock  | 115V, 60Hz., 1 Phase, 2.3 amps |  |  |  |  |
| GFDS_242  | 24" Outdoor Double Faucet Beer Dispenser, Solid Door with Lock  | 115V, 60Hz., 1 Phase, 2.3 amps |  |  |  |  |
| GIM_15    | 15" Outdoor Ice Machine   | 120V, 60Hz, 3.4 amps           |  |  |  |  |
| _= Specif | _= Specify (L) or (R) for Left or Right Hinge model             |                                |  |  |  |  |

Hestan Outdoor products are approved for outdoor use only. Hestan Commercial Corporation reserves the right to change materials and specifications without notice.















### \_ STORAGE \_ and CLEANUP

### **ACCESS DOORS**

### Single and Double Access Doors





Storage Cabinets 30", 36", or 42"

Double Door or Door Drawer Combo

- Available in 18", 24", 30", 36", and 42" widths
- · Heavy gauge welded body construction
- Recessed Marquise  $^{\text{TM}}$  accented panels with commercial grade handles
- · Soft close door hinges with alignment adjustability

### **STORAGE**

Drawers 30", 36" and 16" Double







## Magnetic Sealed Pantry Storage 36" only



- · Heavy gauge welded body construction
- · Motion activated illumination
- Recessed Marquise<sup>™</sup> accented panels with commercial grade handles
- Soft close door hinges with alignment adjustability

### **RECYCLE, CLEAN-UP & TRASH**

### Trash and Recycle Center Storage Drawer




- · Available in 20" width
- · Heavy gauge welded body construction
- Slide out trash and recycle bins that are easily removable for emptying and cleaning
- Full extension slides
- Recessed Marquise<sup>™</sup> accented panel with commercial grade handle

### Paper Towel Dispenser



- Can be mounted horizontally or vertically (left or right hinged)
- Removable paper towel holder
   fits standard paper towel roll
- Heavy gauge welded body construction
- Recessed Marquise<sup>™</sup> accented panel with commercial grade handle

### Countertop Trash Chute

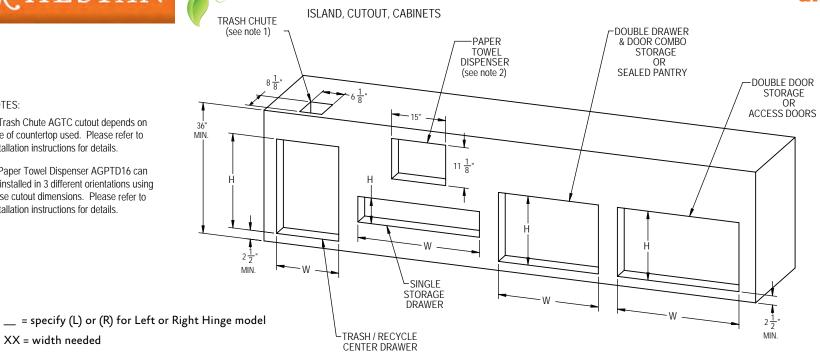


- Heavy gauge welded body construction
- · Complimentary to Trash Center
- Easy disposal without pulling out the Trash Center door
- Stainless steel top cover with handle
- Commercial grade cutting board that slides for easy access to chute

### NOTES:

- 1) Trash Chute AGTC cutout depends on type of countertop used. Please refer to installation instructions for details.
- 2) Paper Towel Dispenser AGPTD16 can be installed in 3 different orientations using these cutout dimensions. Please refer to installation instructions for details.

XX = width needed



| Built - In<br>Models | Description  | Product Width Options W (in.) | Cutout Dimensio<br>W (in.) D (in.)                                 |                       | 6<br>H (in.) |
|----------------------|--|-------------------------------|--|-----------------------|--------------|
| AGAD_xx              | Single Access Door, with Marquise accent panel                       | 18" or 24"                    | 15- <sup>7</sup> /8" or 21- <sup>7</sup> /8"                       | n/a                   | 19           |
| AGADxx               | Double Access Doors , with Marquise accent panel                     | 30", 36"or 42"                | 27- <sup>7</sup> /8", 33- <sup>7</sup> /8" or 39- <sup>7</sup> /8" | n/a                   | 19           |
| AGSDxx               | Double Storage Doors , with Marquise accent panel                    | 30", 36"or 42"                | 27 <sup>-7</sup> /8", 33 <sup>-7</sup> /8" or 39 <sup>-7</sup> /8" | 23 - <sup>3</sup> /8  | 19           |
| AGSRxx               | Single Storage Drawer, all stainless front with Marquise accent hand | dle 30" or 36"                | 27 <sup>-7</sup> /8" or 33 <sup>-7</sup> /8"                       | 23 - <sup>3</sup> /8  | 8-7/8        |
| AGDR16               | Double Drawers , with Marquise accent panel                          | 16"                           | 13- <sup>11</sup> /16  | 23 - <sup>3</sup> /8  | 19           |
| AGSDRxx              | Double Drawer and Storage Door Combination w/ Marquise accent        | panel 30", 36"or 42"          | 27 <sup>-7</sup> /8", 33 <sup>-7</sup> /8" or 39 <sup>-7</sup> /8" | 23 - <sup>3</sup> /8  | 19           |
| AGLP <sub>3</sub> 6  | Double Sealed Pantry Storage Doors, with Marquise accent panel       | 36″                           | 33 <sup>-7/</sup> 8  | 24 <sup>-13</sup> /16 | 18-3/4       |
| AGTRC20              | Trash and Recycle Center Storage Drawer, with Marquise accent pan    | nel 20"                       | 17-1/4   | 24 <sup>-1</sup> /2   | 25-3/4       |
| AGTC                 | Countertop Trash Chute with Cutting Board and Cover                  | -                             | 6-1/8  | 8-1/8                 | n/a          |
| AGPTD16              | Paper Towel Dispenser, with Marquise accent panel                    | 16"                           | 11-1/8   | 10- <sup>1</sup> /8   | 15           |

Hestan Outdoor products are approved for outdoor use only. Hestan Commercial Corporation reserves the right to change materials and specifications without notice.





