HPCN36WS 36-INCH CHIMNEY WALL HOOD

PROFESSIONAL® SERIES









FEATURES & BENEFITS

- Professional® Series chimney wall hoods create a crafted, sculpted focal point
- Designed to complete the ultimate cooking system with Thermador ranges
- Powerfully Quiet® system accepts integral, inline, and remote
- Commercial-style baffle filters
- Beautiful illumination with multi-level, vivid LED lights

ACCESSORIES (OPTIONAL)

25 ft. Blower Connector Cable - EXTNCB25W

For use with the following inline and remote blowers: VTR1FZ, VTR2FZ, VTI1FZ, VTI2FZ

Roofplates


RFPLT600P - For use with 600 CFM remote blower VTR1FZ

RFPLT1000P - For use with 1000 CFM remote blower VTR2FZ

6" Tall Duct Cover, 36" Wide	CHMHP366W		
18"- 35" Tall Duct Cover, 36" Wide	CHMHP36TW		
42"- 59" Tall Duct Cover, 36" Wide	CHMHP36XTW		

Remote Control Panel

REMCPW - Ability to vertically install on cabinetry or wall to control hood in a convenient location



GENERAL PROPERTIES

Features

Multi-Level LED Lights with Fading Transitions, Automatic Mode, Check Filter Reminder Light, Delay Shut-Off

The Reminder Light, Belay Shat On			
Operating Mode	Ducted		
Maximum CFM	Blower Sold Separately		
Number of Speed Settings	4-Stage		
Motor Location	Integral / Inline/ Remote		
Number of Lights	2		
Bulb Type	LED		
Light Lumens	100 – 150		
Light Color	3500 – 4000 °K		
Total Power of the Lamps	2.4 W		
Damper Included	Yes		
Grease Filter Material	Aluminum*		
Grease Filter Type	Commercial Style Baffle Filter		
Home Connect™ (Wi-Fi Enabled)	No		
TECHNICAL DETAILS			
Watts	See Chart on Page 3		
Current	See Chart on Page 3		
Volts	120 V		
Frequency	60 Hz		
Plug Type	Fixed Connection		
DIMENSIONS & WEIGHT			
Overall Appliance Dimensions (Width of Canopy Included) (HxWxD)	18" x 35 15/16 " x 24"		
Height of the Chimney	Duct Covers Sold Separately		
Minimum Distance Above Gas / Electric Cooking Surface	30" / 30"		
Diameter of Air Duct Top	10"		
Net Weight	70 lbs		
BLOWER OPTIONS			
Remote Blower	VTR1FZ - 600 CFM		
(Mounted to Roof or External Wall)	VTR2FZ - 1000 CFM		
Inline Blower	VTI1FZ - 600 CFM		
(Mounted Between Kitchen and External Wall)	VTI2FZ - 1000 CFM		
Integrated Blower (Mounted in Hood)	VTN2FZ - 1000 CFM		
WARRANTY			
Limited Warranty Parts and Labor	2 Year		

^{*}Transition to aluminum starting in Fall 2022

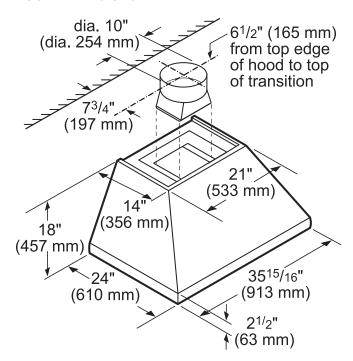
Page 1 of 5 5 / 22

HPCN36WS 36-INCH CHIMNEY WALL HOOD

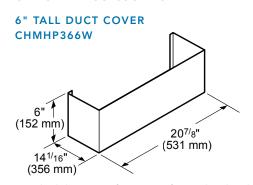
PROFESSIONAL® SERIES



HOOD DIMENSIONS



OPTIONAL ACCESSORIES



Standard duct cover for up to 8-foot ceiling heights



18" – 35" TALL TELESCOPING DUCT COVER CHMHP36TW

Telescoping design for extension up to 9-foot to 10-foot ceiling heights



42" - 59" TALL TELESCOPING DUCT COVER CHMHP36XTW

Telescoping design for extension up to 11-foot to 12-foot ceiling heights

REMOTE CONTROL PANEL REMCPW



Convenience at your fingertips: The remote control accessory offers the freedom to extend your hood controls to a more reachable spot

Page 2 of 5 5 / 22



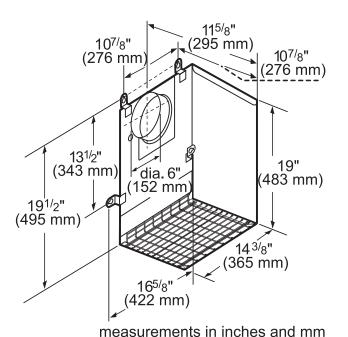
PROFESSIONAL® SERIES

ELECTRIC LOAD (120V, 60HZ)

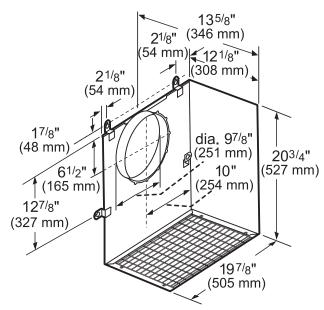
		Remote Blower		Inline Blower		Integrated Blower
	-	VTR1FZ	VTR2FZ	VTI1FZ	VTI2FZ	VTN2FZ
HPCN36WS	Amps	5.7	10.3	5.7	10.3	8.7
	Watts	684	1,236	684	1,236	1,044

REMOTE BLOWERS (MOUNTED TO ROOF OR EXTERNAL WALL)

VTR1FZ-600 CFM



VTR2FZ-1000 CFM



measurements in inches and mm

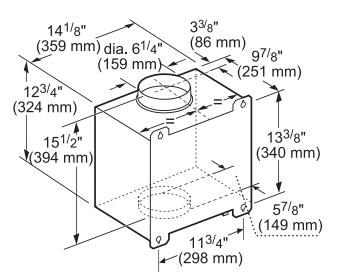
Page 3 of 5 5 / 22



PROFESSIONAL® SERIES

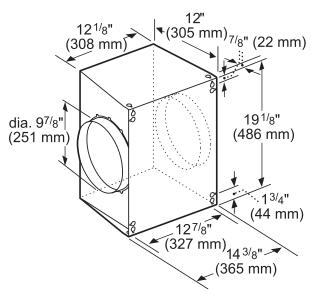
INLINE BLOWERS (MOUNTED BETWEEN KITCHEN AND EXTERNAL WALL)

VTI1FZ-600 CFM



measurements in inches and mm

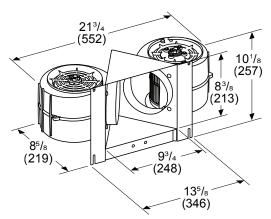
VTI2FZ-1000 CFM



measurements in inches and mm

INTEGRATED BLOWERS (MOUNTED IN HOOD)

VTN2FZ-1000 CFM



Measurements in inches (mm)

HVI PERFORMANCE VALUES (CFM & SONES)

HPCN36WS WITH BLOWER VTN2FZ								
	Pressur	re (in. H ² O)	H ² O) Amps (@ 0.1 SP) CFM		Sones			
Exhaust	High Speed	Working Speed	High Speed	Working Speed	High Speed	Working Speed	High Speed	Working Speed
Vertical	0.1	0.017	7.08	3.23	940	370	14.5	3.0

Page 4 of 5 5 / 22

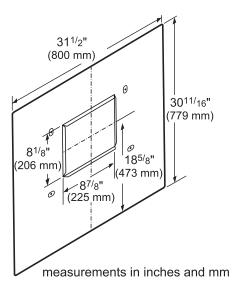
HPCN36WS 36-INCH CHIMNEY WALL HOOD

PROFESSIONAL® SERIES

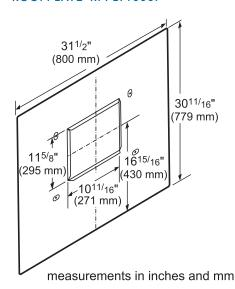


REMOTE BLOWER ACCESSORIES

ROOFPLATE-RFPLT600P



ROOFPLATE-RFPLT1000P



EXTNCB25W

For use with the following Inline and Remote Blowers: VTR1FZ, VTR2FZ, VTI1FZ, VTI2FZ

These warranties give you specific legal rights and you may have other rights that vary from state to state. Limited warranty from date of purchase. For complete warranty details, refer to your Use & Care manual, or ask your dealer.

Specifications are for planning purposes only. Refer to installation instructions and consult your countertop supplier prior to making counter opening. Consult with a heating and ventilation engineer for your specific ventilation requirements. For the most detailed information, refer to installation instructions accompanying product or write to Thermador indicating the model number. Specifications are correct at time of printing. Thermador reserves the right to change product specifications or design without notice. Some models are certified for use in Canada. Thermador is not responsible for products that are transported from the U.S. for use in Canada.

1 800 735 4328 | USA THERMADOR.COM | CANADA THERMADOR.CA | ©2022 BSH HOME APPLIANCES CORPORATION. ALL RIGHTS RESERVED.

Page 5 of 5 5 / 22