# 24" SIGNATURE SERIES FREEZER

**HP24FS-3** | 24" INDOOR MODEL **HP24FO-3** | 24" OUTDOOR MODEL











Solid Door Model

Drawer Model

# GENERAL SIGNATURE SERIES FEATURES

- Zero-clearance hinging allows for abutment with surrounding cabinetry
- Perlick's exclusive commercial-grade, 1,000 Btu variablespeed compressor
- Front-vented, RAPIDcool forced-air refrigeration system
- Commercial-grade stainless steel interior and exterior
- Industry Exclusive convertible door design allows all doors the ability to be converted to wood overlay from stainless steel
- *Industry Exclusive* adjustable, full-extension pull-out shelves (drawer models excluded)
- Stainless-steel ball-bearing glides provide smooth movement of shelves

- Low E, UV-coated glass provides industry leading insulation and protection.
- · Adjustable Crisp White and Cool Blue LED lighting
- State-of-the-art digital control module
- Optional door locks and Industry-Exclusive drawer locks (factory installed)
- Stacking kit available
- Indoor and outdoor models available
- Also available 24" Refrigerator, Beverage Center, Wine Reserve, and Beer Dispenser
- 5.2 cubic feet of capacity
- Industry Best Three Year Warranty plus additional three years on sealed system

#### HP24FS-3/FO-3 FEATURES

- Available with solid stainless steel door, solid wood overlay door, stainless steel drawers or wood overlay drawers
- Freezer equipped with automatic hot gas defrost for maintenance-free defrosting
- Door models include two (2) full-extension pull-out shelves
- Freezer temperature -10°- 10°F (factory set at 0°)

Form No.HP24F-3 Rev. 10.14.2014

## **PRODUCT SPECIFICATIONS**

Overall Width	23-7/8" (60.64 cm.)
Overall Height	34-1/4" (86.96 cm.)
Overall Depth	24" (60.96 cm.)
Opening Width	24" (60.96 cm.)
Opening Height	34-3/8" (87.31 cm.)
Opening Depth	24" (60.96 cm.)
Refrigerated Volume	5.2 cu. ft.
<b>Door Swing Clearance</b>	25" (63.5 cm.) minimum
Electrical	115V, 60Hz., 1 Phase, 2.3 amps
Plumbing	None Required
Annual Energy Usage	443 kWh/yr
Shipping Weight	191 lbs (68.04 kg.)

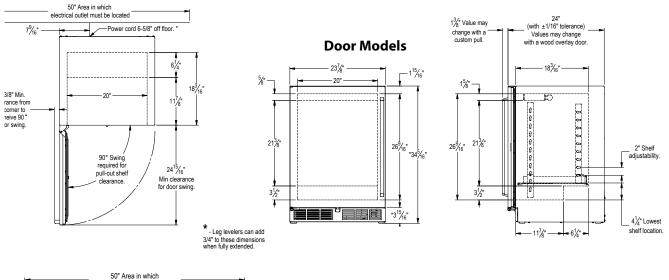
## **INDOOR MODELS**

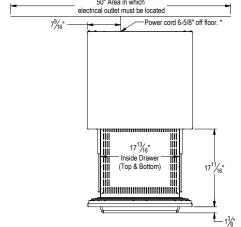
HP24FS-1L-3*	Solid stainless steel door, hinge left
HP24FS-2L-3*	Solid wood overlay door, hinge left
HP24FS-5-3	Stainless steel drawers
HP24FS-6-3	Wood overlav drawers

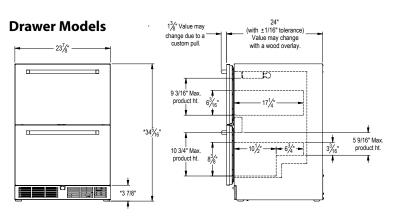
#### **OUTDOOR MODELS**

HP24FO-1L-3*	Solid stainless steel door, hinge left
HP24FO-2L-3*	Solid wood overlay door, hinge left
HP24FO-5-3	Stainless steel drawers
HP24FO-6-3	Wood overlay drawers

<sup>\*</sup> Also available hinge right







Form No.HP24F-3 Rev. 10.14.2014