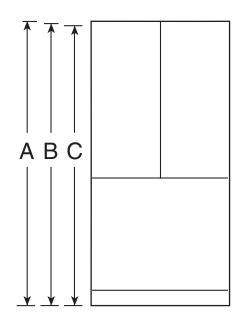
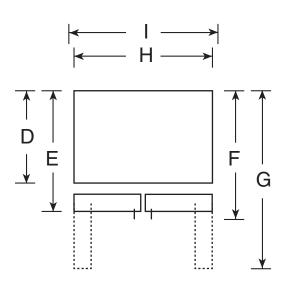
PFE28KMK/KSK

GE Profile[™] Series ENERGY STAR[®] 27.8 Cu. Ft. French-Door Refrigerator

DIMENSIONS AND INSTALLATION INFORMATION (IN INCHES)

Overall Dimensions	Height to top of door (in.) A	70-1/2
	Height to top of hinge (in.) B	69-7/8
	Height to top of case (in.) C	69
	Case depth without door (in.) D	29-3/8
	Case depth less door handle (in.) E	34-3/4
	Case depth with door handle (in.) F	36-1/4
	Depth with fresh food door open 90° (in.) G	48-3/8
	Width (in.) H	35-3/4
	Width with door open 90° inc. door handle (in.) I	44-5/8
Air	Each side (in.)	1/8
	Top (in.)	1
	Back (in.)	2













PFE28KMK/KSK

GE Profile^{$^{\text{\tiny{TM}}}$} Series ENERGY STAR^{$^{\text{\tiny{(8)}}}$} 27.8 Cu. Ft. French-Door Refrigerator

FEATURES AND BENEFITS

Hands-free Autofill - Lets you walk away while the dispenser automatically fills any container with filtered water

Full-width, electronic temperature-controlled drawer with colored LED lights - 3 accurate settings deliver the optimal temperature for your favorite foods, while colored lights indicate the chosen setting

Twin Chill $^{\! {\scriptscriptstyle \mathsf{TM}}}$ evaporators - Separate climates in the fresh food and freezer sections help keep foods fresh

Second icemaker option - Always have extra ice on hand with an optional second icemaker in the freezer (IM5D kit sold separately)

Advanced water filtration uses RPWFE replacement filter – Reduces trace pharmaceuticals from water and ice* (* Removes 98% of ibuprofen, atenolol, fluoxetine, progesterone and trimethoprim. These pharmaceuticals are not necessarily in all users' water)

Showcase LED lighting - Positioned throughout the interior and under fresh food doors to spotlight foods inside the refrigerator and in the freezer

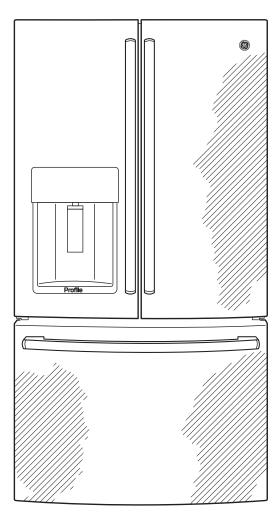
Quick Space shelf - Functions as a normal full-sized shelf when needed and easily slides down for instant storage flexibility

Drop-down tray - Allows for extra door storage when you need it and tucks away when you don't

Turbo Cool setting - Drops interior temperature to maintain freshness after frequent openings

Model PFE28KMKES - Slate

Model PFE28KSKSS - Stainless steel







As an ENERGY STAR® partner, GE has determined that this product meets the ENERGY STAR guidelines for energy efficiency.

