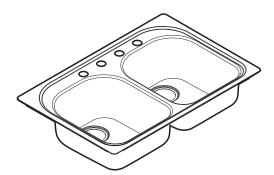
Buy it for looks. Buy it for life.®



Model Number	Faucet Holes	Depth- Inches	Drain Placement	Model Specified
G202591	1	7	Center	
G202593	3	7	Center	
G202594	4	7	Center	

Specifications

SINK DESCRIPTION

- 2000 Series double bowl drop-in sink
- 20 gauge stainless steel, Brushed finish
- Center drain, 1 to 4 faucet holes as indicated
- U-Channel mounting system, hardware included
- Includes SoundShield sound absorbing system

CUT OUT DIMENSIONS

• Cut out dimensions are 32-3/8" x 21-3/8", with a 5/16" corner radius. A tolerance of plus or minus 1/16" is acceptable

STANDARDS

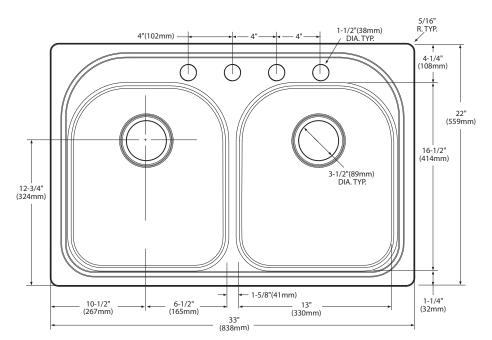
 Third party certified by IAPMO to meet ASME A112.19.3/CSA B45.4 and all applicable specifications referenced therein

WARRANTY

• Limited lifetime warranty against material or manufacturing defects to the original consumer purchaser

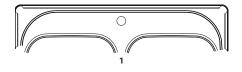


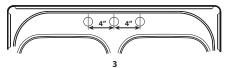
(DO NOT SCALE)

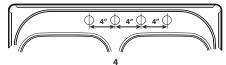


Faucet Hole Configurations

1-1/2" (38mm) diameter faucet holes 4" (102mm) Center

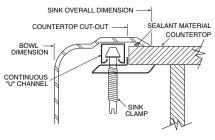








Installation Detail



Includes Se CUT OUT D

4/13

0016/2015 1 Released 00