FRIGIDAIRE

PROFESSIONAL

AVAILABLE

COLORS F Stainless

FPSC2278UF

Smudge-Proof



SIGNATURE FEATURES

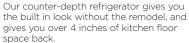


SpaceWise® Organization System Our SpaceWise® Organization System makes it easy to keep food organized and accessible,

with adjustable door bins that provide flexibility and deeper adjustable shelves than traditional counter-depth side-by-side refrigerators, which offer storage capacity where you need it most.



Get a built in look with counter-depth design





Professional-Grade Design Durable hardware and professional-grade design features including smoky door bins, door bin liners, glass shelving with metallic trim, and a distinctive handle lend a highguality look to your kitchen.



Smudge-Proof™ Stainless Steel Resists fingerprints and cleans easily.

SIDE-BY-SIDE COUNTER-DEPTH REFRIGERATOR 22.0 CU. FT.

PRODUCT DIMENSIONS

Height (Cabinet Including Hinge)	69-7/8″
Width	36″
Depth (Including Door)	27-7/8"

MORE EASY-TO-USE FEATURES

Chill Drawer

Our chill drawer with adjustable temperature control quickly cools food and drinks at the "colder" setting and converts to a deli and meat drawer at the "cold" setting.

Fresh Drawers

Our fresh drawers feature adjustable humidity controls.

Multi-level LED Lighting

Sleek multi-level LED lighting brightens every level of your refrigerator so it's easy to find what you're looking for, and our signature ramp up lighting effect offers an elegant touch every time you open the door.

PureSource Ultra® II Ice Maker with Slim Design

Store up to four pizza boxes alongside the slim ice maker design that gives you more usable freezer capacity.

Exterior Water and Ice Dispenser

Easily access fresh drinking water and cold ice without opening your refrigerator or freezer.

PureSource Ultra® II Ice & Water Filtration

Remove 99.3% of lead and 99.9% of cysts from your household water with a genuine water filter.

PureAir Ultra® Air Filter

Fresh air offers great taste. Our PureAir Ultra® II air filters effortlessly keep the food in your refrigerator tasting fresh by removing odor particles with fast-acting, highly absorbent carbon technology.

Hanging Can Rack

Easily access your cold, canned beverages with the Frigidaire Professional can rack.

FPSC2278UF COUNTER-DEPTH SIDE-BY-SIDE REFRIGERATOR 22 CU. FT.

FRIGIDAIRE

PROFESSIONAL

FEATURES	
Door Design	Flat
Door Handle Design	Stainless Steel
Cabinet Finish	Gray
Door Stops / Door Closers	Yes / Yes
Door Hinge Covers	Hidden
Rollers – Front / Rear	Adjustable / Yes
Energy Saver Plus Technology	Yes
Water Filter Location	Top-Right Rear
DISPENSER	
Controls	LED Controls
Dispenser Design	Flush, Single Paddle
User Interface Buttons	4 Dispenser/11 Side Control
Crushed Ice / Cube Ice / Water	Yes / Yes / Yes
Ice Option / Freeze Option	PowerPlus® Ice / PowerPlus® Freeze
Display On / Off Option	Yes
Lock / Light	No / Yes
Temp / Door Ajar / Power Failure Alerts	Yes / Yes / Yes
Water Filter Change Indicator Light	Yes
Air Filter Change Indicator Light	Yes
REFRIGERATOR FEATURES	
Lighting	Multi-Level LED
Water Filter Type	PureSource Ultra® II
Air Filter Type	PureAir Ultra®
Fixed Shelves	3
Sliding Shelves	
Chill Zone Drawer	1 Stacked
Wine / Can Rack	No / 1 Smoky
Fresh Drawers	2 Smoky
Humidity Controls	2
Dairy Compartment	1 Smoky
Fixed Door Bins	2 Smoky
Adjustable Door Bins	Yes
Non-Slip Bin Liner	3 Smoky
Condiment Bin	
FREEZER FEATURES	
Door Bins	4 Smoky
Fixed Shelves	2 Glass
Full Extension Baskets	
Full Freezer Baskets	2 Wire Metallic
Half Freezer Baskets	
Ice Cream Shelf / Pizza Shelf	Yes
Lighting	Multi-level LED
PureSource Ultra® II Ice Maker with Slim Design	Yes
CERTIFICATIONS	
Sabbath Mode (Star-K® Certified)	Yes
SPECIFICATIONS	
Total Capacity (Cu. Ft.)	22.0
Refrigerator Capacity (Cu. Ft.)	14.1
Freezer Capacity (Cu. Ft.)	7.9
Power Supply Connection Location	Right Bottom Rear
Water Inlet Connection Location	Left Bottom Rear
Voltage Rating	120V / 60Hz / 15A
Connected Load (kW rating) @ 120 Volts ¹	1.02
Amps @ 120 Volts	8.5
Minimum Circuit Described (Annu 2)	15
Minimum Circuit Required (Amps)	15

Board's A.D.A./A.B.A. Accessibility Guidelines and the Department of Justice's 2010 A.D.A. Standards for Accessible Design.

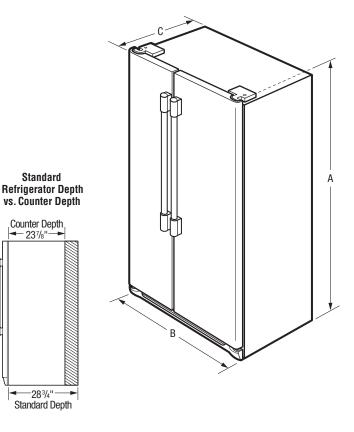
² For use on adequately wired 120V, dedicated circuit having 2-wire service with a separate ground wire. Appliance must be grounded for safe operation.

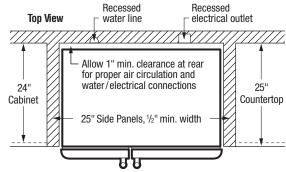
PRODUCT DIMENSIONS

A - Height (Incl. Hinges & Rollers)	69-7/8"
B - Cabinet Width / Door Width	35-7/8" / 36"
C - Depth (Incl. Door)	28-1/2"
Depth with Door Open 90°	42"
Depth with Drawer Fully Extended (Incl. Handle)	44-7/8"

"BUILT-IN LOOK" CUTOUT DIMENSIONS

Height (Incl. Hinges & Rollers)	70-1/4"	
Width	36″	
Depth	25″	



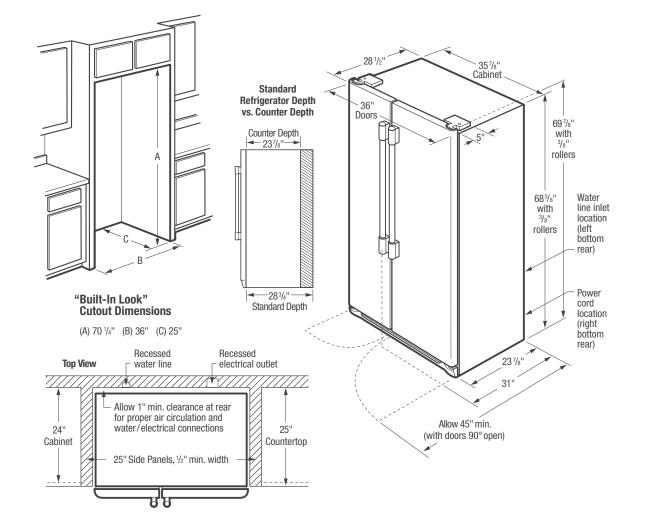


้มร Note: For planning purposes only. Always consult local and national electric, gas and plumbing codes. Refer to Product Installation Guide for detailed installation instructions on the web at frigidaire.com / frigidaire.ca. Specifications subject to change. Accessories information available on the web at frigidaire.com / frigidaire.ca

FRIGIDAIRE

FPSC2278UF COUNTER-DEPTH SIDE-BY-SIDE REFRIGERATOR 22 CU. FT.

FRIGIDAIRE



INSTALLATION SPECIFICATIONS

- Product Shipping Weight (approx.) 325 Lbs.
- Voltage Rating 120V / 60 Hz / 15 Amps
- Connected Load (kW Rating) @ 120 Volts = 1.02 kW (For use on adequately wired 120V, dedicated circuit having 2-wire service with a separate ground wire. Appliance must be grounded for safe operation.)
- Amps @ 120 Volts = 8.5 Amps
- Always consult local and national electric & plumbing codes.
- Floor should be level surface of hard material, capable of supporting fully loaded refrigerator.
- When installing refrigerator adjacent to wall, cabinet or other appliance that extends beyond front edge of unit, 20" minimum clearance recommended to allow for optimum 120° to 180° door swing, providing complete drawer / crisper access and removal. (Absolute 4-1/2" minimum clearance will ONLY allow for 90° door swing which will provide drawer / crisper access with restricted removal.)
- To ensure optimum performance, avoid installing in direct sunlight or close

proximity to range, dishwasher or other heat source.

- For proper ventilation, front grille MUST remain unobstructed.
- Recess electrical outlet when possible.
- Water recess on rear wall recommended to prevent water line damage.
- Water Pressure Cold water line must provide between 30 and 100 pounds per square inch (psi).
- Copper tubing with 1/4" O.D. recommended for water supply line with length equal to distance from rear of unit to household water supply line plus 7 additional feet. Optional Water Supply Installation Kits available.
- Adjustable front rollers to assist with door alignment.

"BUILT-IN LOOK" SPECIFICATIONS

- Minimum opening of 70-1/4" H x 36" W x 25" D required to allow for ease of installation, proper air circulation, and plumbing / electrical connections.
- Remove all wall / floor molding prior to installation.



FRIGIDAIRE

Note: For planning purposes only. Always consult local and national electric, gas and plumbing codes. Refer to Product Installation Guide for detailed installation instructions on the web at frigidaire.com / frigidaire.ca Specifications subject to change. Accessories information available on the web at frigidaire.com / frigidaire.ca

USA • 10200 David Taylor Drive • Charlotte, NC 28262 • 1-800-FRIGIDAIRE • frigidaire.com CANADA • 5855 Terry Fox Way • Mississauga, ON L5V 3E4 • 1-800-265-8352 • frigidaire.ca