PRELIMINARY SPECIFICATION GUIDE

INTEGRATED RANGEHOOD





OVERVIEW

High-quality, integrated insert range hoods seamlessly blend with cabinetry and can be installed in a variety of kitchen layouts. Quiet and efficient, with four fan speeds. Enjoy seamless operation with Wi-Fi enabled remote control.

MODELS

Integrated Rangehood, 24" HP24IDCHX4

Integrated Rangehood, 30" HP30IDCHX4

Integrated Rangehood, 36" HP36IDCHX4

SERIES & STYLE

Series 7 Integrated

FEATURES

- ① Seamlessly integrated
- ② Wi-Fi enabled for remote control and notifications through the SmartHQ[™] app and Bluetooth connectivity
- ③ Powerful 400CFM maximum airflow
- Energy-efficient LED lighting creates a warm (or cold), even glow
- ${\scriptstyle(5)}$ Sleek black glass finish with real stainless steel frame
- 6 Four fan speeds
- Automatic alert works as a reminder to clean filters for optimal performance
- (e) Removable, easy-to-clean filters that effectively trap grease
- Delayed turn off

*Selected markets and models

OPTIONAL ACCESSORIES

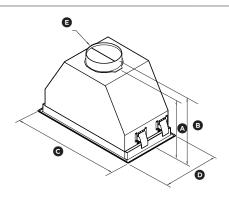
- 1 Recirculation Carbon Filter
- ② Aluminium Filter

PRELIMINARY SPECIFICATION GUIDE

INTEGRATED RANGEHOOD, 24"

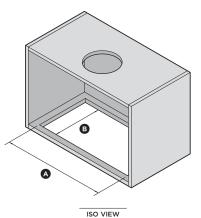
SPECIFICATIONS		
Model No.	HP24IDCHX4	
Dimensions	H 12 7/16" × W 20 7/8" × D 11"	
Weight	14 lbs	
Minimum distance above cooktops	min. 24" - max. 29 1/2"	
Electrical		
Supply	120 V - 60 Hz	
Receptacle	3-pin plug	
Light source		
Туре	Bi colour LED strip	
Temperature	4000K or 3000K	
-		

PRODUCT DIMENSIONS



ISO VIEW

CAVI TY DIMENSIONS: STANDARD INSTALLATION



		inches
A	Width of cutout	19 11/16
в	Depth of cutout	10 1/4

Note: We recommend the cabinet has a door or service panel that can be easily opened to access the power connection.

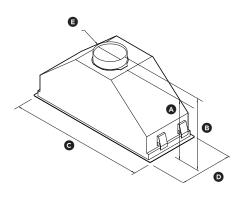
		inches
A	Overall height of rangehood without ducting adapter	12 7/16
в	Overall height of rangehood with ducting adapter	14 3/16
C	Overall width of rangehood	20 7/8
D	Overall depth of rangehood (excl. cabinetry front panel)	11
E	Diameter of ducting adaptor	6

PRELIMINARY SPECIFICATION GUIDE

INTEGRATED RANGEHOOD, 30"

SPECIFICATIONS		
Model No.	HP30IDCHX4	
Dimensions	H 12 7/16" x W 29 3/4" x D 11"	
Weight	17 lbs	
Minimum distance above cooktops	min. 24" - max. 29 1/2"	
Electrical		
Supply	120 V - 60 Hz	
Receptacle	3-pin plug	
Light source		
Туре	Bi colour LED strip	
Temperature	4000K or 3000K	

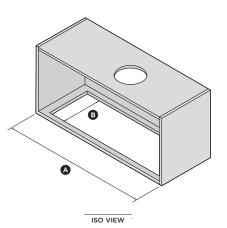
PRODUCT DIMENSIONS



ISO VIEW

		inches
A	Overall height of rangehood without ducting adapter	12 7/16
в	Overall height of rangehood withducting adapter	14 3/16
C	Overall width of rangehood	29 3/4
D	Overall depth of rangehood (excl. cabinetry front panel)	11
E	Diameter of ducting adaptor	6

CAVITY DIMENSIONS: STANDARD INSTALLATION



		inches
A	Width of cutout	28 3/4
в	Depth of cutout	10 1/4

Note: We recommend the cabinet has a door or service panel that can be easily opened to access the power connection.

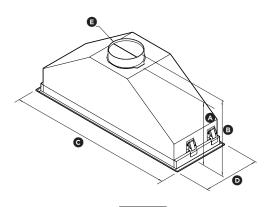
90003028A Date: 28.11.2022 | Product specifications may vary from those shown in this Preliminary Specification Guide. This document is superseded and will become obsolete upon launch of the product. This Preliminary Specification Guide should not be used as installation guidance for any product. Further information is required to safely and correctly install the products featured here. Specific installation guidance will be available with the product on delivery and on our website fisherpaykel.com

PRELIMINARY SPECIFICATION GUIDE

INTEGRATED RANGEHOOD, 36"

SPECIFICATIONS		
Model No.	HP30IDCHX4	
Dimensions	H 12 7/16" x W 32 11/16" x D 11"	
Weight	19 lbs	
Minimum distance above cooktops	min. 24" - max. 29 1/2"	
Electrical		
Supply	120 V - 60 Hz	
Receptacle	3-pin plug	
Light source		
Туре	Bi colour LED strip	
Temperature	4000K or 3000K	

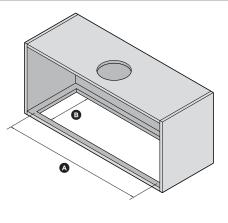
PRODUCT DIMENSIONS



ISO VIEW

		inches
A	Overall height of rangehood without ducting adapter	12 7/16
в	Overall height of rangehood withducting adapter	14 3/16
©	Overall width of rangehood	32 11/16
D	Overall depth of rangehood (excl. cabinetry front panel)	11
E	Diameter of ducting adaptor	6

CAVITY DIMENSIONS: STANDARD INSTALLATION



ISO VIEW

		inches
A	Width of cutout	31 1 /2
в	Depth of cutout	10 1/4

Note: We recommend the cabinet has a door or service panel that can be easily opened to access the power connection.

90003028A Date: 28.11.2022 | Product specifications may vary from those shown in this Preliminary Specification Guide. This document is superseded and will become obsolete upon launch of the product. This Preliminary Specification Guide should not be used as installation guidance for any product. Further information is required to safely and correctly install the products featured here. Specific installation guidance will be available with the product on delivery and on our website fisherpaykel.com