FRIGIDAIRE GALLERY

Top Mount Refrigerators FGTR2042T D/F/P/E



Signature Features



Over 100 Ways to Organize
Our SpaceWise® Organization System
offers 100 ways to organize with the
Custom-Flex™ Door.



Humidity-Controlled Crisper Drawers

Our humidity-controlled crisper drawers are designed to keep your fruits and vegetables fresh so you don't have to worry about stocking up.



Same Width. More Capacity.¹ With a 20 cu.ft. top freezer refrigerator, you can have a refrigerator that fits the same space as an 18 cu.ft. top freezer

refrigerator, but get more capacity.



Custom-Flex[™] Door Bins & Accessories

The Custom-Flex™ Door comes with 4 different bins and accessories so you can customize your door. It includes one Large, two Medium and one Small Bin.

20.4 Cu. Ft. Top Mount

Product Dimensions

Height (Including Hinges & Rollers)

Width 29-5/8"

Depth (Including Door) 31-3/4"

More Easy-To-Use Features

Full-Width Glass Freezer Shelf

Organize items in your freezer better so you can find foods quickly and easily clean up spills.

SpillSafe® Shelves

Designed to keep spills contained, making cleanup a breeze.

Bright LED Lighting

Find food faster in your refrigerator and freezer with bright LED lighting.

Smudge-Proof™ Stainless Steel²

Resists fingerprints and cleans easily.

Ice-Ready

Our refrigerator is ice-ready so you have the flexibility to easily add an icemaker later If you decide you want one.

Full-Width Deli Drawer

Offers you another storage option that is conveniently located so you have easy access to foods such as deli meat and cheeses.

Available in:



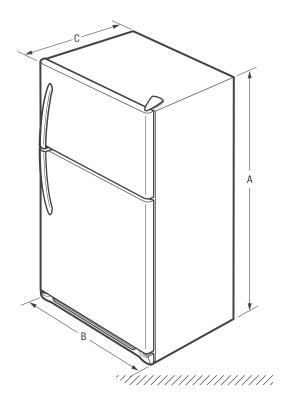
¹Compared to 18 cu. ft. top mount refrigerators. ²Select models only.

Top Mount Refrigerators

FGTR2042T D/F/P/E **20.4 Cu. Ft.**

Features	
Door Design	UltraSoft™
Door Handle Design	Color-Coordinated
Cabinet Finish (Textured)	Black (D), Grey (F), Color-Coordinated (P/E)
Door Stops	Yes
Door Hinge Covers	Black (D), Grey (F), Color-Coordinated (P/E)
Door Reverse Option	Yes
Rollers - Front/Rear	Adjustable/Yes
Sound Package	
Toe Grille	Black (D), Grey (F), Color-Coordinated (P/E)
Refrigerator Features	
Custom-Flex™ Door	Yes
Interior Lighting	LED
Refrigerator Shelves	2 Full-Width SpillSafe®
Deli Drawer	1 Full-Width
Store-More™ Crisper Drawers	2 Clear
Humidity Controls	2
Dairy Compartment	
Fixed Door Bins	1 Full-Width White
Custom-Flex™ Door Accessories	1-Small, 2-Medium, and 1-Large Bin
Door Racks	
Non-Slip Bin Liner	
Freezer Features	
Door Bins	2 Full-Width Clear
Door Racks	
Freezer Shelves	1 Full-Width Glass
Factory Ice Maker w/ Large Ice Bin	Optional (PN# IM116)
Factory Ice Maker w/ Large Ice Bin Lighting	Optional (PN# IM116) LED
Lighting	
Lighting Specifications	LED
Lighting Specifications Total Capacity (Cu. Ft.)	20.4
Lighting Specifications Total Capacity (Cu. Ft.) Refrigerator Capacity (Cu. Ft.)	20.4 15.3
Lighting Specifications Total Capacity (Cu. Ft.) Refrigerator Capacity (Cu. Ft.) Freezer Capacity (Cu. Ft.) Power Cord Location	20.4 15.3 5.1
Lighting Specifications Total Capacity (Cu. Ft.) Refrigerator Capacity (Cu. Ft.) Freezer Capacity (Cu. Ft.)	20.4 15.3 5.1 Right Bottom Rear
Lighting Specifications Total Capacity (Cu. Ft.) Refrigerator Capacity (Cu. Ft.) Freezer Capacity (Cu. Ft.) Power Cord Location Water Inlet Connection Location	20.4 15.3 5.1 Right Bottom Rear Bottom Right
Lighting Specifications Total Capacity (Cu. Ft.) Refrigerator Capacity (Cu. Ft.) Freezer Capacity (Cu. Ft.) Power Cord Location Water Inlet Connection Location Voltage Rating Connected Load (kW Rating)	20.4 15.3 5.1 Right Bottom Rear Bottom Right 120V/60Hz
Lighting Specifications Total Capacity (Cu. Ft.) Refrigerator Capacity (Cu. Ft.) Freezer Capacity (Cu. Ft.) Power Cord Location Water Inlet Connection Location Voltage Rating Connected Load (kW Rating) @ 120 Volts¹	20.4 15.3 5.1 Right Bottom Rear Bottom Right 120V/60Hz 0.54





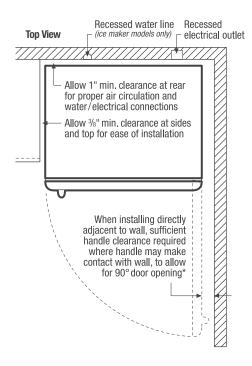
Product Dimensions	
A-Height (Incl. Hinges & Rollers)	69"
B-Width	29-5/8"
C-Depth (Incl. Door)	31-3/4"
Depth with Door Open 90°	60"

NOTE: For planning purposes only. Always consult local and national electric and plumbing codes. Refer to Product Installation Guide for detailed installation instructions on the web at frigidaire.com.

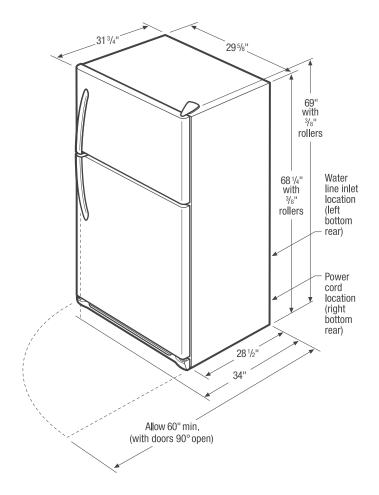


Optional Accessories	Part Number
Custom-Flex™ Mini Bin	5304496497
Custom-Flex™ Small Bin	5304496498
Custom-Flex™ Medium Bin	5304496499
Custom-Flex™ Large Bin	5304496500
Custom-Flex™ Dairy Bin	5304496501
Custom-Flex™ Can Dispenser	5304496503

Accessories information available on the web at **frigidaire.com**



* When installing refrigerator adjacent to wall, cabinet or other appliance that extends beyond front edge of unit, 20" minimum clearance recommended to allow for optimum 140° door swing, providing complete crisper access and removal. (Absolute 3" minimum clearance will ONLY allow for 90° door swing which will provide limited crisper access with restricted removal.)



Top Mount Refrigerator Specifications

- Product Shipping Weight (approx.) 220 Lbs.
- An electrical supply with grounded three-prong receptacle is required. The power supply circuit must be installed in accordance with current edition of National Electrical Code (NFPA 70) and local codes & ordinances.
- Voltage Rating 120V/60 Hz
- Connected Load (kW Rating) @ 120 Volts = 0.54kW
- Amps @ 120 Volts = 6.0 Amps
- Always consult local and national electric & plumbing codes.
- Floor should be level surface of hard material, capable of supporting fully loaded refrigerator.
- Minimum 3/8" clearance required for sides and top of refrigerator with 1" clearance at rear to allow for ease of installation, proper air circulation, and plumbing/electrical connections.
- When installing refrigerator adjacent to wall, cabinet or other appliance that extends beyond front edge of unit, 20" minimum clearance recommended to allow for optimum 140° door swing, providing complete crisper access and removal. (Absolute 3" minimum clearance will ONLY allow for 90° door swing which will provide limited crisper access with restricted removal.)

- To ensure optimum performance, do not install in areas where temperature drops below 55°F or rises above 110°F and avoid installing in direct sunlight or close proximity to range, dishwasher or other heat source.
- For proper ventilation, front grille MUST remain unobstructed.
- Recess electrical outlet when possible.
- \bullet Optional Ice Maker Kit (PN # IM116) available for installation in ice maker-ready models only.
- Water recess on rear wall recommended to prevent water line damage.
- Water Pressure Cold water line must provide between 30 and 100 pounds per square inch (psi).
- Copper tubing with 1/4" O.D. recommended for water supply line with length equal to distance from rear of unit to household water supply line plus 7 additional feet. Optional Water Supply Installation Kits available.
- Adjustable front rollers to assist with door alignment.

Note: For planning purposes only. Refer to Product Installation Guide on the web at frigidaire.com for detailed instructions.

Optional Accessories

• Ice Maker Kit - (PN# IM116)



FRIGIDAIRE.