# FRIGIDAIRE GALLERY

## Side-by-Side Refrigerator

FGHC2331PF



### Signature Features



### Adjustable Interior Storage

easy to clean.

Over 100 ways to organize and customize your refrigerator.



**Smudge-Proof™ Stainless Steel** Resists fingerprints and smudges and is



### Best-in-Class Ice & Water Filtration<sup>1</sup>

PureSource Ultra® Water Filtration offers best-in-class water filtration so you get cleaner, better tasting water at your fingertips.



**Designer Lighting**Beautiful, ramp-up lighting keeps

contents clearly visible.

### 23 Cu. Ft. Counter-Depth

#### **Product Dimensions**

Height (Including Hinges & Rollers)

Width (Doors) 36"

Depth (Including Door) 28-1/2"

### More Easy-To-Use Features

### Sliding SpillSafe® Glass Shelves

Slide out for easy access and are designed to keep spills contained, making them easy to clean.

### SpaceWise® Plus

Gives you more space to keep food organized with SpillSafe® Glass Shelves, Adjustable Door Bins and Crisper Drawers.

### Cool Zone™ Drawer

Conveniently located in the fresh food compartment for easy access to sandwich foods

### **Counter-Depth Design**

Counter-Depth refrigerators have a builtin look for a sleek style and take up less room in the kitchen than standard-depth refrigerators without losing usable shelf space.

### Store-More™ Humidity-Controlled Crisper Drawers

Keep your fruits and vegetables fresh in our humidity-controlled crisper drawers.

### Store-More™ Gallon Door Bins

Door storage gives you room for larger items — like a gallon of milk.

### PureAir Ultra® Filters

Keeps the air cleaner and fresher.

### A.D.A. Compliant

When properly installed, this model is A.D.A.-qualified based on the United States Access Board's A.D.A./A.B.A. Accessibility Guidelines and the Department of Justice's 2010 A.D.A. Standards for Accessible Design.

Sabbath Mode (Star-K® Certified)

### Available in:



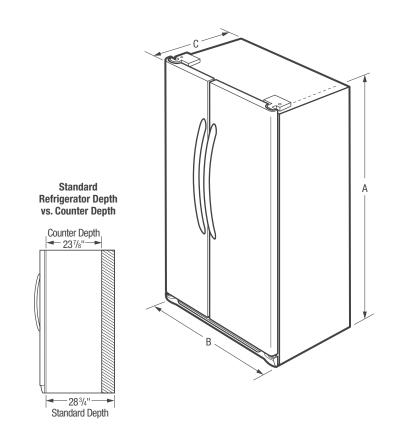
Stainless (F)

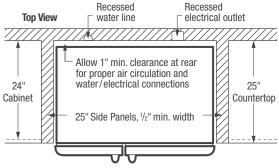
<sup>1</sup>As compared to other consumer refrigeration water filtration systems.

### Side-by-Side Refrigerator

FGHC2331PF 23 Cu. Ft. Counter-Depth

| Features  |  |
|---|--|
| Door Design   | Curved   |
| Door Handle Design  | Stainless Steel  |
| Cabinet Finish  | Grey   |
| Door Stops/Door Closers   | Yes/Yes  |
| Door Hinge Covers   | Hidden   |
| Rollers - Front/Rear  | Adjustable/Yes   |
| Energy Saver Plus Technology  | Yes  |
| Water Filter Location   | Top Right Rear   |
| Sound Package   | Quiet Pack   |
| Dispenser   |  |
| Controls  | Express-Select®  |
| Dispenser Design  | Flush, Single Paddle   |
| Number of Dispenser Buttons   | 11   |
| Crushed Ice/Cube Ice/Water  | Yes/Yes/Yes  |
| Ice Option  |  |
| Freeze Option   |  |
| Display On/Off Option   | Yes  |
| Control Lock/Light  | Yes/Yes  |
| Temp/Door Ajar/Power Failure Alerts   |  |
| Water Filter Change Indicator Light   | Yes  |
| Air Filter Change Indicator Light   | Yes  |
|   | . 50   |
| Refrigerator Features   |  |
| Interior Lighting   | Designer   |
| Water Filter Type   | PureSource Ultra®  |
| Air Filter Type   | PureAir Ultra®   |
| Fixed Shelves   | 1 SpillSafe*   |
| Sliding Shelves   | 2 SpillSafe*   |
| Cool Zone™ Drawer   | 1 Stacked  |
| Wine/Can Rack   | No/1 Clear   |
| Upper Crisper/Lower Crisper   | 1 Clear/1 Clear  |
| Humidity Controls   | 2  |
| Dairy Compartment   | 1 Clear  |
| Fixed Door Bins   | 1 One-Gallon Clear   |
| Adjustable Door Bins  | 2 Two-Liter Clear  |
| Non-Slip Bin Liner / Bottle Retainers   |  |
| Condiment Bin   | 1 Clear  |
| Freezer Features  |  |
| Door Bins/Tilt-Out Wire Door Bins   | 4 White/No   |
| Fixed Shelves   | 2 Wire   |
| Full Extension Baskets  |  |
| Full Freezer Baskets  | 2 Wire   |
| Half Freezer Baskets  |  |
| Ice Cream Shelf/Pizza Shelf   |  |
| SpaceSaver™ Shelf   | Yes  |
| Lighting  | Yes  |
| Certifications  |  |
| A.D.A. Compliant <sup>1</sup>   | Yes  |
| Sabbath Mode (Star-K® Certified)  | Yes  |
| (   |  |
| Specifications  |  |
| ·   | 2016   |
| Total Capacity (Cu. Ft.)  | 22.16  |
| Total Capacity (Cu. Ft.)<br>Refrigerator Capacity (Cu. Ft.)   | 14.17  |
| Specifications  Total Capacity (Cu. Ft.)  Refrigerator Capacity (Cu. Ft.)  Freezer Capacity (Cu. Ft.)   | 14.17<br>7.99  |
| Total Capacity (Cu. Ft.)  Refrigerator Capacity (Cu. Ft.)  Freezer Capacity (Cu. Ft.)  Power Supply Connection Location   | 14.17<br>7.99<br>Right Bottom Rear                               |
| Total Capacity (Cu. Ft.) Refrigerator Capacity (Cu. Ft.) Freezer Capacity (Cu. Ft.) Power Supply Connection Location Water Inlet Connection Location  | 14.17 7.99 Right Bottom Rear Left Bottom Rear                    |
| Total Capacity (Cu. Ft.) Refrigerator Capacity (Cu. Ft.) Freezer Capacity (Cu. Ft.) Power Supply Connection Location Water Inlet Connection Location Voltage Rating   | 14.17<br>7.99<br>Right Bottom Rear                               |
| Total Capacity (Cu. Ft.) Refrigerator Capacity (Cu. Ft.) Freezer Capacity (Cu. Ft.) Power Supply Connection Location Water Inlet Connection Location Voltage Rating   | 14.17 7.99 Right Bottom Rear Left Bottom Rear                    |
| Total Capacity (Cu. Ft.) Refrigerator Capacity (Cu. Ft.) Freezer Capacity (Cu. Ft.) Power Supply Connection Location Water Inlet Connection Location Voltage Rating Connected Load (kW Rating) @ 120 Volts² | 14.17 7.99 Right Bottom Rear Left Bottom Rear 120V/60Hz/15A      |
| Total Capacity (Cu. Ft.)  Refrigerator Capacity (Cu. Ft.)  Freezer Capacity (Cu. Ft.)  Power Supply Connection Location  Water Inlet Connection Location  Voltage Rating  Connected Load (kW Rating)        | 14.17 7.99 Right Bottom Rear Left Bottom Rear 120V/60Hz/15A 1.02 |





NOTE: For planning purposes only. Always consult local and national electric and plumbing codes. Refer to Product Installation Guide for detailed installation instructions on the web at frigidaire.com.



| Product Dimensions                  |             |
|-------------------------------------|-------------|
| A - Height (Incl. Hinges & Rollers) | 69-7/8"     |
| B-Cabinet Width/Door Width          | 35-7/8"/36" |
| C-Depth (Incl. Door)                | 28-1/2"     |
| Depth with Door Open 90°            | 45"         |

When properly installed, this model is A.D.A.-qualified based on the United States Access Board's A.D.A./A.B.A. Accessibility Guidelines and the Department of Justice's 2010 A.D.A. Standards for Accessible Design.
<sup>2</sup>For use on adequately wired 120V, dedicated circuit having 2-wire service with a separate ground wire. Appliance must be grounded for safe operation.

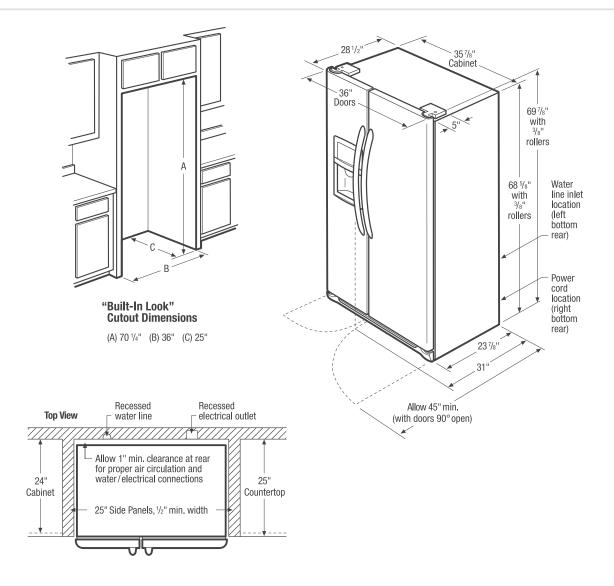
| "Built-In Look" Cutout Dimensions |         |
|-----------------------------------|---------|
| Height (Incl. Hinges & Rollers)   | 70-1/4" |
| Width                             | 36"     |
| Depth                             | 25"     |

Accessories information available on the web at frigidaire.com

#### **FRIGIDAIRE**

### Side-by-Side Refrigerator

FGHC2331PF 23 Cu. Ft. Counter-Depth



### Side-by-Side Refrigerator Specifications

- Product Shipping Weight (approx.) 325 Lbs.
- Voltage Rating 120V/60 Hz/15 Amps
- Connected Load (kW Rating) @ 120 Volts = 1.02 kW (For use on adequately wired 120V, dedicated circuit having 2-wire service with a separate ground wire. Appliance must be grounded for safe operation.)
- Amps @ 120 Volts = 8.5 Amps
- · Always consult local and national electric & plumbing codes.
- Floor should be level surface of hard material, capable of supporting fully loaded refrigerator.
- When installing refrigerator adjacent to wall, cabinet or other appliance
  that extends beyond front edge of unit, 20" minimum clearance
  recommended to allow for optimum 120° to 180° door swing, providing
  complete drawer / crisper access and removal. (Absolute 4-1/2"
  minimum clearance will ONLY allow for 90° door swing which will
  provide drawer / crisper access with restricted removal.)
- To ensure optimum performance, avoid installing in direct sunlight or close proximity to range, dishwasher or other heat source.
- For proper ventilation, front grille MUST remain unobstructed.

- Recess electrical outlet when possible.
- Water recess on rear wall recommended to prevent water line damage.
- Water Pressure Cold water line must provide between 30 and 100 pounds per square inch (psi).
- Copper tubing with 1/4" O.D. recommended for water supply line with length equal to distance from rear of unit to household water supply line plus 7 additional feet. Optional Water Supply Installation With available
- · Adjustable front rollers to assist with door alignment.

### "Built-In Look" Specifications

- Minimum opening of 70-1/4" H  $\times$  36" W  $\times$  25" D required to allow for ease of installation, proper air circulation, and plumbing/electrical connections.
- Remove all wall/floor molding prior to installation.

Note: For planning purposes only. Refer to Product Installation Guide on the web at frigidaire.com for detailed instructions.

