FRIGIDAIRE GALLERY

Freestanding Range

FGEF4085TS



Signature Features



True Convection

A third heating element and single convection fan circulate hot air throughout the oven for faster and more even multi-rack baking.



SpaceWise® Triple Expandable Element

Depending on your cooking needs, this convenient 3-in-1 element expands from 6" for small pots to 9" and 12" for larger cookware.



Quick Clean

Quickly clean your oven in 2 hours with our quick self-clean cycle.



Effortless™ Temperature Probe with Auto Keep Warm

The Effortless™ Temperature Probe allows you to set the desired finished temperature and alerts you when that temperature has been reached. The oven then holds the desired temperature of the meat by switching to a keep warm function for better cooking results.

40" Electric

Product Dimensions

 Height (Max.)
 49"

 Width
 40"

 Depth (Including Handle)
 28-1/2"

More Easy-To-Use Features

Fits-More™ Oven

A unique rack configuration creates more cooking space.

One-Touch Keep Warm Setting

Just one touch of a button keeps food warm until everything — and everyone — is ready.

Built with American Pride

Designed, engineered and assembled in the U.S.A.

Add-A-Minute

Easily add a minute to the oven timer in the middle of a cycle without resetting.

Delay Start

Set your oven to begin cooking on your schedule. It can be programmed from one to 24 hours.

Sabbath Mode (Star-K* Certified)

Available in:

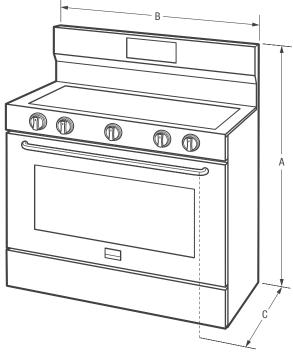


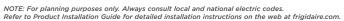
Stainless (S)

Elements	Size	Watts
Right Front	SpaceWise® Expandable 6"/9"/12"	1,200/2,000/3,000
Right Rear	6"	1,200
Left Front	7"/Bridge	1,800/2,600
Left Rear	7"	1,800
Center	Keep Warm Zone	100

FRIGIDAIRE GALLERY.

Factoria		
Features		
Oven Control/Timing System	Express-Select® Controls	
Surface Type	Black Ceramic Glass	
Window	Large	
Exterior Door Finish	Stainless Steel	
Handle Design	Stainless Steel	
Exterior Finish (Side Panels)	Black	
Convection System	True Convection	
Oven Cleaning System	Self Clean	
Drawer Functionality		
Oven Controls		
Bake/Broil	Yes/Variable (400-550°F)	
Effortless™ Convection Conversion	Yes	
Convection Bake/Broil/Roast	Yes/No/Yes	
Quick Preheat	Yes	
Effortless™ Temperature Probe	Yes	
Keep Warm	Yes	
Add-a-Minute	Yes	
Delay Start	Yes	
Self Clean	2, 3, 4 Hours	
Quick Clean	Yes	
Delay Clean	Yes	
Kitchen Timer/Timed Cook Option	Yes/Yes	
Auto Oven Shut-Off	6 Hours	
Oven Lock-Out	Yes	
Cooktop Features		
Right Front Element (Watts)	SpaceWise* Expandable 6"/9"/12" - 1,200/2,000/3,000	
Right Rear Element (Watts)	6" - 1,200	
Left Front Element (Watts)	7"/Bridge - 1,800/2,600	
Left Rear Element (Watts)	7" - 1,800	
Center Element (Watts)	Keep Warm Zone - 100	
Oven Features		
Capacity (Cu.Ft.)	6.4	
Oven Light	2 Halogen	
Hidden Bake Element	Yes	
Rack Configuration	3 Heavy Duty	
Baking System	Even Baking Technology	
Broiling System	Vari-Broil™	
Bake/Broil Elements (Watts)	3,000/4,000	
Certifications		
Sabbath Mode (Star-K* Cert.)	Yes	
Specifications		
Oven Interior (H x W x D)	18-5/8" x 30-1/8" x 19-1/2"	
Power Supply Connection Location	Middle Bottom Rear	
Voltage Rating	240V/208V/60Hz	
Connected Load (kW Rating) @ 240/208 Volts	13/9.8	
Amps @ 240/208 Volts	54.2/47.1	
Minimum Circuit Required (Amps)	40	







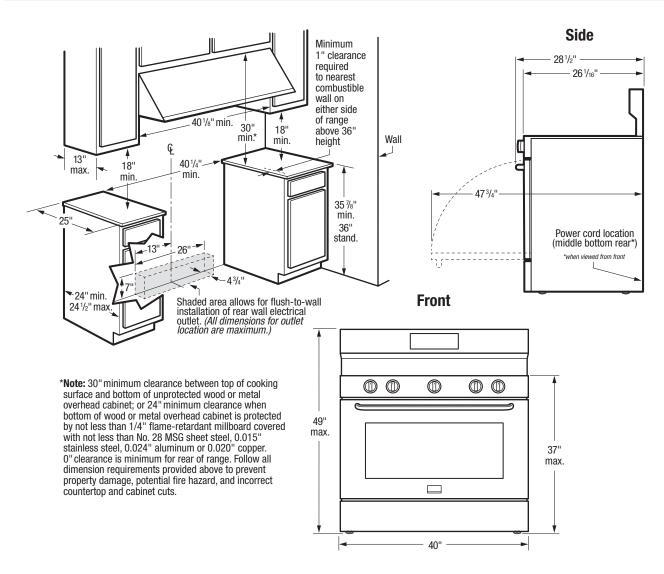
Product Dimensions	
A - Height (Max.)	49"
B-Width	40"
C-Depth (Including Handle)	28-1/2"
Depth with Door Open 90°	47-3/4"

Cabinet Cutout Dimensions	
Height (Standard)	36"
Width (Min.)	40-1/4"
Depth (Min.)	24"

Accessories information available on the web at **frigidaire.com**

Shipping Weight (Approx.)

370 Lbs.



Freestanding Range Specifications

- Product Shipping Weight (approx.) 370 Lbs.
- Single phase 4-wire cable, 120/240 or 120/208 Volt, 60 Hertz, fused on both sides of line with ground.
- Connected Load (kW Rating) @ 240/208 Volts = 13/9.8kW
- Amps @ 240/208 Volts = 54.2/47.1 Amps
- Recommended Circuit Breaker 50 Amps (40 Amps minimum)
- · Always consult local and national electric codes.
- Make sure wall coverings around range can withstand heat generated by range.
- Floor beneath range MUST be solid and level.
- Overhead cabinetry should not exceed a 13" maximum depth.
- Linoleum or any other synthetic floor covering located beneath range, must be capable of withstanding minimum heat of 90° F above room temperature without shrinking, warping or discoloring. Insulating pad or 1/4"-thick plywood required between range and a carpeted floor.
- Do not obstruct flow of combustion air at oven vent nor around base or beneath lower front panel of range. Range requires fresh air for proper operation.

- Absolute minimum horizontal distance between overhead cabinets installed to either side of appliance must be no less than 40-1/8".
- Range can be installed flush to wall with 0" minimum rear clearance.
- 1" minimum clearance required from edge of rangetop to nearest combustible wall on either side of range above 36" height.
- Allow 30" minimum clearance between top of cooking surface and bottom of unprotected wood or metal overhead cabinet; or 24" minimum clearance when bottom of wood or metal overhead cabinet is protected by not less than 1/4" flame retardant millboard covered with not less than No. 28 MSG sheet steel, 0.015" stainless steel, 0.024" aluminum or 0.020" copper.
- To reduce risk of fire when using overhead cabinetry, install range hood that projects horizontally a recommended minimum of 5" beyond bottom of cabinets.
- Follow all dimension requirements provided to prevent property damage, potential fire hazard, and incorrect countertop and cabinet cuts

Note: For planning purposes only. Refer to Product Installation Guide on the web at frigidaire.com for detailed instructions.

