# FRIGIDAIRE

# Freestanding Ranges

FFGF3017L S/W/B



# Signature Features

## Ready-Select® Controls

Select options or control cooking temperature with our easy-to-use controls.

### **Sealed Gas Burners**

Enjoy easier cleanup and a burner that stays looking great.

# 12,000 BTU Sealed Burner

For responsive cooking when using large pots and pans.

# Black Matte Finish with Cast Iron Grates

A premium finish to complement the durable burner grates.

## 30" Gas

#### **Product Dimensions**

 Height (Max.)
 47-3/4"

 Width
 29-7/8"

 Depth (Including Handle)
 29-1/4"

#### More Easy-To-Use Features

#### Low Simmer Burner

Perfect for delicate foods and sauces.

#### **Even Baking Technology**

Our latest technology ensures even baking every time.

#### Extra-Large Window

Our extra-large oven window lets you easily see what's inside.

#### Hi/Lo Broil Option

Offers two-position broiling and variable temperature control for more control.

#### **Timed Cook Option**

**Electronic Kitchen Timer** 

#### **Bright Lighting**

Our bright lighting makes it easy to see what's inside.

## Manual Clean Oven

Broil and Serve™ Drawer

Attractive Stainless Steel Exterior<sup>1</sup>

#### LP Gas Conversion Option

#### Available in:



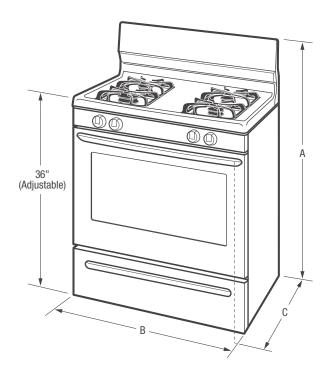
Burners	BTU
Right Front	12,000
Right Rear	5,000
Left Front	9,500
Left Rear	9,500

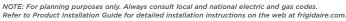
<sup>1</sup>Select model only.

FFGF3017L S/W/B 30" Gas

Features		
Oven Control/Timing System	Ready-Select® Controls	
Surface Type	Black Porcelain (S), Color-Coordinated Porcelain (W/B)	
Sealed Gas Burners	Yes	
Grates	Cast Iron with Black Matte Finish	
Window	Extra-Large	
Exterior Door Finish	Stainless Steel (S), Color-Coordinated (W/B)  Black (S), Color-Coordinated (W/B)  Black (S), Color-Coordinated (W/B)	
Handle Design		
Exterior Finish (Side Panels)		
Convection System		
Oven Cleaning System	Manual Clean	
Drawer Functionality	Broil	
Oven Controls		
Bake	Yes	
Broil	Low and High	
Add-a-Minute		
Delay Bake		
Self-Clean		
Quick Clean Option		
Delay Clean		
Kitchen Timer	Yes	
Timed Cook Option	Yes	
Auto Oven Shut-Off		
Oven Lock-Out		
Cooktop Features		
Right Front Burner (BTU)	12,000	
Right Rear Burner (BTU)	5,000	
Left Front Burner (BTU)	9,500	
Left Rear Burner (BTU)	9,500	
Center Extra Zone Burner (BTU)		
Oven Features		
Capacity (Cu.Ft.)	4.2	
Oven Light	1	
Rack Configuration	2 Standard	
Even Baking System	Yes	
Broiling System	Vari-Broil™ Hi/Lo	
Bake Burner / Broil Burner (BTU)	18,000/18,000	
Optional Accessories		
LP Gas Conversion Kit	PN# GRLP3	
Specifications		
Oven Interior (H x W x D)	17-5/8" x 24-3/8" x 19-3/4"	
Power Supply Connection Location	Left Bottom Rear	
Gas Supply Connection Location	Right Bottom Rear	
Voltage Rating	120V/60Hz/15A	
Connected Load (kW Rating) @ 120 Volts <sup>1</sup>	1.8	
Amps @ 120 Volts	15	
Shipping Weight (Approx.)	150 Lbs.	

<sup>1</sup>For use on adequately wired 120V, dedicated circuit having 2-wire service with a separate ground wire. Appliance must be grounded for safe operation.



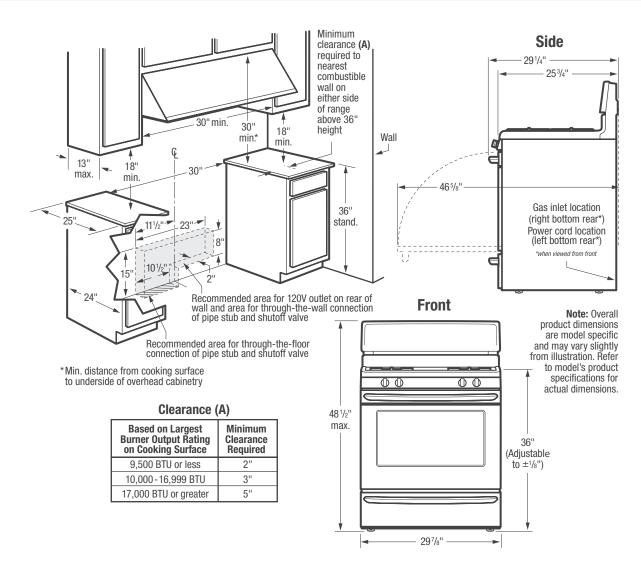




Product Dimensions	
A-Height (Max.)	47-3/4"
B-Width	29-7/8"
C-Depth (Including Handle)	29-1/4"
Depth with Door Open 90°	46-5/8"

Cabinet Cutout Dimensions	
Height (Standard)	36"
Width (Min.)	30"
Depth (Min.)	24"

Accessories information available on the web at **frigidaire.com** 



#### **Freestanding Range Specifications**

- Product Shipping Weight (approx.) 150 Lbs.
- Voltage Rating 120V/60 Hz/15 Amps
- Connected Load (kW Rating) @ 120 Volts = 1.8kW
  (For use on adequately wired 120V, dedicated circuit having 2-wire service with a separate ground wire. Appliance must be grounded for safe operation.)
- Amps @ 120 Volts = 15 Amps
- · Always consult local and national electric and gas codes.
- Make sure wall coverings around range can withstand heat generated by range.
- Linoleum or any other synthetic floor covering located beneath range, must be capable of withstanding minimum heat of 90° F above room temperature without shrinking, warping or discoloring. Insulating pad or 1/4"-thick plywood required between range and a carpeted floor.
- Do not obstruct flow of combustion air at oven vent nor around base or beneath lower front panel of range. Range requires fresh air for proper burner combustion.
- Do not install range beneath any downward-blowing, overhead vent hood or air curtain.
- Range ships with 3/4" factory regulator.
- Range is LP Gas convertible. (Optional LP Gas Conversion Kit available.)

- Floor beneath range MUST be solid and level.
- Overhead cabinetry should not exceed a 13" maximum depth.
- Absolute minimum horizontal distance between overhead cabinets installed to either side of appliance must be no less than maximum width of appliance.
- Range can be installed flush to wall with 0" minimum rear clearance.
- Minimum clearance required (from edge of rangetop to nearest combustible wall on either side of range above 36" height) is based on largest burner output rating on cooking surface.
- To reduce risk of fire when using overhead cabinetry, install range hood that projects horizontally a recommended minimum of 5" beyond bottom of cabinets.
- Follow all dimension requirements provided to prevent property damage, potential fire hazard, and incorrect countertop and cabinet cuts.

Note: For planning purposes only. Refer to Product Installation Guide on the web at frigidaire.com for detailed instructions.

#### **Optional Accessories**

• LP Gas Conversion Kit - (PN# GRLP3)



FRIGIDAIRE.