## FRIGIDAIRE

# Dishwashers FFBD2412S S/M/W/B/Q



## Signature Features

## **Excellent Washing System**

Our dual spray arm system gives you a thorough clean every time.

#### Sensor

Automatically adjusts the cycle time based on how much cleaning your dishes need.

## **Energy Saver Plus Cycle**

Eco-Friendly cycle uses less energy without compromising cleaning performance.

## SpaceWise® Silverware Basket

There's a place for all of your silverware in our multi-compartment, removable basket.

### 24" Built-In

#### **Product Dimensions**

 Height (Adjustable)
 33-1/2" - 35"

 Width
 24"

 Depth (Including Door)
 25"

#### More Easy-To-Use Features

#### **Built with American Pride**

Designed, enginereed and assembled in the U.S.A.

#### NSF®-Certified

Sanitize cycle removes 99.9% of common household bacteria.

#### **ENERGY STAR®-Certified**

Maximize your energy and dollar savings with ENERGY STAR\*-Certified Appliances.

#### **Delay Start**

Set your dishwasher to run on your schedule. It can be set to run 2, 4 or 6 hours in advance.

## Stemware Holders & 2 Cupshelves

Keep cups and glasses organized and in place.

#### Fits up to 14 Place Settings

Cleans 14 place settings in one cycle.

#### Quiet

Run your dishwasher while you're in the same room. It runs at 55 dBA.

#### 5 Wash Cycles

#### 4 Wash Options

ENERGY STAR\*

NSF\* International Certification



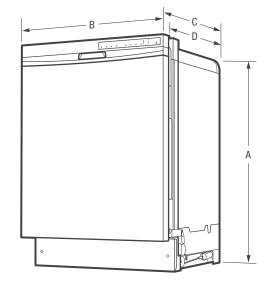


## Available in:



## FRIGIDAIRE.

Features	
Control Design	Ready-Select®
Digital Display	
Door Latch	Pull Latch
Stay-Put Door Hinge Design	
Low Rinse-Aid Indicator Light	
Interior Design	Tall Tub
Interior Color	White
Wash System	Direct Feed
Wash Levels/Wash Speeds	5/1
Sound Package	Ultra Quiet III
Filter	Plastic
Filter Trap	Removable
Soft Food Disposer	Yes
dB Level	55
Drying System	Effortless™ Dry
Cycles	
Number of Cycles	5
Heavy	Yes
Normal	Yes
Light	Yes
Quick	
Favorite	
China/Crystal	
Rinse Only	Yes
Energy Saver Plus	Yes
Upper Rack Wash Only	
Pots and Pans	
Cycle Indicator Light	
Control Lock	Yes
Options	
Heat/No Heat Dry	Yes
Hi-Temp Wash	Yes
NSF® Certified Sanitize Rinse	Yes
Delay Start	2-4-6 Hour
Rack System	
Rack Design	Better
Rack Coating	PVC
Upper Rack -	
Stemware/Champagne Glass Holders	
Fold-Down Tines	
Cup Shelves	2
Lower Rack -	
SpaceWise* Silverware Basket	Ultra 1
Fold-Down Tines	
Small Items Cover	
Certifications	
ENERGY STAR*	Yes
NSF® International Certification	Yes
Specifications	
Water Inlet Location	Bottom Left
Water Usage (Gallons)	4.9 - 8.5
Water Pressure (PSI)	20 - 120
Integral Air Gap on Supply	Yes
Leveling Legs	4
Power Supply Connection Location	Right Bottom Front
Voltage Rating	120V/60Hz
Connected Load (kW Rating) @ 120 Volts <sup>1</sup>	1.20
A 0 100 1/ II	
Amps @ 120 Volts Shipping Weight (Approx.)	10.0 83 Lbs.





NOTE: For planning purposes only. Always consult local and national electric and plumbing codes. Refer to Product Installation Guide for detailed installation instructions on the web at frigidaire.com.

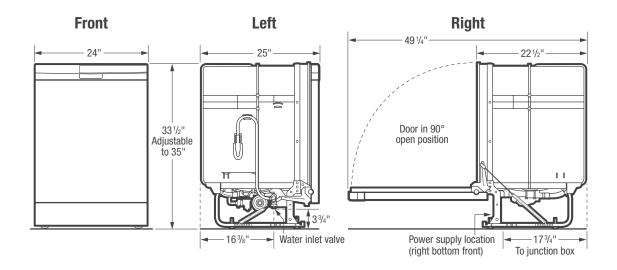
Product Dimensions	
A - Height (Adjustable)	33-1/2" - 35"
B-Width	24"
C-Depth (Including Door)	25"
D-Depth (To Tub Flange)	22-1/2"
Depth with Door Open 90°	49-1/4"

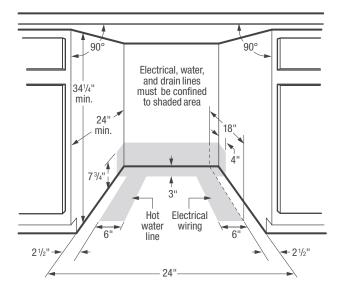
Cutout Dimensions	
Height (Min.)	34-1/4"
Height (Max.)	35"
Width (Min.)	24"
Depth (Min.)	24"

Accessories information available on the web at **frigidaire.com** 

#### FRIGIDAIRE.

<sup>1</sup>For use on adequately wired 120V, dedicated circuit having 2-wire service with a separate ground wire. Appliance must be grounded for safe operation.





#### **Dishwasher Specifications**

- Product Shipping Weight (approx.) 83 Lbs.
- Voltage Rating 120V/60 Hz/15 Amps (maximum 20 Amps if connected with disposer)
- · Connected Load (kW Rating) @ 120 Volts = 1.20 kW (For use on adequately wired 120V, dedicated circuit having 2-wire service with a separate ground wire. Appliance must be grounded for safe operation.)
- Amps @ 120V = 10 Amps
- Always consult local and national electric & plumbing codes.
   Meets requirements of ASSE 1006 integral air gap on supply.
- Water Pressure Hot water line to dishwasher must provide between 20 and 120 pounds per square inch (psi) with at least 120°F hot water temperature.
- · Make sure location has correct drain, water and electrical outlets to make connections - MUST be confined to shaded areas.
- Electrical and water supplies should enter cabinet opening on floor, or through back or side walls, as shown in shaded areas.
- Keep back free of drain, water & electrical supply.
- · Connections preferably located toward left side of dishwasher. Do not cross drain, water or electrical lines in front of motor, blower or frame.

- If connecting drain hose to sink trap, local code may require installation of Air Gap Kit (not included).
- When installing adjacent to wall, cabinet or other obstruction that extends beyond front edge of unit, allow 2" minimum clearance between opened door and obstruction.
- Floor should be flat and free of obstructions with carpet removed to provide motor clearance.
- · When installing at end of cabinet line, sides and back must be fully enclosed.
- Do not install unit under a cooktop, damage will occur.
- Recommended to seal cabinets, enclosing all sides of dishwasher, including underside of countertop, with oil-based paint or moistureproof polyurethane to prevent possible steam/moisture damage.
- Once installation is complete, Cabinet Seal Kit (PN# 154528701) available to seal between unit and cabinets.

Note: For planning purposes only. Refer to Product Installation Guide on the web at frigidaire.com for detailed instructions.

#### **Optional Accessories**

Cabinet Seal Kit (PN# 154528701).

