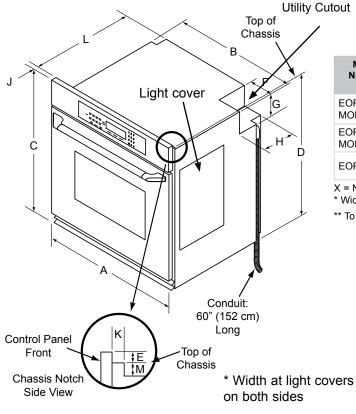
EOR, MOR

27", 30", 36" Wide, Single,

Renaissance Wall Ovens





Model Number	Overall Width (A)	Chassis Width (B)*	Overall Height (C)	Chassis Height (D)**	Control Panel Overlay (E)
EORS127/ MORS127	26 7/8" (68.3 cm)	25 3/8" (64.5 cm)	28 7/16"	27 1/2" (69.9 cm)	15/16" (23.8 cm)
EORS130/ MORS130	29 7/8" (75.9 cm)	28 3/8" (72.1 cm)	(72.4 cm)		
EORS136	35 7/8" (91.1 cm)	34 3/8" (87.3 cm)	28 5/8" (72.7 cm)	27 5/8" (70.2 cm)	1" (2.5 cm)

1/2

All tolerances: +1/16", -0, (+1.6mm, -0) unless otherwise stated

X = Number of convection ovens

* Width at light covers on sides

** To top of chassis notch behind control panel

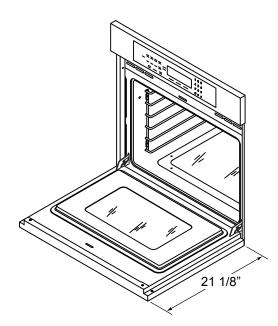
Model Number	Dedicated Circuit Requirements*	Total Connected Load		
EORS127		5.0 kW (20.8 Amp.)		
MORS127				
EORS130	240 Vac 60 Hz, 30 Amp.			
MORS130	50 Amp.			
EORS136		5.3 kW (22 Amp.)		

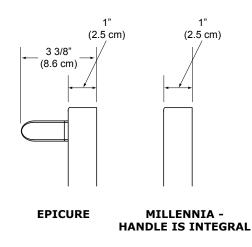
PLANNING

GUIDE

* The above specifications are for reference only. See the appliance data plate for exact specifications.

	Utility Cutout Width (F)	Utility Cutout Height (G)	Utility Cutout Depth (H)	Control Panel Depth (J)	Notch Depth (K)	Chassis Depth (L)	Notch Height (M)
All Models	5"	5 ¼"	6"	1"	1 1/8"	24"	1"
	(12.7 cm)	(13.3 cm)	(15.2 cm)	(2.54 cm)	(2.9 cm)	(61.0 cm)	(2.5 cm)





Specifications are subject to change without notice. See installation instructions for additional details.

Web: http://www.Dacor.com Corporate Phone: 800-793-0093

1.3

EOR, MOR



Revised

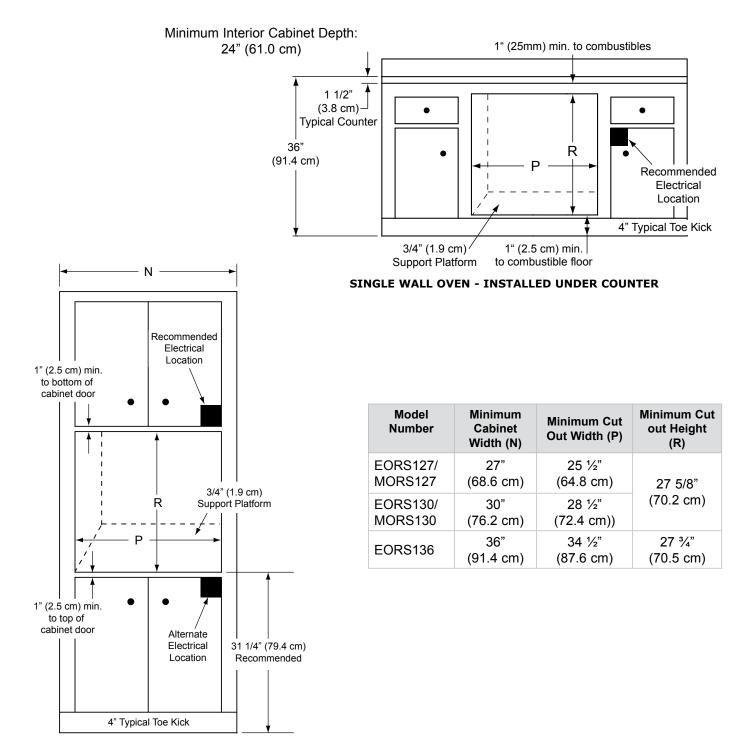
08/15/08

27", 30", 36" Wide, Single, Renaissance Wall Ovens

PLANNING GUIDE

All tolerances: +1/16", -0, (+1.6mm, -0) unless otherwise stated

2/2



SINGLE WALL OVEN - CUT OUT DIMENSIONS