Project Planning Guide

Built-In Trim Kits

WRIGHT SOMETEC MONEY PERIMETEC MONEY WAS LL FUNCTION MODE, THE WALL BECOMES





Achieve Your Vision

A true built-in kitchen design can be accomplished by using the Electrolux Built-In Trim Kits for refrigeration and freezer products in new construction, remodeling or replacement of existing units.

Electrolux and Electrolux ICON®
All Freezer and All Refrigerator can be installed as a pair or individually for the ultimate in built-in styling and convenience.

The French Door and Side-by-Side Counter-Depth Refrigerators can also achieve built-in styling with a Louvered or Collar Trim Kit. The distinctive, streamlined Electrolux collection will enhance the beauty and versatility of your kitchen.



Signature Styling All Freezer & All Refrigerator (El32AF65JS & El32AR65JS) 4-5							
All Freezer & All Refrigerator (El32AF65JS & El32AR65JS)	4-5						
All Freezer & All Refrigerator (E32AF75JPS & E32AR75JPS)	6-7						
Planning Information							
Trim Kit Compatibility	8						
All Freezer & All Refrigerator Trim Kits:							
 Louvered Trim Kits (ECP8436SS & ECP8472SS) 	9						
 Collar Trim Kits (ECP7236SS & ECP7272SS) 	10						
 Louvered/Collar Trim Kits (TRIMKITSS1 & TRIMKITSS2) 	11						
Counter-Depth French Door Refrigerator Trim Kits:							
 Louvered Trim Kit (241723001) 	12						
Collar Kit (ECK23CDS)	13						
Counter-Depth Side-by-Side Refrigerator Trim Kits:							
Louvered Trim Kit (4480)	14						
Collar Kit (ECK23CDS)	15						
General Installation Guidelines:							
For All Freezer & All Refrigerator	16						
For Counter-Depth French Door Refrigerator	17						
For Counter-Depth Side-by-Side Refrigerator	18						
Planning Sketches & Notes	19						





The Trim Kits are designed for replacement installation of specified Sub-Zero® brand units when installed with an Electrolux All Freezer and/or All Refrigerator, or for a new-build installation.





Stainless Steel Louvered Trim Kits

Designed for built-in installation with All-Freezer and All-Refrigerator models El32AF65JS and El32AR65JS; as a replacement option for the Sub-Zero® brand 650 Series models and for newbuild installation.



Stainless Steel Collar Trim Kits

Designed for built-in installation with All-Freezer and All-Refrigerator models El32AF65JS and El32AR65JS; as a replacement option for the Sub-Zero® brand 601 Series models and for newbuild installation.



Louvered/ Collar Trim Kits

Designed for built-in installation with All-Freezer and All-Refrigerator models El32AF65JS and El32AR65JS; as a replacement option for models E32AF75FPS and E32AR75FPS and for newbuild installation.



38 Cu. Ft. Total Capacity

19 cu.ft. freezer capacity, 19 cu.ft. refrigerator capacity.

Perfect Organization System

Our organization system features Luxury-Glide® drawers with removable / adjustable dividers and two mini baskets, Perfect Bins™door storage that tilts out for easy access and a condiment shelf, so you can keep food organized and easily at hand.

Alarm System

Notifies you if there's been a power failure, if a door stays open longer than five minutes and if the interior temperature of the refrigerator rises above 56 degrees or if the freezer rises above 23 degrees for more than 60 minutes.

Luxury-Quiet[™] Design

Designed for consistently quiet operation.



PureAdvantage® Air Filter

Keeps clean, filtered air circulated throughout to prevent odor transfer.

Sure-2-Fit® Capacity

Our most usable space inside gives you plenty of space for everything from party platters and beverages to kids' snacks and juice boxes.

Filter replacement reset button and indicator.

PureAdvantage® Air Filter

Automatic Ice Maker Ensures you'll always have extra ice on hand.



IQ-Touch™ Controls

For those who like to have their options always visible on the IQ-Touch control panel.

IQ-Touch" Controls

Optional Louvered Trim Kit (TRIMKITSS2)



Soft Freeze™ Bin

Perfect storage for things like ice cream or anything vou want to keep frozen. but still soft for serving.

contents clearly visible.

large items like party trays – up to 26" wide.

Luxury-Glide® Full-Width Freezer Drawers

Drawers glide out smoothly and fully extend giving you easy access to what's inside.



Luxury-Glide® Crisper Drawers

Drawers smoothly glide out and keep produce fresh with adjustable humidity control and minimal temperature variation.

Perfect Bins™ Door Storage Convenient door storage

bins tilt-out for easy access and can even be removed for even easier access



Sabbath Mode Star-K® Certified



☑ Electrolux ICON®

The Trim Kits are designed for replacement installation of specified Sub-Zero® brand units when installed with an Electrolux ICON® All Freezer and/or All Refrigerator, or for a new-build installation.





Stainless Steel Louvered Trim Kits

Designed for built-in installation with All-Freezer and All-Refrigerator models E32AF75JPS and E32AR75JPS; and as a replacement option for the Sub-Zero® brand 650 Series models and for newbuild installation.



Stainless Steel Collar Trim Kits

Designed for built-in installation with All-Freezer and All-Refrigerator models E32AF75JPS and E32AR75JPS; and as a replacement option for the Sub-Zero® brand 601 Series models and for newbuild installation.



Louvered/ Collar Trim Kits

Designed for built-in installation with All-Freezer and All-Refrigerator models E32AF75JPS and E32AR75JPS; as a replacement option for models E32AF75FPS and E32AR75FPS and E32AR75FPS and for newbuild installation.



Optional Louvered Trim Kit

(TRIMKITSS2)

38 Cu. Ft. Total Capacity

19 cu.ft. freezer capacity, 19 cu.ft. refrigerator capacity.

Custom-Design™ Organization System

The ultimate organization system features Smooth-Glide® drawers with removable/adjustable dividers and two mini baskets and Perfect Door Storage Bins.

Alarm System

Notifies you if there's been a power failure, if a door stays open longer than five minutes and if the interior temperature of the refrigerator rises above 56 degrees or if the freezer rises above 23 degrees for more than 60 minutes.

Luxury-Quiet™ Design

Designed for consistently



PureAdvantage® Air Filter Keeps clean, filtered air circulated throughout to prevent odor transfer.

Custom-Fit™ Capacity

More space inside to store whatever you need including large platters.

PureAdvantage® Air Filter

Filter replacement reset button and indicator.

Automatic Ice Maker

Ensures you'll always have extra ice on hand.



Custom-Set





Soft Freeze™ Bin

Perfect storage for things like ice cream or anything vou want to keep frozen. but still soft for serving.

light as you open the door.

Smooth-Glide® Freezer Drawers

Full-width drawers glide out smoothly and fully extend giving you easy access to what's inside.

Smooth-Glide® Crisper Drawers

Crisper Drawers smoothly glide out and keep even the most delicate fruits and vegetables fresh with adjustable humidity control and minimal temperature variation.

Perfect Bins™ Door Storage

Convenient door storage bins tilt-out for easy access and can even be removed for even easier access.



Sabbath Mode Star-K® Certified



Installation Options	Trim-Kit Compatible Refrigeration Models	Refrigeration Trim Kits								
		Single Louvered Trim Kit (ECP8436SS)	Double Louvered Trim Kit (ECP8472SS)	Single Collar Trim Kit (ECP7236SS)	Double Collar Trim Kit (ECP7272SS)	Single 79" Louvered/ 75" Collar Trim Kit (TRIMKITSS1)	Double 79" Louvered/ 75" Collar Trim Kit (TRIMKITSS2)	Louvered Trim Kit (241723001)	Louvered Trim Kit (4480)	Collar Kit (ECK23CDS)
All Freezers &	All Refrigerato	rs								
New Build for	EI32AF65JS/ EI32AR65JS	•	•	•	•	(79" or 75")	(79" or 75")			
	E32AF75JPS/ E32AR75JPS	•	•	•	•	(79" or 75")	(79" or 75")			
Replacement of	E32AF75FPS/ E32AR75FPS					O (79")	O (79")			
Replacement of	Sub-Zero® 650 Series	0	0							
	Sub-Zero® 601 Series			0	0					
Counter-Dept	h French Door I	Refrigerators								
New Build for	E23BC78IPS							•		•
	E23BC78ISS							•		•
	E23BC68JPS							•		•
	E23BC68JSS							•		•
Counter-Dept	h Side-By-Side	Refrigerators								
New Build for	E23CS78HPS								•	•
	E23CS78HSS								•	•

[■] New-Build Installation
○ Replacement Installation

Built-In Trim Kits

For specifications and installation information, refer to Trim Kits' Planning Information.

All Freezers & All Refrigerators



Louvered Trim Kit PN# ECP8436SS



Louvered Trim Kit PN# ECP8472SS



Collar Trim Kit PN# ECP7236SS



Collar Trim Kit PN# ECP7272SS



Louvered Trim Kit (79") PN# TRIMKITSS1



Louvered Trim Kit (79") PN# TRIMKITSS2



Collar Trim Kit (75") PN# TRIMKITSS1

Counter-Depth Side-by-Side Refrigerators



Collar Trim Kit (75") PN# TRIMKITSS2

Counter-Depth French Door Refrigerators



Louvered Trim Kit PN# 241723001



Collar Kit PN# ECK23CDS

Louvered Trim Kit PN# 4480



Collar Kit PN# ECK23CDS



For replacement installation of Sub-Zero® brand 650 Series models or for new-build installation – when installed with All-Freezer models El32AF65FS, E32AF75FPS and All-Refrigerator models El32AR65FS, E32AR75FPS

84" Single & Double Louvered Trim Kits for All Freezer and All Refrigerator

Designed for replacement installation of any built-in model(s) having pre-existing opening(s) with same cutout dimensions as stated below; or for new-build installation.

Kits Include: Louvered grille, side and center trim pieces, kickplate, leveling system and 261/2 hardware. (Center trim included with Double Trim Kit PN# ECP8472SS only.) Single & Double Trim Kit Dimensions For installation with models: 10 13/16" Louvered arille 713/8" All Freezers EI32AF65JS All Refrigerator All Freezer E32AF75JPS **All Refrigerators** 70 5/8" El32AŘ65JS E32AR75JPS Side trim pieces *heiaht 33/4" (Double kit) / 2" (Single kit) without 6 1/4" Kickplate leveling system Floor Allow at **Single & Double Cutout Dimensions** least 57 1/4" with door in 90° open position Single Trim Kit Double Trim Kit Leveling System D (Double units) PN# ECP8436SS PN# ECP8472SS (2) per unit raises D (Single unit) height 2 9/16" min. Trim Kit Dimensions **Trim Kit Dimensions** Only available with (A) 83 13/16" (B) 36 3/16" (A) 83 13/16" (B) 72" **Cutout Dimensions Cutout Dimensions** C (C) 833/4" (D) 351/2" (C) 833/4" (D) 71 1/2" (E) 24" min.† (E) 24" min.1 †Minimum depth from face of wall or cabinet side panels and requires recessed electrical outlet(s) and water line

Installation Notes:

or on web.

³/₄" min. →

Installation Specifications

→ 3/4" min.

 New-Build Installation – Louvered Trim Kits (PN# ECP8436SS & PN# ECP8472SS) are designed for built-in installation with All-Freezer models Ei32AF65JS, E32AF75JPS and All-Refrigerator models Ei32AR65JS, E32AR75JPS.

Wall or

- Replacement Installation Louvered Trim Kits (PN# ECP8436SS & PN# ECP8472SS) are designed as built-in replacement option for Sub-Zero® brand 650 Series models when installed with All-Freezer models Ei32AF65JS, E32AF75JPS and All-Refrigerator models El32AR65JS, E32AR75JPS into pre-existing cutout opening(s).
- To use Single Louvered Trim Kit (PN# ECP8436SS), an enclosure is required around All Freezer or All Refrigerator having an opening of 83-3/4" H x 35-1/2" W with minimum cabinet side panels of 24" D x 3/4" W.
- To use Double Louvered Trim Kit (PN # ECP8472SS), an enclosure is required around All Freezer and All Refrigerator having an opening of

83-3/4" H x 71-1/2" W with minimum cabinet side panels of 24" D x 3/4" W. (Double Trim Kit includes hardware to secure side-by-side units together.)

Trim kit attaches directly to unit(s) and can be secured to cutout opening. Double Trim Kit also includes hardware to secure side-by-side units together. Refer to detailed kit installation instructions packed with kit

- Trim Kit attaches directly to unit(s) and can be secured to cutout opening.
- Minimum 24" depth requires recessed electrical outlet(s) and water line.
- Cabinet or soffit above unit must extend out to same depth as side panels.
- Clear, adequate floor space required for Trim Kit assembly.
- For detailed Trim Kit installation, refer to instructions packed with kit or on web.
- For detailed All Freezer and/or All Refrigerator installation, refer to model-specific product page and installation guide on web.



32"

For replacement installation of Sub-Zero® brand 601 Series models or for new-build installation – when installed with All-Freezer models El32AF65FS, E32AF75FPS and All-Refrigerator models El32AR65FS, E32AR75FPS

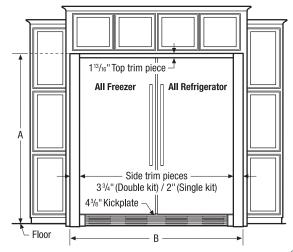
72" Single & Double Collar Trim Kits for All Freezer and All Refrigerator

Designed for replacement installation of any built-in model(s) having pre-existing opening(s) with same cutout dimensions as stated below; or for new-build installation.

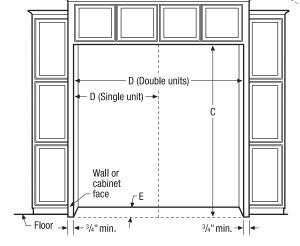
Kits Include:

Top, side and center trim pieces, kickplate and hardware. (Center trim included with Double Trim Kit PN# ECP7272SS only.)

Single & Double Trim Kit Dimensions



Single & Double Cutout Dimensions



For installation with models: All Freezers EI32AF65JS E32AF75JPS All Refrigerators EI32AR65JS E32AR75JPS Allow at least 57'/4" with door in 90° open position

Single Trim Kit PN# ECP7236SS

Trim Kit Dimensions(A) 72 13/16" (B) 36 3/16" (Cutout Dimensions

(C) 72³/₄" (D) 35 ½" (E) 24" min.†

Double Trim Kit PN# ECP7272SS

Trim Kit Dimensions (A) $72^{\,13}/_{16}{}^{\shortparallel}$ (B) $72^{\, \shortparallel}$

Cutout Dimensions (C) 72³/₄" (D) 71 ¹/₂" (E) 24" min.[†]

†Minimum depth from face of wall or cabinet side panels and requires recessed electrical outlet(s) and water line.

Installation Notes:

Trim kit attaches directly to unit(s) and can be secured to cutout opening. Double Trim Kit also includes hardware to secure side-by-side units together. Refer to detailed kit installation instructions packed with kit or on web.

Installation Specifications

- New-Build Installation Collar Trim Kits (PN# ECP7236SS & PN# ECP7272SS) are designed for built-in installation with All-Freezer models Ei32AF65JS, E32AF75JPS and All-Refrigerator models Ei32AR65JS, E32AR75JPS.
- Replacement Installation Collar Trim Kits (PN# ECP7236SS & PN# ECP7272SS) are designed as built-in replacement option for Sub-Zero® brand 601 Series models when installed with All-Freezer models El32AF65JS, E32AF75JPS and All-Refrigerator models El32AR65JS, E32AR75JPS into pre-existing cutout opening(s).
- To use Single Collar Trim Kit (PN # ECP7236SS), an enclosure is required around All Freezer or All Refrigerator having an opening of 72-3/4" H x 35-1/2" W with minimum cabinet side panels of 24" D x 3/4" W.
- To use Double Collar Trim Kit (PN# ECP7272SS), an enclosure is required around All Freezer and All Refrigerator having an opening of 72-3/4" H x 71-1/2"W with minimum cabinet side panels of 24" D x 3/4"W.
 (Double Trim Kit includes hardware to secure side-by-side units together.)

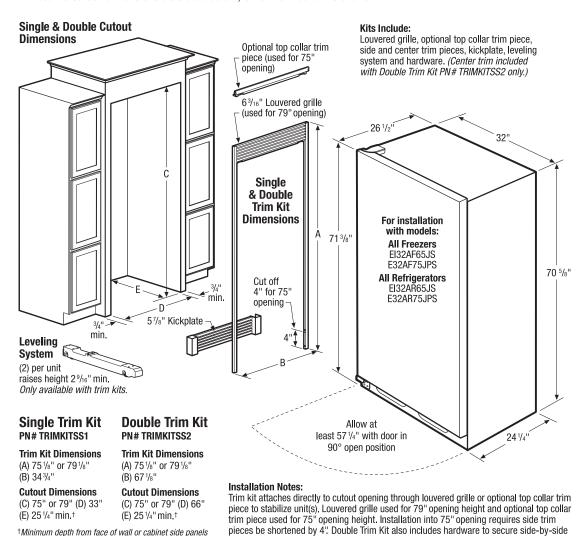
- Trim Kit attaches directly to unit(s) and can be secured to cutout opening.
- Minimum 24" depth requires recessed electrical outlet(s) and water line.
- Cabinet or soffit above unit must extend out to same depth as side panels.
- · Clear, adequate floor space required for Trim Kit assembly.
- For detailed Trim Kit installation, refer to instructions packed with kit or on web.
- For detailed All Freezer and/or All Refrigerator installation, refer to model-specific product page and installation guide on web.



For replacement installation of models E32AF75FPS, E32AF75FPS or for new-build installation – when installed with All-Freezer models El32AF65FS, E32AF75FPS and All-Refrigerator models El32AR65FS, E32AR75FPS

79" Single & Double Louvered Trim Kit or 75" Single & Double Collar Trim Kit for All Freezer and All Refrigerator

Designed for replacement installation of any built-in model(s) having pre-existing opening(s) with same cutout dimensions as stated below; or for new-build installation.



Installation Specifications

• New-Build Installations - Louvered/Collar Trim Kits (PN # TRIMKITSS1 & PN # TRIMKITSS2) are designed for built-in installation with All-Freezer models El32AF65JS, E32AF75JPS and All-Refrigerator models El32AR65JS, E32AR75JPS. New-build installation can use 79" opening height with use of louvered grille; or 75" opening height with use of optional top collar trim piece which also requires side trim pieces to be shortened by 4".

†Minimum depth from face of wall or cabinet side panels

and requires recessed electrical outlet(s) and water line.

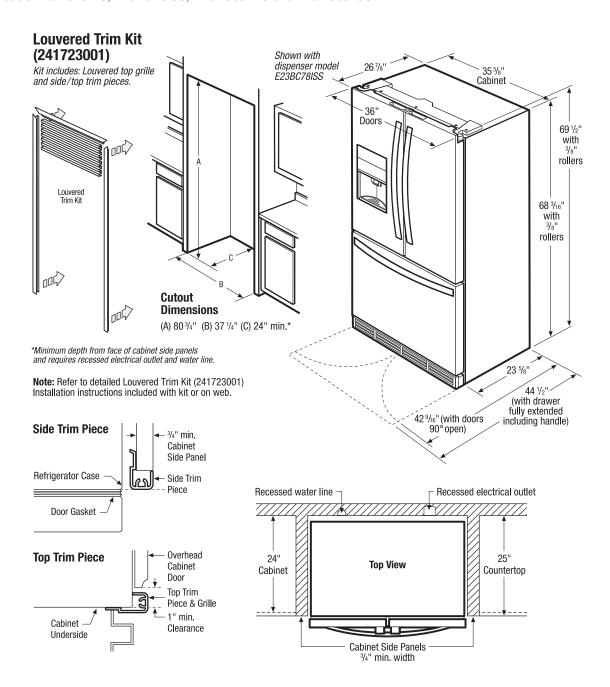
- Replacement Installations Louvered/Collar Trim Kits (PN # TRIMKITSS1 & PN # TRIMKITSS2) are designed as built-in replacement option for All-Freezer model E32AF75FPS and All-Refrigerator model E32AR75FPS when installed with All-Freezer models El32AF65JS, E32AF75JPS and All-Refrigerator models El32AR65JS, E32AR75JPS requiring 79" opening height and use of louvered grille; or as built-in replacement option for any other built-in model(s) having pre-existing 75" or 79" opening height.
- To use Single Louvered/Collar Trim Kit (PN # TRIMKITSS1), an enclosure is required around All Freezer or All Refrigerator having an opening of 75" or 79" H x 33" W with minimum cabinet side panels of 25-1/4" D x 3/4" W.
- To use Double Louvered/Collar Trim Kit (PN# TRIMKITSS2), an enclosure is required around All Freezer and All Refrigerator having an opening of 75 or 79" H x 66" W with minimum cabinet side panels of 25-1/4" D x 3/4" W (Double Trim Kit includes hardware to secure side-by-side units together.)
- Trim Kit attaches directly to cutout opening through louvered grille or optional top collar trim piece to stabilize unit(s).
- Minimum 25-1/4" depth requires recessed electrical outlet(s) and water line.
- · Cabinet or soffit above unit must extend out to same depth as side panels.
- Clear, adequate floor space required for Trim Kit assembly.

units together. Refer to detailed kit installation instructions packed with kit or on web.

- For detailed Trim Kit installation, refer to instructions packed with kit or on web.
- For detailed All Freezer and/or All Refrigerator installation, refer to model-specific product page and installation guide on web.



For new-build installation when installed with Counter-Depth French Door Refrigerator models E23BC78IPS, E23BC78ISS, E23BC68FPS and E23BC68FSS



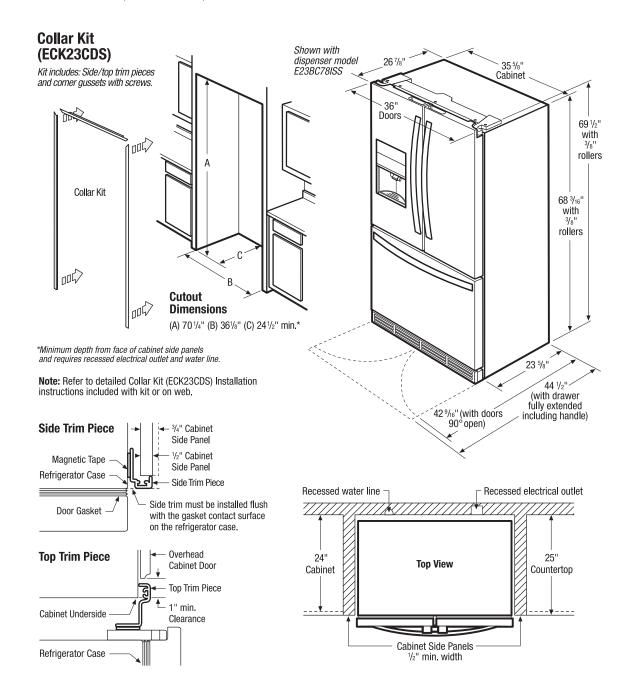
Installation Specifications

- New-Build Installation Louvered Trim Kit (PN# 241723001) is designed for built-in installation with Counter-Depth French Door Refrigerator models E23BC78IPS, E23BC78ISS, E23BC68JPS and E23BC68JSS.
- To use Louvered Trim Kit (PN# 241723001), an enclosure is required around Counter-Depth French Door Refrigerator having an opening of 80-3/4" H x 37-1/4" W with minimum cabinet side panels of 24" D x 3/4" W.
- Minimum 24" depth requires recessed electrical outlet and water line.
- Cabinet or soffit above unit must extend out to same depth as side panels.
- Minimum 7' x 7' clear floor space required for Trim Kit assembly.
- For detailed Trim Kit installation, refer to instructions packed with kit or on web.
- For detailed Counter-Depth French Door Refrigerator installation, refer to model-specific product page and installation guide on web.





For new-build installation when installed with Counter-Depth French Door Refrigerator models E23BC78IPS, E23BC78ISS, E23BC68FPS and E23BC68FSS

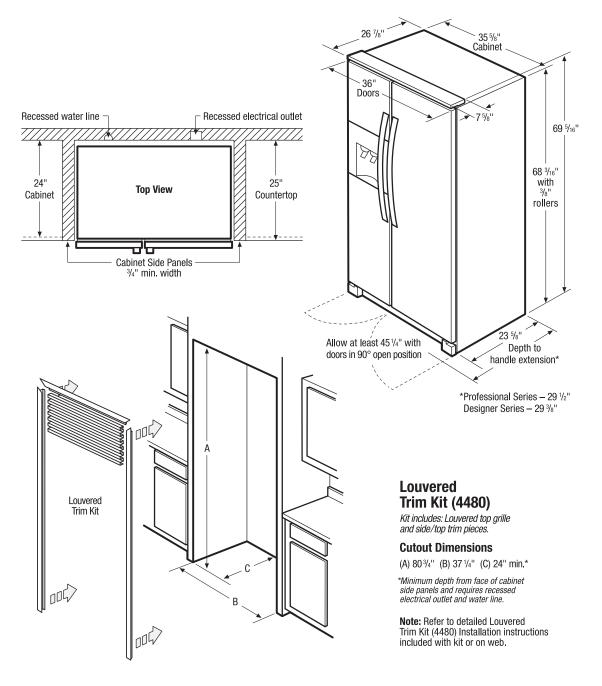


Installation Specifications

- New-Build Installation Collar Kit (PN # ECK23CDS) is designed for built-in installation with Counter-Depth French Door Refrigerator models E23BC78IPS, E23BC78ISS, E23BC68JPS and E23BC68JSS.
- To use Collar Kit (PN# ECK23CDS), an enclosure is required around Counter-Depth French Door Refrigerator having an opening of 70-1/4" H x 36-1/8" W with minimum cabinet side panels of 24-1/2" D x 1/2" W.
- Minimum 24-1/2" depth requires recessed electrical outlet and water line.
- Add maximum of 1/4" to 70-1/4" opening height when installed with frameless-style overhead cabinets, for door opening clearance.
- Cabinet or soffit above unit must extend out to same depth as side panels.
- To provide additional clearance for overhead cabinet doors when in open position, allow 1" from underside of cabinet to bottom of cabinet door.
- A minimum width of 36-1/8" is required for refrigerator installation with an additional 1/2" or 3/4" added for each side panel.
- If 1/2" side panels are used, then side trim piece and panel will be even.
 If 3/4" side panels are used, then 1/4" of side panel will extend beyond collar trim and must be finished.
- \bullet For detailed Collar Kit installation, refer to instructions packed with kit or on web.
- For detailed Counter-Depth French Door Refrigerator installation, refer to model-specific product page and installation guide on web.



For new-build installation when installed with Counter-Depth Side-by-Side Refrigerator models E23CS78HPS and E23CS78HSS



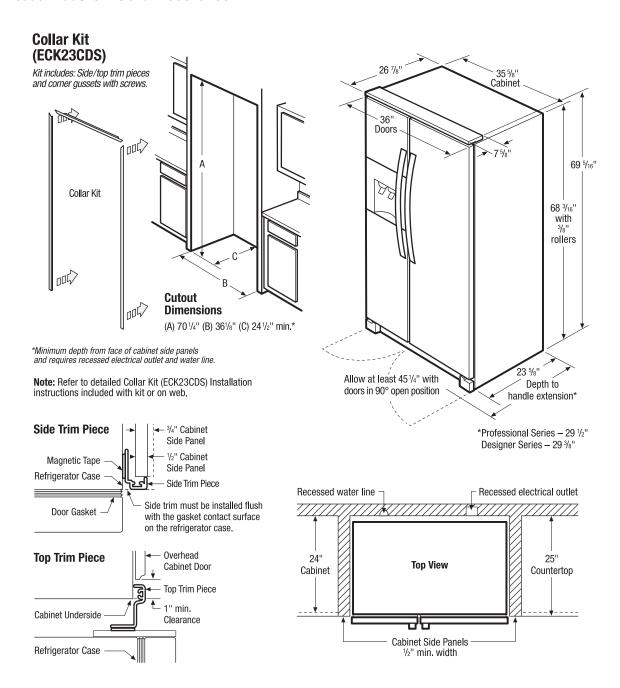
Installation Specifications

- New-Build Installation Louvered Trim Kit (PN# 4480) is designed for built-in installation with Counter-Depth Side-by-Side Refrigerator models E23CS78HPS and E23CS78HSS.
- \bullet To use Louvered Trim Kit (PN# 4480), an enclosure is required around Counter-Depth Side-by-Side Refrigerator having an opening of 80-3/4" H x 37-1/4" W with minimum cabinet side panels of 24" D x 3/4" W.
- Minimum 24" depth requires recessed electrical outlet and water line
- Cabinet or soffit above unit must extend out to same depth as side panels.
- Minimum 7' x 7' clear floor space required for Trim Kit assembly.
- For detailed Trim Kit installation, refer to instructions packed with kit or on web.
- For detailed Counter-Depth Side-by-Side Refrigerator installation, refer to model-specific product page and installation guide on web.
- Louvered Trim Kit (PN# 4480) can also be used with Counter-Depth Side-by-Side Refrigerator models E23CS75DSS, E23CS78EPS, E23CS78ESS, E23CS78GPS and E23CS78GSS.





For new-build installation when installed with Counter-Depth Side-by-Side Refrigerator models E23CS78HPS and E23CS78HSS



Installation Specifications

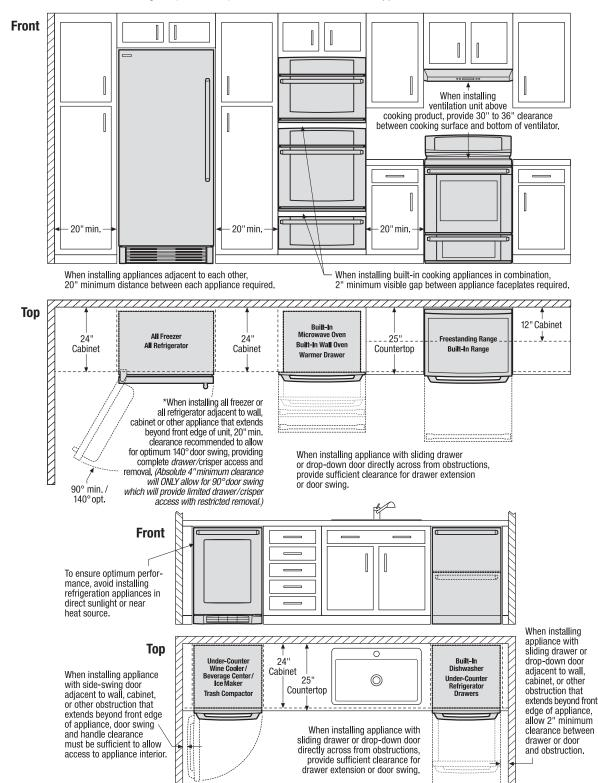
- New-Build Installation Collar Kit (PN # ECK23CDS) is designed for built-in installation with Counter-Depth Side-by-Side Refrigerator models E23CS78HPS and E23CS78HSS.
- To use Collar Kit (PN # ECK23CDS), an enclosure is required around Counter-Depth Side-by-Side Refrigerator having an opening of 70-1/4" H x 36-1/8" W with minimum cabinet side panels of 24-1/2" D x 1/2" W.
- Minimum 24-1/2" depth requires recessed electrical outlet and water line.
- Add maximum of 1/4" to 70-1/4" opening height when installed with frameless-style overhead cabinets, for door opening clearance.
- Cabinet or soffit above unit must extend out to same depth as side panels.
- To provide additional clearance for overhead cabinet doors when in open position, allow 1" from underside of cabinet to bottom of cabinet door.
- A minimum width of 36-1/8" is required for refrigerator installation with an additional 1/2" or 3/4" added for each side panel.

- If 1/2" side panels are used, then side trim piece and panel will be even.
 If 3/4" side panels are used, then 1/4" of side panel will extend beyond collar trim and must be finished.
- For detailed Collar Kit installation, refer to instructions packed with kit or on web.
- For detailed Counter-Depth Side-by-Side Refrigerator installation, refer to model-specific product page and installation guide on web.
- Collar Kit (PN # ECK23CDS) can also be used with Counter-Depth Side-by-Side Refrigerator models E23CS75DSS, E23CS78EPS, E23CS78ESS, E23CS78GPS and E23CS78GSS.



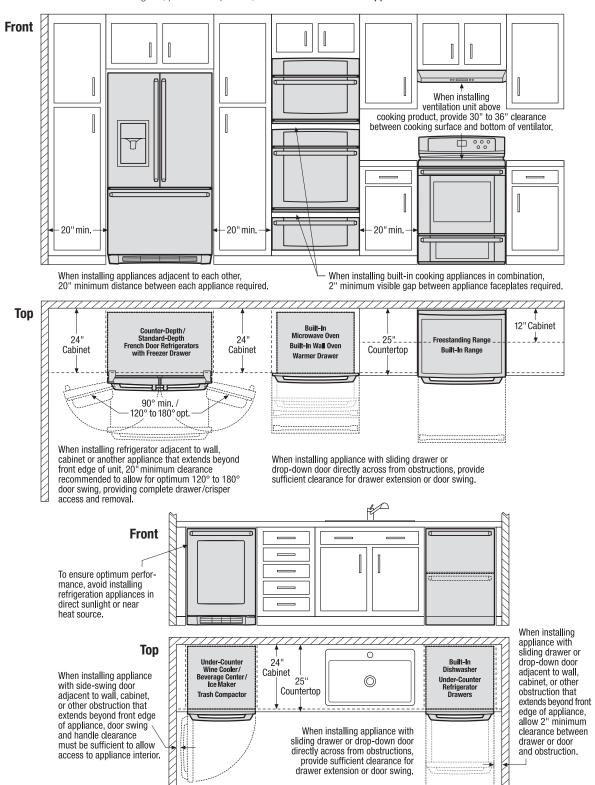
For Installation with All Freezer or All Refrigerator

Use these dimensions and clearance instructions for planning purposes only. For detailed installation instructions, refer to installation guide, packed with product, or on the web at electroluxappliances.com or electroluxicon.com.



For Installation with Counter-Depth or Standard-Depth French Door Refrigerator

Use these dimensions and clearance instructions for planning purposes only. For detailed installation instructions, refer to installation guide, packed with product, or on the web at electroluxappliances.com or electroluxicon.com.





For Installation with Counter-Depth or Standard-Depth Side-by-Side Refrigerator

Use these dimensions and clearance instructions for planning purposes only. For detailed installation instructions, refer to installation guide, packed with product, or on the web at electroluxappliances.com or electroluxicon.com.

