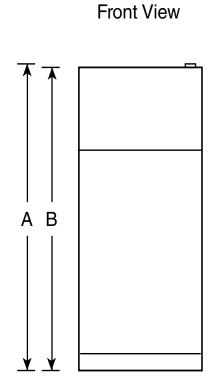
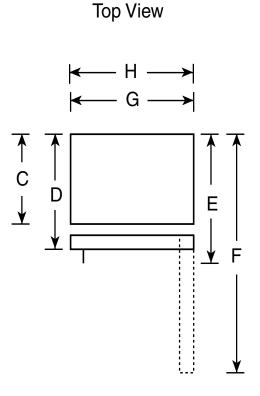
### GTE16GTH

## GE® ENERGY STAR® 15.5 Cu. Ft. Top-Freezer Refrigerator

#### Dimensions and Installation Information (in inches)

Overall Dimensions	Height to top of hinge (in.) <b>A</b>	64-3/4
	Height to top of case (in.) <b>B</b>	64-1/4
	Case depth without door (in.) <b>C</b>	25-3/4
	Case depth less door handle (in.) <b>D</b>	29-1/2
	Case depth with door handle (in.) <b>E</b>	31-5/8
	Depth with fresh food door open 90° (in.) <b>F</b>	55-7/8
	Width (in.) <b>G</b>	28
	Width with door open 90° with door handle (in.) <b>H</b>	30-5/8
Air Clearances	Each side (in.)	3/4
	Top (in.)	1
	Back (in.)	2





For answers to your Monogram,® Cafe™ Series, Profile™ Series or GE® appliance questions, visit our website at geappliances.com or call GE Answer Center® service, 800.626.2000.









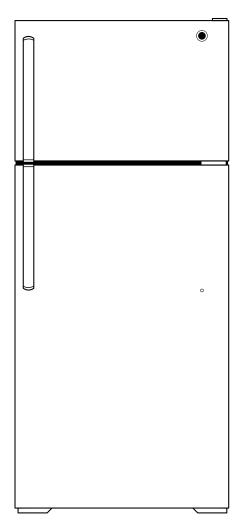
# GTE16GTH GE® ENERGY STAR® 15.5 Cu. Ft. Top-Freezer Refrigerator

#### **Features and Benefits**

- Upfront temperature controls Easy-to-use controls regulate both fresh food and freezer sections
- Adjustable spillproof glass shelves Hold up to 12 oz. of spilled liquids for easy cleanup and adjust to provide additional food-storage options
- Equipped for optional icemaker Easily accommodates the installation of an icemaker
- Adjustable-humidity drawers Controls helps food stay fresh
- Snack drawer Conveniently stores favorite foods and allows for quick, easy access
- Gallon door storage Larger items are easily accommodated in the door
- Wire freezer shelf Provides additional storage for frozen foods
- Model GTE16GTHWW White
- Model GTE16GTHBB Black









As an ENERGY STAR® partner, GE has determined that this product meets the ENERGY STAR guidelines for energy efficiency.