

# Dayton® DXR Series Sink Models DXR2522, DXR3322 and DXR250R

#### **GENERAL**

Sink is formed of #18 gauge, type 301 series, nickel-bearing stainless steel. Top mount.

#### **DESIGN FEATURES**

Bowl Depth: 8-1/8" (206mm) (DXR250R), 8-3/16" (208mm) (DXR2522, DXR3322)

Coved Corners: 3" (76mm) vertical and 2-1/4" (57mm) horizontal radius.

Faucet Deck: Raised 5/64" (2mm) (DXR2522, DXR3322). Finish: Exposed surfaces are polished to a satin finish.

Underside: Fully undercoated.

#### **OTHER**

Drain Opening: 3-1/2" (89mm).

Note: Unless otherwise specified, sink is furnished with 4 faucet

holes as shown.

#### **OPTIONAL ACCESSORIES**

Bottom Grid: GBG1318SS (DXR250R) (large bowl), GBG1415SS (DXR3322, DXR250) (small bowl), GBG2115SS (DXR2522) Cutting Board: CBR1316 (DXR250R) (large bowl), CB1516

(DXR2522, DXR250R) (small bowl)

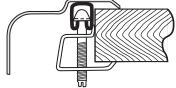
Drain: LK35, D1125

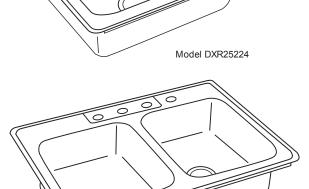
Sink complies with ASME A112.19.3-2008 / CSA B45.4-08.

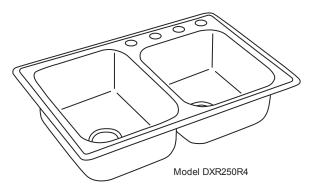


These sinks are listed by the International Association of Plumbing and Mechanical Officials as meeting the requirements of the Uniform Plumbing Code and the National Plumbing Code of Canada.

## U-Channel Type Mounting System







Model DXR33224

### SINK DIMENSIONS (INCHES)\*

SINKS ARE

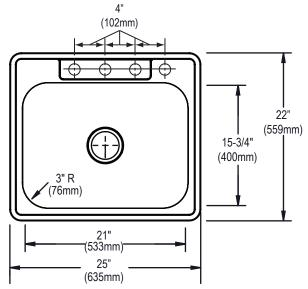
|              |         | (       | ,                 |         |         |         |                   |           |                               |         | 1                     |              |
|--------------|---------|---------|-------------------|---------|---------|---------|-------------------|-----------|-------------------------------|---------|-----------------------|--------------|
|              |         |         |                   |         |         |         |                   |           | Cutout in                     |         |                       |              |
|              |         |         | Inside Each Bow I |         |         |         |                   |           | Countertop (1½" (38mm) Radius |         |                       |              |
|              |         |         |                   |         |         |         |                   |           |                               |         | No. of 1½" (38mm)     |              |
|              | Overall |         | Left              |         |         |         |                   |           | Corners)                      |         | Dia. Faucet Holes 4"  | Minimum      |
| Model Number | L       | W       |                   | L       |         | W       |                   | D         |                               | W       | (102mm) Centers       | Cabinet Size |
| DXR2522      | 25      | 22      | 21                |         | 15¾     |         | 8 <sup>3/16</sup> |           | 24%                           | 21%     | 1, 2, MR2, 3, 4, or 5 | 30           |
|              | (635mm) | (559mm) | (533mm)           |         | (400mm) |         | (208mm)           |           | (619mm)                       | (543mm) |                       | (762mm)      |
| DXR3322      | 33      | 22      | 14                |         | 15¾     |         | 8 <sup>3/16</sup> |           | 32%                           | 21%     | 1, 2, MR2, 3, 4, or 5 | 36           |
|              | (838mm) | (559mm) | (356mm)           |         | (400mm) |         | (208mm)           |           | (822mm)                       | (543mm) |                       | (914mm)      |
|              |         |         |                   |         |         |         |                   | Cutout in |                               |         |                       |              |
|              |         |         |                   |         |         |         |                   |           | Countertop (1½"               |         |                       |              |
|              |         |         | Inside Each Bow I |         |         |         |                   |           | (38mm) Radius                 |         | No. of 1½" (38mm)     |              |
|              | Overall |         | Left              |         |         | Right   |                   |           | Corners)                      |         | Dia. Faucet Holes 4"  | Minimum      |
| Model Number | L       | W       | L                 | W       | D       | L       | W                 | D         | L                             | W       | (102mm) Centers       | Cabinet Size |
| DXR250R      | 33      | 22      | 13½               | 18      | 81/8    | 14      | 15¾               | 81/8      | 32%                           | 21%     | 1 2 52 2 05 4         | 36           |
|              | (838mm) | (559mm) | (343mm)           | (457mm) | (206mm) | (356mm) | (400mm)           | (206mm)   | (822mm)                       | (543mm) | 1, 2, S2, 3, or 4     | (914mm)      |


<sup>\*</sup>Length is left to right. Width is front to back.

In keeping with our policy of continuing product improvement, Elkay reserves the right to change product specifications without notice.

This specification describes an Elkay product with design, quality and functional benefits to the user. When making a comparison of other producers' offerings, be certain these features are not overlooked.

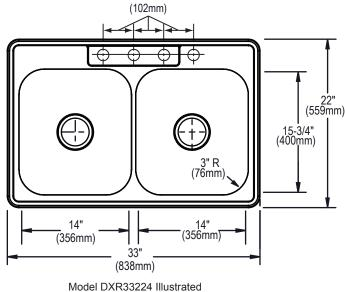
# DAYTON SPECIFICATIONS





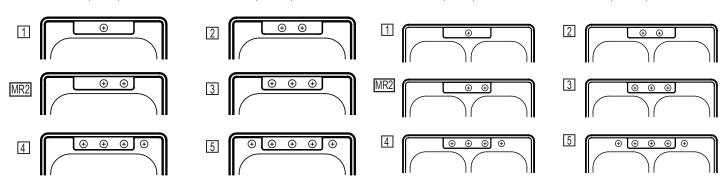
### Hole Drilling Configurations

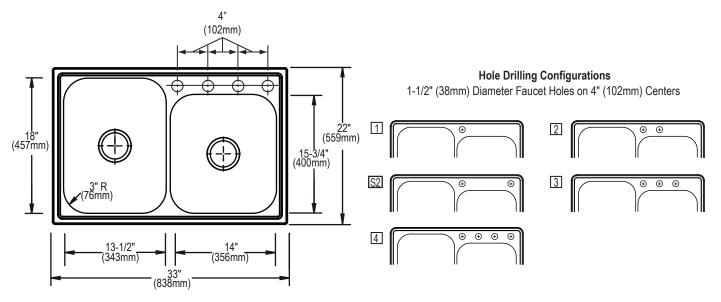
1-1/2" (38mm) Diameter Faucet Holes on 4" (102mm) Centers



**Hole Drilling Configurations** 

1-1/2" (38mm) Diameter Faucet Holes on 4" (102mm) Centers





Model DXR250R4 Illustrated