

Dishwashers DGCD2444S D/A



Signature Features



34-Minute Quick Clean Saves you time - cleans dishes in



Effortless™ Dry Move your dishes straight to your cabinets dry, eliminating the need to towel dry.



OrbitClean® Spray Arm Cleans stubborn baked-on foods in one cycle with four times better water



DishSense™ Technology Automatically adjusts the cycle time based on how much cleaning your dishes need.

24" Built-In

Product Dimensions

Height (Adjustable) 33-1/2"-35" Width 24" Depth (Including Door) 25"

More Easy-To-Use Features

Stemware Holders & 2 Cup Shelves Keep cups and glasses organized and in place.

Smudge-Proof™ Stainless Steel Resists fingerprints and cleans easily.

Run your dishwasher while you're in the same room. It runs at 54 dBA.

Stay-Put Door

The door stays put at whatever angle you open it for easy loading and unloading.

Fits up to 14 Place Settings Cleans 14 place settings in one cycle.

Greystone, Polymer Tub

Supports the drying process, keeping dishes dry the first time.

Delay Start

Set your dishwasher to run on your schedule. It can be set to run 2, 4 or 6 hours in advance.

Built with American Pride

Designed, enginereed and assembled in the U.S.A.

Multiple-Cycle Option

Features easy-to-use cleaning cycle options including Rinse Only, Heavy Clean and Upper Rack.

ENERGY STAR® NSF® International Certification





Available in:

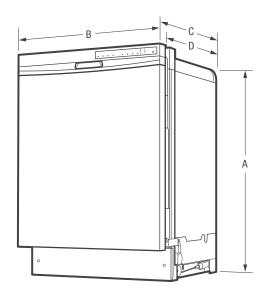




¹Compared to a traditional spray arm.

FRIGIDAIRE GALLERY.

Features	
Control Design	Super Slimline
Digital Display	Super Similine
Door Latch/Stay-Put Door Hinge Design	Yes/Yes
Low Rinse-Aid Indicator Light	Yes
Interior Color/Interior Design	Greystone / Tall Tub
Wash System	Direct Feed
Wash Arm	OrbitClean®
Wash Levels/Wash Speeds	5/5
DishSense™ Technology	Yes
AquaSurge™ Technology	
Sound Package	Ultra Quiet IV
Filter/Filter Trap	S. Steel/Removable
Soft Food Disposer	Yes
dB Level	54
Drying System	Effortless™ Dry
Cycles	
	5
Number of Cycles	5
Heavy Clean	Yes
Normal	Yes
Light Ouisk Wash	Voc
Quick Wash	Yes
Favorite China Crystal	
China Crystal	Yes
Rinse Only	Yes
Energy Saver Plus	Vee
Upper Rack Wash Only	Yes
Cycle Indicator Light/Control Lock	Yes/Yes
Cycle Complete Floor Beam Indicator	
Options	
Heat/No Heat Dry	Yes/Yes
Hi-Temp Wash	Yes
NSF® Certified Sanitize Rinse	Yes
Delay Start	2-4-6 Hour
Rack System	
Rack Design	Best
Rack Coating	Nylon TufRacks™
Upper Rack -	
Rack Handles	Yes
Stemware/Champagne Glass Holders	
Fold-Down Tines	
Cup Shelves/Stemware Grips	2/Yes
Versa-Tray™	
Adjustable Rack	
Lower Rack -	
SpaceWise* Silverware Basket	Ultra 1
Fold-Down Tines	
Small Items Cover	
Third-Level Rack (Single Tray)	
Certifications	Vos
Certifications ENERGY STAR*	Yes
Certifications ENERGY STAR* NSF* International Certification	Yes Yes
Certifications ENERGY STAR*	
Certifications ENERGY STAR* NSF* International Certification	
Certifications ENERGY STAR* NSF* International Certification Specifications	Yes
Certifications ENERGY STAR* NSF* International Certification Specifications Water Inlet Location	Yes Bottom Left
Certifications ENERGY STAR* NSF* International Certification Specifications Water Inlet Location Water Usage (Gallons)	Yes Bottom Left 4.9 - 8.5
Certifications ENERGY STAR* NSF* International Certification Specifications Water Inlet Location Water Usage (Gallons) Water Pressure (PSI)	Yes Bottom Left 4.9 - 8.5 20 - 120
Certifications ENERGY STAR* NSF* International Certification Specifications Water Inlet Location Water Usage (Gallons) Water Pressure (PSI) Integral Air Gap on Supply	Yes Bottom Left 4.9 - 8.5 20 - 120 Yes
Certifications ENERGY STAR* NSF* International Certification Specifications Water Inlet Location Water Usage (Gallons) Water Pressure (PSI) Integral Air Gap on Supply Leveling Legs	Yes Bottom Left 4.9 - 8.5 20 - 120 Yes 4
Certifications ENERGY STAR* NSF* International Certification Specifications Water Inlet Location Water Usage (Gallons) Water Pressure (PSI) Integral Air Gap on Supply Leveling Legs Power Supply Connection Location	Yes Bottom Left 4.9 - 8.5 20 - 120 Yes 4 Right Bottom Front
Certifications ENERGY STAR* NSF* International Certification Specifications Water Inlet Location Water Usage (Gallons) Water Pressure (PSI) Integral Air Gap on Supply Leveling Legs Power Supply Connection Location Voltage Rating	Yes Bottom Left 4.9 - 8.5 20 - 120 Yes 4 Right Bottom Front 120V/60 Hz





NOTE: For planning purposes only. Always consult local and national electric and plumbing codes. Refer to Product Installation Guide for detailed installation instructions on the web at frigidaire.com.

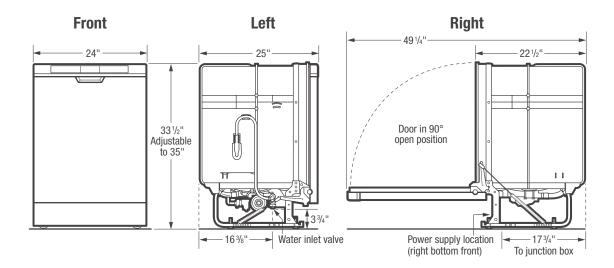
Product Dimensions	
A - Height (Adjustable)	33-1/2" - 35"
B-Width	24"
C-Depth (Including Door)	25"
D-Depth (To Tub Flange)	22-1/2"
Depth with Door Open 90°	49-1/4"

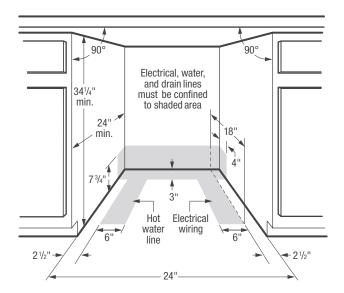
¹For use on adequately wired 120V, dedicated circuit having 2-wire service with a separate ground wire. Appliance must be grounded for safe operation.

Cutout Dimensions	
Height (Min.)	34-1/4"
Height (Max.)	35"
Width (Min.)	24"
Depth (Min.)	24"

Accessories information available on the web at **frigidaire.com**







Dishwasher Specifications

- Product Shipping Weight (approx.) 83 Lbs.
- Voltage Rating 120V/60 Hz/15 Amps (maximum 20 Amps if connected with disposer)
- · Connected Load (kW Rating) @ 120 Volts = 1.20 kW (For use on adequately wired 120V, dedicated circuit having 2-wire service with a separate ground wire. Appliance must be grounded for safe operation.)
- Amps @ 120V = 10 Amps
- Always consult local and national electric & plumbing codes.
 Meets requirements of ASSE 1006 integral air gap on supply.
- Water Pressure Hot water line to dishwasher must provide between 20 and 120 pounds per square inch (psi) with at least 120°F hot water temperature.
- · Make sure location has correct drain, water and electrical outlets to make connections - MUST be confined to shaded areas.
- Electrical and water supplies should enter cabinet opening on floor, or through back or side walls, as shown in shaded areas.
- Keep back free of drain, water & electrical supply.
- · Connections preferably located toward left side of dishwasher. Do not cross drain, water or electrical lines in front of motor, blower or frame.

- If connecting drain hose to sink trap, local code may require installation of Air Gap Kit (not included).
- · Leveling legs supplied to adjust height.
- · When installing adjacent to wall, cabinet or other obstruction that extends beyond front edge of unit, allow 2" minimum clearance between opened door and obstruction.
- Floor should be flat and free of obstructions with carpet removed to provide motor clearance.
- When installing at end of cabinet line, sides and back must be fully enclosed.
- Do not install unit under a cooktop, damage will occur.
- Recommended to seal cabinets, enclosing all sides of dishwasher, including underside of countertop, with oil-based paint or moistureproof polyurethane to prevent possible steam/moisture damage.
- Once installation is complete, Cabinet Seal Kit (PN# 154528701) available to seal between unit and cabinets.

Note: For planning purposes only. Refer to Product Installation Guide on the web at frigidaire.com for detailed instructions.

Optional Accessories

Cabinet Seal Kit (PN# 154528701).

