

Color Variants DF480763 Fully integrated Appliance height 32 3/16"(81.7 cm)

Included accessories

1 x baking tray spray head.

1 x GN container insert.

1 x glass holder rack.

Optional accessories

DA042030

Sterling silver cutlery cassette

DA043000

Holder for long-stemmed glasses

Installation Accessories

DA020010

Stainless steel trim kit for Euro tub

dishwashers DA021000

Folding hinge GZ010011

Extension for inlet and outlet (78" long)

DF480763 400 series dishwasher

Fully integrated

Appliance height 32 3/16"(81.7 cm)

Optimal drying with zeolite 8 programs with agua sensor and 5 options, such as Power and Intensive Flexible rack system with smooth running rails on all levels and a softclosing system of the upper and lower racks.

TFT display for intuitive handling of all functions

Remaining time projection onto the kitchen floor

Perfectly illuminated interior Push-to-open function for perfect integration into handleless furniture fronts

Very quiet: 42 dB Aqua stop

Energy Star certified

Operation

TFT display indicating remaining or end time, refill for salt and rinsing agent, inflow of water.

Touch key operation.

Information key with use indications. Sanitized indicator in the control panel. Time delay up to 24 hours Visual and acoustic end of program

Remaining time projection.

Technical Features

Perfectly illuminated interior.

Glass protection.

Aqua sensor.

Automatic detergent function.

Yes

Flow-Through Water Heater™

Triple filter system.

Soft lock.

Aqua stop

Home network integration for digital services (Home Connect) wireless via

The use of the Home Connect functionality depends on the Home Connect services, which are not available in every country. For further information please check: homeconnect.com.

Programs

8 programs:

Auto 150 °F - 160 °F.

Auto 127 °F - 140 °F. Auto 113 °F - 122 °F.

Standard Eco 113 °F - 136 °F.

Wash and Dry 122°F (1 h.).

Quick Wash 113 °F (30 min.).

Glass Care 122 °F.

Pre-rinse.

5 options: Intensive.

Power.

Half Load.

Hygiene.

Extra Dry with Zeolite.

Features

Flexible rack system with smooth running rails on all levels and softclosing system of the upper and lower

3rd rack for cutlery.

Upper rack Over extension.

Rackmatic with 3 levels, adjustable in

height up to 2".

6 folding tines

4 folding racks.

2 glass support bars.

Lower rack:

Product Features

Watts (W)

1440

Current (A)

Volts (V)

120

Frequency (Hz)

Power Cord Length

60

Minimum Water Pressure (lb/sin)

47 1/4'

Length inlet hose (in)

Length outlet hose (in)

Overall appliance dimensions (HxWxD) (in)

32 3/16" x 23 9/16" x 21 5/8"

Required cutout size (HxWxD) (in)

x 32 3/16" x 23 9/16'

Adjustable feet

Consumption and connection features

Number of wash cycles

Number of options

Third Rack

Tub material Stainless stee

Concealed heating element

Leak protection system

24/7 Aqua Stop Plus

Five-level wash

Water softener

Yes

ChildLock

Total annual energy consumption (kWh) 269

Energy Efficiency Class

Tier 3

Energy Star® qualified

Total annual energy consumption (kWh) Total annual water consumption (g)

Number of place settings

2019-10-23

Page 1

Cutlery basket. Holder for long-stemmed glasses. Maximum dish sizes (upper/lower rack) 8"/10", 7"/11" or 6"/12" respectively.

13 place setting capacity. Maximum glass loading capacity 23 wine glasses.

Consumption data

Total annual energy consumption 269 kwh.

From 3.5 gallons water. Noise level 42 dB (re 1 pW).

Planning notes

Height-adjustable feet. Rear toe kick protrusion 3 15/16" (see drawing).

To display the remaining time projection, a minimum plinth protrusion is required (1 9/16" + thickness of the furniture front).

The maximum plinth height must be reduced by 1 1/16" to provide an optimal display of the remaining time projection.

Rear feet adjustable at front. Door weight up to 18 lbs. for DF250. Door panel dimension dependent on plinth height of kitchen furniture. Installation and usage also with furniture handle possible. The push-toopen function remains active.

Rating

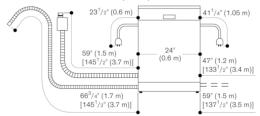
Total rating: 1.44 kW. Connecting cable 47 1/4" with plug. Water connection with 3/4" screw joint. Connection to hot or cold water possible



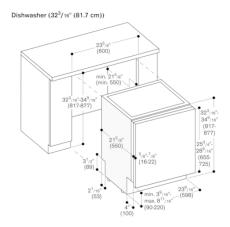
DF480763 400 series dishwasher Fully integrated Appliance height 32 3/16"(81.7 cm) 2019-10-23

2019-10-23 Page 2

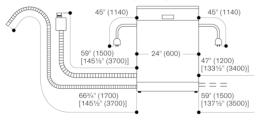
Connection dimensions for a 24" (60 cm) wide dishwasher



[] values with extension kit



Connection dimensions for a 24" (600 mm) wide dishwasher



[] values with extension kit

Measurements in inches (mm)

