# SUB\*ZERO

#### **DEU2450W**



#### **FEATURES**

Fully customizable exterior—accepts custom panels for an integrated look within cabinetry or stainless-steel accessory panels and handles to coordinate with other Sub-Zero, Wolf, and Cove appliances

Seamlessly integrating anywhere, undercounter wine storage adds comfort to your master suite, creates a corner for libations in the study—the options are endless

42-bottle capacity

Intuitive, touch control panel provides ergonomic, convenient access to settings

Store reds and whites in separate temperature zones that keep wines at proper serving temperatures, within one degree of setpoint

Full-extension wine racks provide easy access to standard-size bottles, half bottles, and magnums without agitating others

Dual evaporators maintain constant, moderate humidity so corks do not dry out

UV-resistant glass door shields wine from harmful light

Soft-on LED lighting fully illuminates the interior when the door is open and can be adjusted to four unique stand-by accent lighting settings

Inventory tile system aids collection organization

Use our convenient Owner's App to remotely control temperature zones, be notified of a door left ajar, or receive remote diagnostics

### **ACCESSORIES**

60" Stainless Steel Kickplate

Custom Panel Lock Kit

Dual Install Kit - Handle-to-Drawer

Dual Install Kit - Handle-to-Handle

Pro Handle

Tubular Handle

Wine Inventory Tiles

Wine Inventory Tiles - Writable

Stainless Steel Glass Door Panels

Undercounter Solid Overlay Door

Stainless Steel Dual Kickplates

Accessories are available through an authorized dealer. For local dealer information, visit <a href="mailto:subzero-wolf.com/locator">subzero-wolf.com/locator</a>.



#### **HANDLE ACCESSORIES**

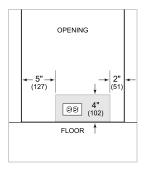
TUBULAR



### **PRODUCT SPECIFICATIONS**

| Model                 | DEU2450W                   |
|-----------------------|----------------------------|
| Dimensions            | 24"W x 34 1/2"H x 23 1/8"D |
| Weight                | 176 lbs                    |
| Electrical Supply     | 115 VAC, 60 Hz             |
| Electrical Service    | 15 amp dedicated circuit   |
| Wine Storage Capacity | 42 Bottles                 |

### **ELECTRICAL**




**NOTE:** The electrical outlet must be positioned with the grounding prong to the right of the thinner blades

PANEL SPECIFICATIONS For complete panels specifications including width/height, weight requirements and thickness requirements visit <a href="mailto:subzero-wolf.com/reveal">subzero-wolf.com/reveal</a>.

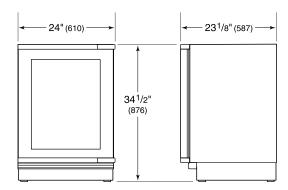
NOTE: Dimensions in parenthesis are in millimeters unless otherwise specified

### **INTERIOR VIEW**

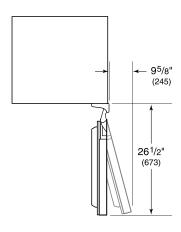


This illustration is intended for interior reference only and may not represent the exterior of the model being specified.

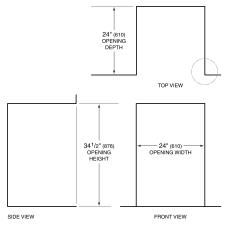
## **DIMENSIONS**



HEIGHT DIMENSIONS ± 1/2" (13)



## **STANDARD INSTALLATION**



NOTE:  $3^{1}/2^{\circ}$  (89) finished returns will be visible and should be finished to match cabinetry.

