# **DAYTON** SPECIFICATIONS

# Dayton<sup>®</sup> Double Bowl Sink Models DEMR23322, DEMR23322R

## GENERAL

Sink is formed of #22 gauge, type 300 series nickel-bearing stainless steel.Top mount.

#### **DESIGN FEATURES**

Bowl Depth: 6-1/2" (165mm)(large bowl) 5-1/8" (130mm) (small bowl). Coved Corners: 3" (76mm) vertical (small bowl) and 2-3/4" (70mm) (large bowl) horizontal radius.

Finish: Exposed surfaces have a Polished Satin Finish. Underside: Fully undercoated.

#### OTHER

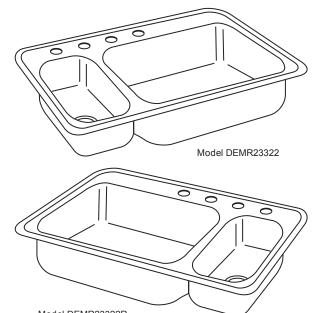
Drain Opening: 3-1/2" (89mm).

## **OPTIONAL ACCESSORIES**

Bottom Grid: GBG2115SS Cutting Board: CB1516 (large bowl), CBS715 (small bowl), CB816 (small bowll) Drain: D1125

Sink complies with ASME A112.19.3/ CSA B45.4

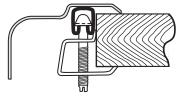
Sinks are listed by IAPMO<sup>®</sup> as meeting the applicable requirements of the Uniform Plumbing Code<sup>®</sup>, International Plumbing Code<sup>®</sup>, and National Plumbing Code of Canada.



Model DEMR23322R



**U-Channel Type Mounting System** 



## SEE NEXT PAGE FOR PRODUCT DIMENSIONS.

overlooked.

In keeping with our policy of continuing product improvement, Elkay reserves the right to change product specifications without notice. Please visti elkayusa.com for most current version of Elkay product specification sheets.

Elkay elkayusa.com 2222 Camden Court Oak Brook, IL 60523

This specification describes an Elkay product with design, quality and functiona lbenefits to the

user. When making a comparison of other producers' offerings, be certain these features are not

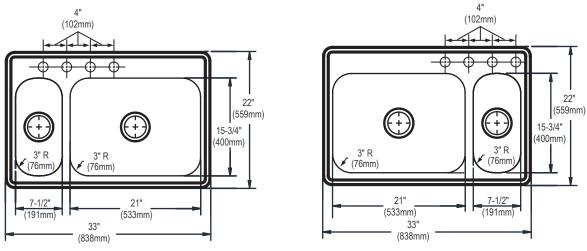
## Dayton<sup>®</sup> Double Bowl Sink Models DEMR23322, DEMR23322R



## SINK DIMENSIONS (INCHES)\*

			Inside Each Bow I						Cutout in Countertop (1½" (38mm) Radius		No. of 1½" (38mm) Dia.	
	Overall			Left			Right		Corn	ners)	Faucet Holes 4"	Minimum
Model Number	L	W	L	W	D	L	W	D	L	W	(102mm) Centers	Cabinet Size
DEMR23322	33	22	71⁄2	15¾	51/8	21	15¾	61⁄2	323⁄8	21%	3, 4, or 5	36
	(838mm)	(559mm)	(191mm)	(400mm)	(130mm)	(533mm)	(400mm)	(165mm)	(822mm)	(543mm)		(914mm)
DEMR23322R	33	22	21	15¾	61⁄2	71⁄2	15¾	51/8	32¾	21%	3, 4, or 5	36
	(838mm)	(559mm)	(533mm)	(400mm)	(165mm)	(191mm)	(400mm)	(130mm)	(822mm)	(543mm)	3, 4, 01 5	(914mm)

\*Length is left to right. Width is front to back.



Model DEMR233224 Illustrated

Model DEMR23322R4 Illustrated

## Hole Drilling Configurations

1-1/2" (38mm) Diameter Faucet Holes on 4" (102mm) Centers

