

# **SPECIFICATIONS**

Flow Rate

# PARMA™ SINGLE HANDLE POT FILLER

#### Model

D205058 (Replaces D205358 series)

### Description

- Two ceramic disc valves
- · 2-piece articulated spout folds out of way when not in use
- Spout reach extends up to 22"
- Designed for cold water hook up
- Single hole wall mount

### **Standards**



- NSF 61-9
- Energy Policy Act of 1992

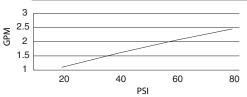



- ASME A112.18.1M/A112.18.1
- NSF/ANSI 372
- CSA B125.1



· ADA Accessibility Guidelines for Buildings and Facilities -

- 4.27.4 Controls and Mechanisms



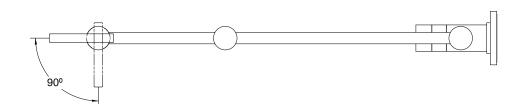


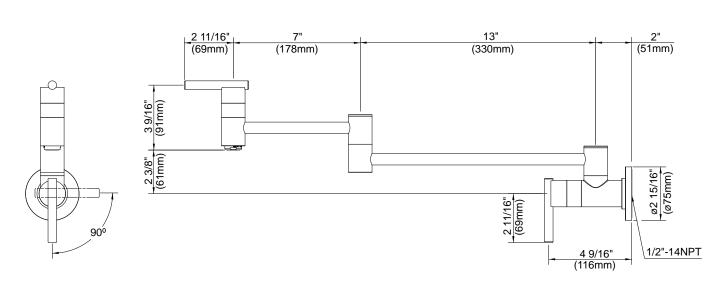
## **Finishes Available**

- Chrome
- Other: Refer to Price List for additional finish

# Warranty

Danze products are covered by a manufacturer's limited "lifetime" warranty for manufacturing defects.





Submittal Information:	
Job Name:	Location:
Contractor:	Contact #: