DATA SHEET

Gas Rangetop, 30", Professional

Model no: **CPV3-304**

(refer page 3 for metric measurements)

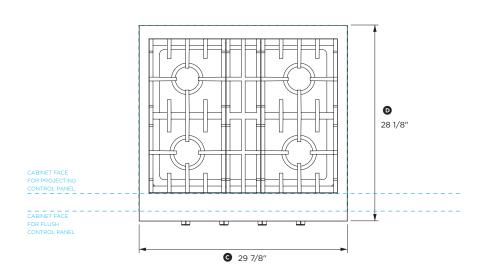
| Product Dimensions | in |
|--|----------|
| Height below countertop datum to bottom of chassis | 8" |
| Overall height of product (bottom of chassis to top of grates) | 9 15/16" |
| © Overall width of cooktop | 29 7/8" |
| Overall depth of cooktop (excludes dials) | 28 1/8" |
| Height from countertop datum to top of grates | 2" |
| F Height from countertop datum to cook surface | 3/8" |
| Height of chassis | 8 3/8" |
| Depth from rear of chassis to cabinetry datum - projecting | 24 3/16" |
| ① Depth from rear of chassis to cabinetry datum - flush | 26 5/8" |
| Depth of control panel | 2 1/2" |
| © Distance from left edge of chassis to centreline of gas inlet | 2 3/4" |
| © Distance from left edge of chassis to centreline of power cord | 10 1/2" |
| O Distance from rear edge of chassis to centreline of gas/power | 1 3/4" |
| Height of gas regulator assembly | 4 3/8" |
| Height from cook surface to top of control panel | 2" |

| Cutout Dimensions | in |
|--|---------------|
| Overall height of cutout | 8" |
| Overall width of cutout | 30" |
| Overall depth of cutout for projecting control panel | max 24 3/16" |
| Overall depth of cutout for flush control panel | max 26 11/16" |

INDICATES CABINETRY ------INDICATES CABINETRY / PRODUCT DATUM ------INDICATES COOK SURFACE REFERENCE ------

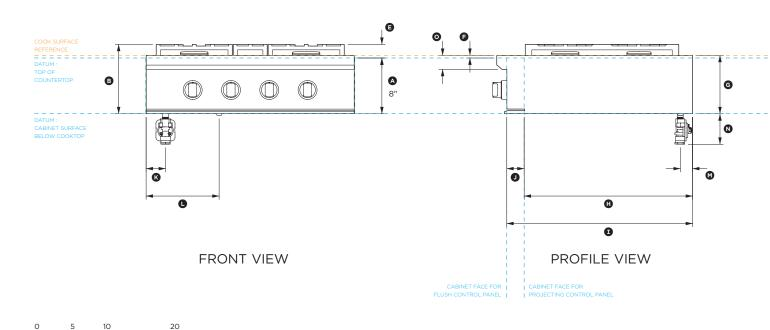
DATE: DATE: 14.6.2021

IMPORTANT NOTE: Throughout this guide, dimensions may vary by ±2mm (1/16"). Please read the installation manual for detailed information on installing the product. For full installation instructions & specifications visit fisherpaykel.com



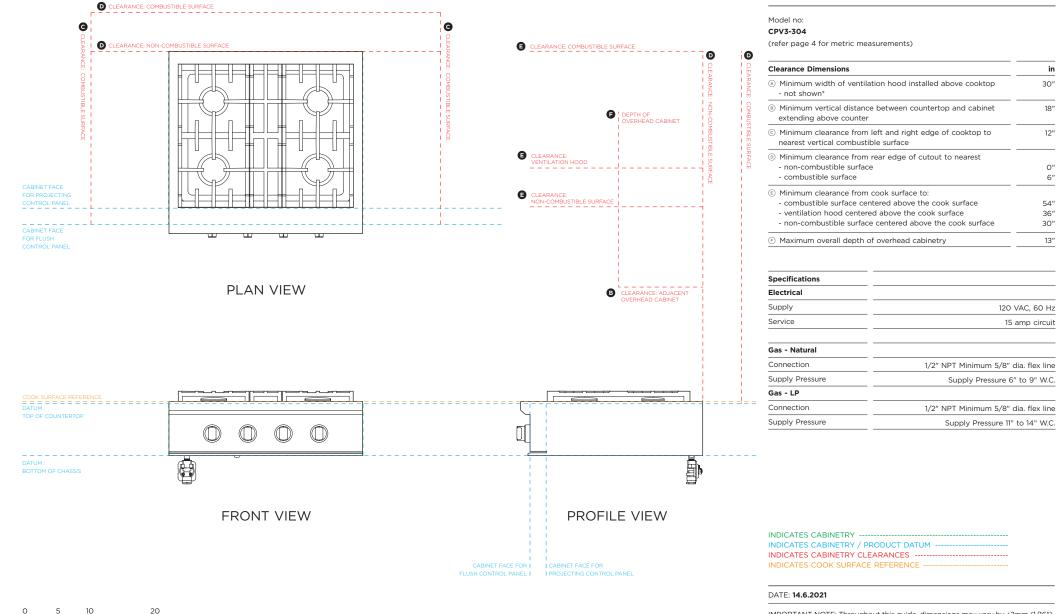
PLAN VIEW

inches



DATA SHEET

Gas Rangetop, 30", Professional



inches

IMPORTANT NOTE: Throughout this guide, dimensions may vary by ±2mm (1/16"). Please read the installation manual for detailed information on installing the product. For full installation instructions & specifications visit fisherpaykel.com

DATA SHEET

Gas Rangetop, 30", Professional

Model no: CPV3-304

(refer page 1 for imperial measurements)

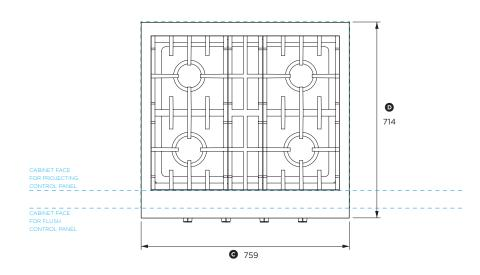
| Product Dimensions | mm |
|---|-----|
| A Height below countertop datum to bottom of chassis | 203 |
| Overall height of product (bottom of chassis to top of grates) | 253 |
| © Overall width of cooktop | 759 |
| Overall depth of cooktop (excludes dials) | 714 |
| E Height from countertop datum to top of grates | 50 |
| F Height from countertop datum to cook surface | 10 |
| Height of chassis | 213 |
| O Bepth from rear of chassis to cabinetry datum - projecting | 614 |
| Depth from rear of chassis to cabinetry datum - flush | 677 |
| Depth of control panel | 63 |
| O Distance from left edge of chassis to centreline of gas inlet | 71 |
| Distance from left edge of chassis to centreline of power cord | 267 |
| O Distance from rear edge of chassis to centreline of gas/power | 44 |
| W Height of gas regulator assembly | 111 |
| Height from cook surface to top of control panel | 51 |
| | |

| Cutout Dimensions | mm |
|--|---------|
| Overall height of cutout | 203 |
| Overall width of cutout | 762 |
| Overall depth of cutout for projecting control panel | max 614 |
| Overall depth of cutout for flush control panel | max 677 |

INDICATES CABINETRY ------INDICATES CABINETRY / PRODUCT DATUM -------INDICATES COOK SURFACE REFERENCE ------

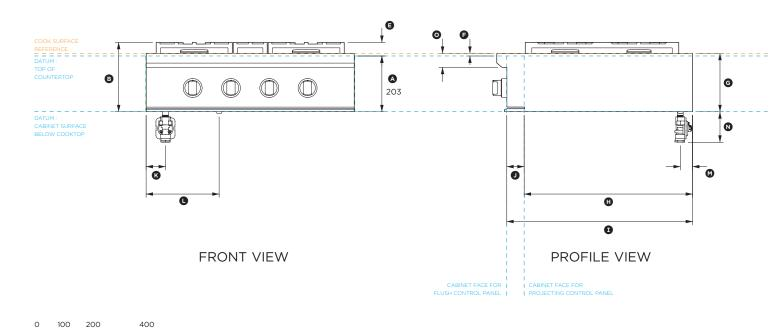
DATE: 14.6.2021

IMPORTANT NOTE: Throughout this guide, dimensions may vary by ±2mm (1/16"). Please read the installation manual for detailed information on installing the product. For full installation instructions & specifications visit fisherpaykel.com



PLAN VIEW

millimetres

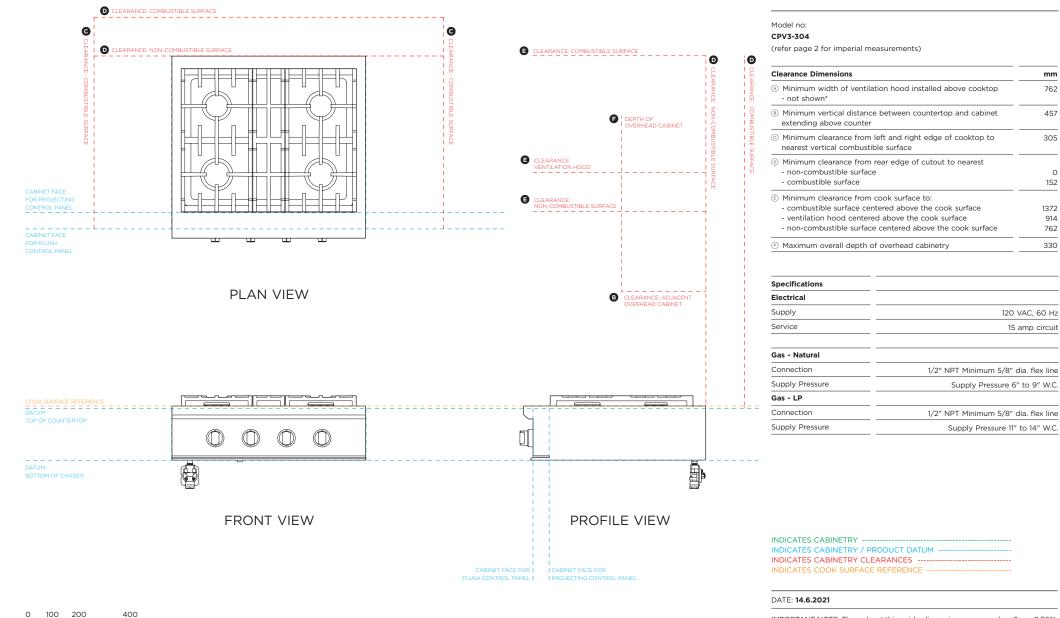


DATA SHEET

Gas Rangetop, 30", Professional

0

152



millimetres

IMPORTANT NOTE: Throughout this guide, dimensions may vary by ±2mm (1/16"). Please read the installation manual for detailed information on installing the product. For full installation instructions & specifications visit fisherpaykel.com