### PRELIMINARY SPECIFICATION GUIDE

## MODULAR COOKTOPS SERIES 11



### OVERVIEW

Create the ultimate culinary solution with our Series 11 modular cooktops. Using the different induction, teppan and ventilation modules you can customise the cooking area, at the scale and format best suited to architectural plan and user needs. Fusing precise induction technology with innovative design, these modules are crafted to seamlessly work together for perfect results.

#### FEATURES

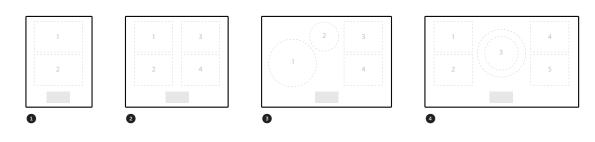
- Tailor the cooking space by pairing primary induction cooktop modules with complementary auxiliary cooktops, downdraft ventilation and teppan modules.
- (2) Control the complete modular suite from the primary cooktop using a large intuitive touchscreen.
- ③ Each module is designed to fit flush or raised with the countertop for complete design freedom.
- ④ Minimal style to fit any kitchen design, with a sleek black glass finish.
- ⑤ SmartHQ<sup>™</sup> app connectivity for additional cooking functions including Sous Vide and Poaching.\*
- (6) Easy-to-clean single surface finish with a built-in cleaning mode.\*
- ⑦ Wireless Temperature Sensor precisely monitors cooking in real time, for complete control.\*

\* Selected models only.

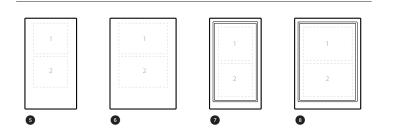
### PRELIMINARY SPECIFICATION GUIDE

## MODULAR PRODUCTS SERIES 11

### PRIMARY MODULAR COOKTOPS



#### AUXILIARY MODULAR COOKTOPS



### AUXILIARY MODULAR VENTILATION



### **PRODUCT OVERVIEW**

PRIMARY MODULAR COOKTOPS - With touchscreen

#### CI152DTTB1

Primary Modular Induction Cooktop, 15", 2 Zones with SmartZone

#### CI244DTTB1

Primary Modular Induction Cooktop, 24", 4 Zones with SmartZone

#### G CI304DTTB1

Primary Modular Induction Cooktop, 30", 4 Zones with SmartZone

#### CI365DTTB1

Primary Modular Induction Cooktop, 36", 5 Zones with SmartZone

AUXILIARY MODULAR COOKTOPS - No screen, must be paired with Primary Cooktop with touchscreen

#### G CI122DB1

Auxiliary Modular Induction Cooktop, 12", 2 Zones with SmartZone

#### CI152DB1

Auxiliary Modular Induction Cooktop, 15", 2 Zones with SmartZone

### CIT122DX1

Auxiliary Modular Teppanyaki Cooktop, 12", 2 Zones

### CIT152DX1

Auxiliary Modular Teppanyaki Cooktop, 15", 2 Zones

AUXILIARY MODULAR VENTILATION - No screen, must be paired with Primary Cooktop with touchscreen

### CD5DB1

Auxiliary Modular Ventilation, 5", Duct Out

### ACCESSORIES

 TBC
 KRCD5D

 Multiple Product Installation Kit
 Recirculation Kit - coming soon

 WTSC1
 Multiple Product Installation Kit - coming soon

Wireless Temperature Sensor (Primary Cooktops supplied with 1x, also available to purchase separately).

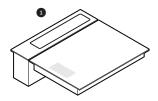
### PRELIMINARY SPECIFICATION GUIDE

# MODULAR CONFIGURATIONS WITH VENTILATION SERIES 11

### COMMON CONFIGURATIONS WITH MODULAR VENTILATION

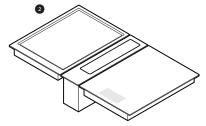
#### **1** SINGLE, WITH MODULAR VENTILATION

CI152DTTB1	
Primary Modular Induction Cooktop, 15", 2 Zones with SmartZone	
CD5DB1	
Auxiliary Modular Ventilation, 5"	
твс	



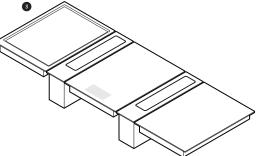
### **2** IN A ROW, WITH MODULAR VENTILATION

PRIMARY	<b>CI152DTTB1</b> Primary Modular Induction Cooktop, 15", 2 Zones with SmartZone
AUXILIARY	<b>CI152DB1</b> Auxiliary Modular Induction Cooktop, 15″, 2 Zones with SmartZone
	CIT152DX1
	Auxiliary Modular Teppanyaki Cooktop, 15", 2 Zones
VENTILATION	CD5DB1
	Auxiliary Modular Ventilation, 5"
ACCESSORY	твс
	Multiple Product Installation Kit



### **3** IN A ROW, WITH MODULAR VENTILATION

PRIMARY	CI152DTTB1	
	Primary Modular Induction Cooktop, 15", 2 Zones with SmartZone	
	CI244DTTB1	
	Primary Modular Induction Cooktop, 24", 4 Zones with SmartZone	
AUXILIARY	CI122DB1	
	Auxiliary Modular Induction Cooktop, 12", 2 Zones with SmartZone	
	CI152DB1	
	Auxiliary Modular Induction Cooktop, 15", 2 Zones with SmartZone	
	CIT122DX1	
	Auxiliary Modular Teppanyaki Cooktop, 12″, 2 Zones	
	CIT152DX1	
	Auxiliary Modular Teppanyaki Cooktop, 15″, 2 Zones	
VENTILATION	CD5DB1	
	Auxiliary Modular Ventilation, 5"	
ACCESSORY	ТВС	
	Multiple Product Installation Kit	



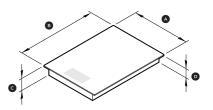
### PRELIMINARY SPECIFICATION GUIDE

## PRIMARY MODULAR INDUCTION COOKTOP, 15" SERIES 11

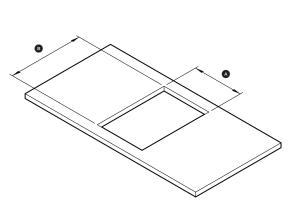
	SPECIFICATION
Model No.	CI152DTTB1 Primary Modular Induction Cooktop, 15", 2 Zones with SmartZone
Dimensions	H 2 5/16" W 15 3/16" D 20 7/8"
Electrical	
Supply	208/240V, 60Hz
Service	14/16A

PRODUCT DIMENSIONS

COUNTERTOP CUTOUT DIMENSIONS







ISO VIEW

	in	mm
Overall width	15 3/16	385
B Overall depth	20 7/8	530
© Overall height *	2 5/16	59
D Height of chassis	2 2/8	53

	in	mm
Cutout width	13 11/16	347
Cutout depth	20 1/16	510

IMPORTANT NOTE: Products can be flush mounted, this requires a recess in countertop.

\* Includes glass

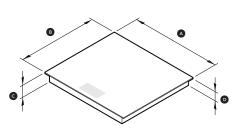
### PRELIMINARY SPECIFICATION GUIDE

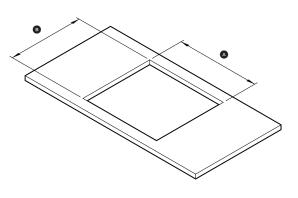
## **PRIMARY MODULAR INDUCTION COOKTOP, 24" SERIES 11**

	SPECIFICATION
Model No.	CI244DTTB1 Primary Modular Induction Cooktop, 24", 4 Zones with SmartZone
Dimensions	H 3 1/2" W 23 5/8" D 20 7/8"
Electrical	
Supply	208/240V, 60Hz
Service	26/30A

PRODUCT DIMENSIONS

COUNTERTOP CUTOUT DIMENSIONS





ISO VIEW

	in	mm
Cutout width **	22 1/8	562
B Cutout depth	20 1/16	510

ISO VIEW

IMPORTANT NOTE: Products can be flush mounted, this requires a recess in countertop.

\* Includes glass

A Overall width 23 5/8 600 Overall depth 20 7/8 530 © Overall height \* 3 1/2 88

82

3 1/4

D Height of chassis

in mm

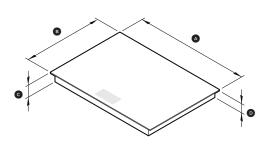
### PRELIMINARY SPECIFICATION GUIDE

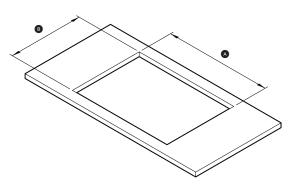
## PRIMARY MODULAR INDUCTION COOKTOP, 30" SERIES 11

	SPECIFICATION	
Model No.	CI304DTTB1 Primary Modular Induction Cooktop, 30", 4 Zones with SmartZone	
Dimensions	H 3 1/2" W 29 15/16" D 20 7/8"	
Electrical		
Supply	208/240V, 60Hz	
Service	26/30A	

PRODUCT DIMENSIONS

COUNTERTOP CUTOUT DIMENSIONS





ISO VIEW

ISO VIEW

	in	mm
Overall width	29 15/16	760
Overall depth	20 7/8	530
© Overall height *	3 1/2	88
D Height of chassis	3 1/4	82

	in	mm
Cutout width	28 7/16	722
B Cutout depth	20 1/16	510

IMPORTANT NOTE: Products can be flush mounted, this requires a recess in countertop.

\* Includes glass

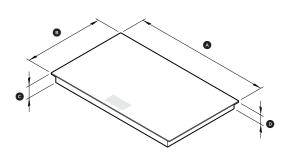
### PRELIMINARY SPECIFICATION GUIDE

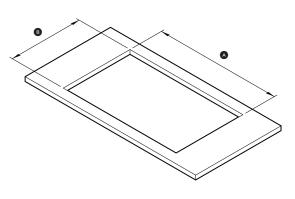
## PRIMARY MODULAR INDUCTION COOKTOP, 36" SERIES 11

	SPECIFICATION
Model No.	CI365DTTB1 Primary Modular Induction Cooktop, 36", 5 Zones with SmartZone
Dimensions	H 3 1/2" W 35 7/16" D 20 7/8"
Electrical	
Supply	208/240V, 60Hz
Service	39/45A

PRODUCT DIMENSIONS

COUNTERTOP CUTOUT DIMENSIONS





ISO VIEW

ISO VIEW

	in	mm
(A) Overall width	35 7/16	900
Overall depth	20 7/8	530
© Overall height *	3 1/2	88
D Height of chassis	3 1/4	82

	in	mm
Cutout width	33 15/16	862
Cutout depth	20 1/16	510

IMPORTANT NOTE: Products can be flush mounted, this requires a recess in countertop.

\* Includes glass

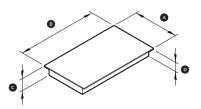
### PRELIMINARY SPECIFICATION GUIDE

## AUXILIARY MODULAR INDUCTION COOKTOP, 12" SERIES 11

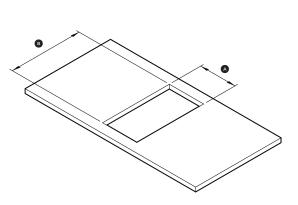
	SPECIFICATION	
Model No.	CI122DB1 Auxiliary Modular Induction Cooktop, 12", 2 Zones with SmartZone	
Dimensions	H 2 5/16" W 11 13/16" D 20 7/8"	
Electrical		
Supply	208/240V, 60Hz	
Service	14/16A	

PRODUCT DIMENSIONS

COUNTERTOP CUTOUT DIMENSIONS



ISO VIEW



ISO VIEW

	in	mm
(A) Overall width	11 13/16	300
B Overall depth	20 7/8	530
© Overall height *	2 5/16	59
D Height of chassis	2 2/8	53

\* Includes glass

	in	mm
Cutout width **	10 5/16	262
B Cutout depth	20 1/16	510

\*\* Cooktop must be installed with a Primary Modular Cooktop

IMPORTANT NOTE: Products can be flush mounted, this requires a recess in countertop.

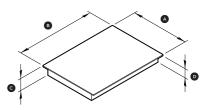
### PRELIMINARY SPECIFICATION GUIDE

## AUXILIARY MODULAR INDUCTION COOKTOP, 15" SERIES 11

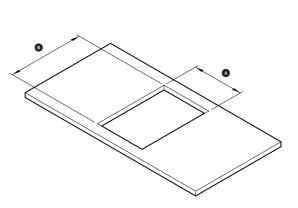
	SPECIFICATION	
Model No.	CI152DB1 Auxiliary Modular Induction Cooktop, 15", 2 Zones with SmartZone	
Dimensions	H 2 5/16" W 15 3/16" D 20 7/8"	
Electrical		
Supply	208/240V, 60Hz	
Service	14/16A	

PRODUCT DIMENSIONS

COUNTERTOP CUTOUT DIMENSIONS







ISO VIEW

	in	mm
Overall width	15 3/16	385
B Overall depth	20 7/8	530
© Overall height *	2 5/16	59
D Height of chassis	2 2/8	53

 in
 mm

 (a)
 Cutout width \*\*
 13
 11/16
 347

 (b)
 Cutout depth
 20
 1/16
 510

\*\* Cooktop must be installed with a Primary Modular Cooktop

 $\ensuremath{\mathsf{IMPORTANT}}$  NOTE: Products can be flush mounted, this requires a recess in countertop.

\* Includes glass

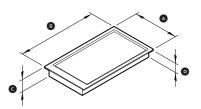
### PRELIMINARY SPECIFICATION GUIDE

## AUXILIARY MODULAR TEPPANYAKI COOKTOP, 12" SERIES 11

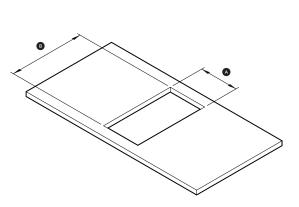
	SPECIFICATION
Model No.	CIT122DX1 Auxiliary Modular Teppanyaki Cooktop, 12″, 2 Zones
Dimensions	H 3 7/16" W 11 13/16" D 20 7/8"
Electrical	
Supply	208/240V, 60Hz
Service	14/16A

PRODUCT DIMENSIONS

COUNTERTOP CUTOUT DIMENSIONS







ISO VIEW

	in	mm
(A) Overall width	11 13/16	300
B Overall depth	20 7/8	530
© Overall height	3 7/16	87
D Height of chassis	3 3/16	81

	in	mm
Cutout width **	10 5/16	262
Cutout depth	20 1/16	510

\*\* Cooktop must be installed with a Primary Modular Cooktop

 $\ensuremath{\mathsf{IMPORTANT}}$  NOTE: Products can be flush mounted, this requires a recess in countertop.

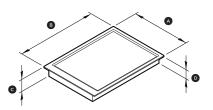
### PRELIMINARY SPECIFICATION GUIDE

## AUXILIARY MODULAR TEPPANYAKI COOKTOP, 15" SERIES 11

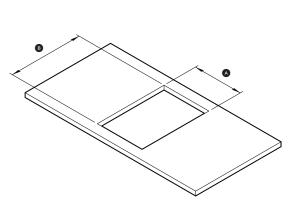
	SPECIFICATION
Model No.	CIT152DX1 Auxiliary Modular Teppanyaki Cooktop, 15", 2 Zones
Dimensions	H 3 7/16" W 15 3/16" D 20 7/8"
Electrical	
Supply	208/240V, 60Hz
Service	14/16A

PRODUCT DIMENSIONS

COUNTERTOP CUTOUT DIMENSIONS







ISO VIEW

	in	mm
Overall width	15 3/16	385
B Overall depth	20 7/8	530
© Overall height	3 7/16	87
Height of chassis	3 3/16	81

	in	mm
Cutout width **	13 11/16	347
B Cutout depth	20 1/16	510

\*\* Cooktop must be installed with a Primary Modular Cooktop

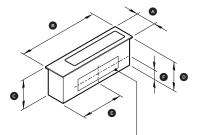
 $\ensuremath{\mathsf{IMPORTANT}}$  NOTE: Products can be flush mounted, this requires a recess in countertop.

### PRELIMINARY SPECIFICATION GUIDE

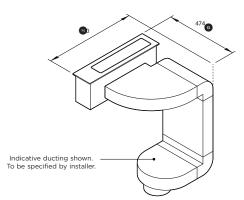
### AUXILIARY MODULAR VENTILATION, 5" SERIES 11

SPECIFICATION
CD5DB1 Auxiliary Modular Ventilation, 5", Duct Out
H 7 1/8" W 5 1/8" D 20 7/8"
120V, 60Hz
2.4A

#### PRODUCT DIMENSIONS



Outlet can exit to the right or left.



ISO	VIEW	

	in	mm
(A) Overall width	5 1/8	130
Overall depth	20 7/8	530
© Overall height *	7 5/16	186
Height of chassis	7 1/8	180
© Depth to centre of outlet from front of glass	11	279
(F) Height to centre of outlet	2 7/16	61

INDICATIVE SPACE REQUIRED	in	mm
© Indicative width of downdraft and ducting	18 3/4	475
(*) Indicative depth of downdraft and ducting	23 5/8	600

\* includes glass

IMPORTANT NOTE: Products can be flush mounted, this requires a recess in countertop.

#### COUNTERTOP CUTOUT DIMENSIONS

The Auxiliary Modular Ventilation unit is to be installed alongside cooktop/s.

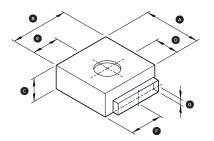
#### DUCTING CONSIDERATIONS

Sheet metal ducting parts to be specified by installer. Ventilation outlets accomodate 12"  $\times$  3" ducting profiles.

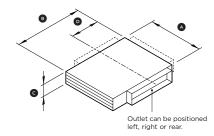
### PRELIMINARY SPECIFICATION GUIDE

### MODULAR VENTILATION COMPONENTS SERIES 11

#### **BLOWER BOX - SUPPLIED**



### **RECIRCULATION KIT - OPTIONAL**



BLOWER BOX	in	mm
(A) Width of blower box	14 3/4	374
Depth of blower box	14 15/16	379
© Height of blower box	6 1/8	155
Width to centre of inlet	6 1/4	158
(E) Depth to centre of inlet	6 7/8	174
(F) Depth to centre of outlet	8 7/16	214
Height to centre of outlet	1 5/8	41

RECIRCULATION BOX - KRCD5D	in	mm
(A) Width of recirculation box	TBC	TBC
B Depth of recirculation box	TBC	ТВС
© Height of recirculation box	3 1/8	79
Depth to centre of outlet	TBC	ТВС