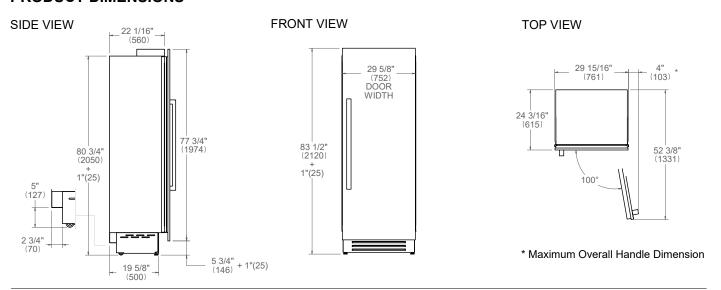
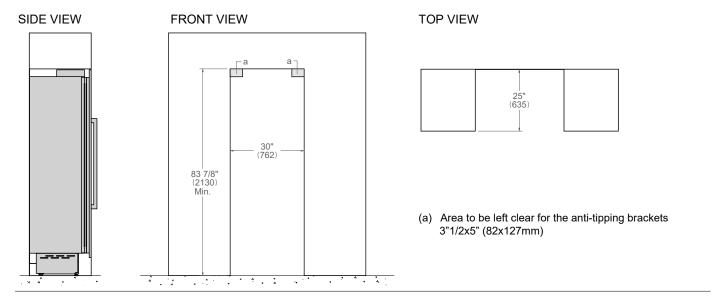
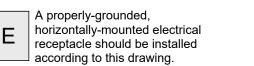
PRODUCT DIMENSIONS



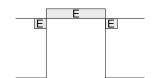
CUTOUT DIMENSIONS



ELECTRICAL CONNECTION



Connection(s) placement within the opening may require additional cabinet depth.



TOP VIEW

If the appliance(s) is not connected through the side profile trims to secured cabinetry anti-tip brackets must be installed.

INSTALLATION REQUIREMENTS



A separate circuit breaker servicing only this appliance is recommended. For installation of multiple products in combination, refer to the Built-in Food Preservation Design Guide. Dimensions in parentheses are millimeters unless otherwise specified.